

M8 male 0° / M12 female 0° A-cod.

PVC 4x0.25 bk UL/CSA 0.45m

Male straight – female straight M8 – M12, 4-pole M12, A-coded

Art-No. 7005 - M12/M8 Lite - (plastic hexagonal screw) on request

Further cable lengths on request.

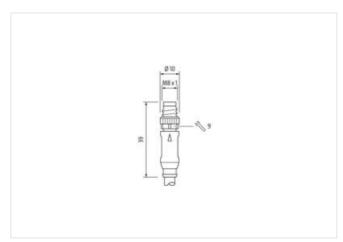
Plastic housings with good resistance against chemicals and oils.

The resistance to aggressive media should be individually tested for your application. Further details on request.

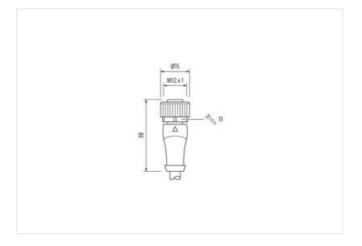
Link to Product

Illustration

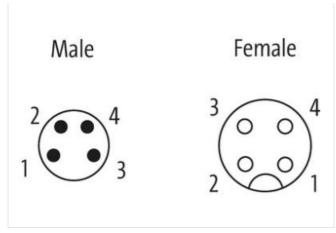












Product may differ from Image











Side 1 Tightening torque 0,4 Nm Mounting method inserted, screwed Coating contact gold plated Family construction form M8 Thread M8 x 1 suitable for corrugated tube (internal Ø) 6,5 mm Codding A Material contact Copper alloy No. of poles 4 Width across flats SW9 Side 2 **** Tightening torque 0,6 Nm Mounting method inserted, screwed Coating contact gold plated Family construction form M12 Thread M12 x 1 Suitable for corrugated tube (internal Ø) 10 mm Coding A Material contact Copper alloy No. of poles 4 Width across flats SW13 Commercial data 27279218 ECLASS-6.0 27279218 ECLASS-6.1 27279218 ECLASS-9.0 27060311 ECLASS-10.1 27060311 ECLASS-	Cable length	0,45 m
Mounting method inserted, screwed Coating contact gold plated Family construction form M8 Thread M8 x 1 suitable for corrugated tube (internal Ø) 6.5 mm Coding A Material contact Copper alloy No. of poles 4 Width across flats SW9 Side 2 Tightening torque 0.6 Nm Mounting method inserted, screwed Coating contact gold plated Family construction form M12 Thread M12 x 1 suitable for corrugated tube (internal Ø) 10 mm Coding A Material contact Copper alloy No. of poles 4 Width across flas SW13 Commercial data ECLASS-6.0 ECLASS-7.0 27279218 ECLASS-8.0 27279218 ECLASS-9.0 27660311 ECLASS-10.1 27060311 ECLASS-11.1 27060311	Side 1	
Coating contact gold plated Family construction form M8 Thread M8 x 1 suitable for corrugated tube (internal Ø) 6,5 mm Coding A Material contact Copper alloy No. of poles 4 Wirdth across flats SW9 Side 2 ************************************	Tightening torque	0,4 Nm
Family construction form M8 Thread M8 x 1 suitable for corrugated tube (internal Ø) 6,5 mm Coding A Material contact Copper alloy No. of poles 4 Width across flats SW9 Side 2 Tightening forque 0,6 Nm Mounting method inserted, screwed Coating contact gold plated Family construction form M12 Thread M12 x 1 suitable for corrugated tube (internal Ø) 10 mm Coding A Material contact Copper alloy No. of poles 4 Width across flats SW13 Commercial data ECLASS-6.0 27279218 ECLASS-7.0 27279218 ECLASS-7.0 27279218 ECLASS-9.0 2760311 ECLASS-11.1 27060311 ECLASS-11.1 27060311	Mounting method	inserted, screwed
Thread	Coating contact	gold plated
suitable for corrugated tube (internal Ø) 6,5 mm Coding A Material contact Copper alloy No. of poles 4 Width across flats SW9 Side 2 Tightening torque Mounting method inserted, screwed Coating contact gold plated Family construction form M12 Thread M12 x 1 suitable for corrugated tube (internal Ø) 10 mm Coding A Material contact Copper alloy No. of poles 4 Width across flats SW13 Commercial data ECLASS-6.0 ECLASS-6.1 27279218 ECLASS-7.0 27279218 ECLASS-8.0 27279218 ECLASS-9.0 27060311 ECLASS-10.1 27060311 ECLASS-11.1 27060311	Family construction form	M8
Coding A Material contact Copper alloy No. of poles 4 Width across flats SW9 Side 2 Tightening torque 0.6 Nm Mounting method inserted, screwed Coating contact gold plated Family construction form M12 Thread M12 x 1 suitable for corrugated tube (internal Ø) 10 mm Coding A Material contact Copper alloy No. of poles 4 Width across flats SW13 Commercial data ECLASS-6.0 27279218 ECLASS-6.1 27279218 ECLASS-7.0 27279218 ECLASS-8.0 27279218 ECLASS-9.0 27060311 ECLASS-10.1 27060311 ECLASS-11.1 27060311	Thread	M8 x 1
Material contact Copper alloy No. of poles 4 Width across flats SW9 Side 2 Tightening torque 0.6 Nm Mounting method inserted, screwed Coating contact gold plated Family construction form M12 Thread M12 x 1 suitable for corrugated tube (internal Ø) 10 mm Coding A Material contact Copper alloy No. of poles 4 Width across flats SW13 Commercial data ECLASS-6.0 27279218 ECLASS-6.1 27279218 ECLASS-8.0 27279218 ECLASS-9.0 27060311 ECLASS-10.1 27060311 ECLASS-11.1 27060311	suitable for corrugated tube (internal Ø)	6,5 mm
No. of poles	Coding	A
Width across flats SW9 Side 2 Tightening torque 0.6 Nm Mounting method inserted, screwed Coating contact gold plated Family construction form M12 Thread M12 x 1 suitable for corrugated tube (internal Ø) 10 mm Coding A Material contact Copper alloy No. of poles 4 Width across flats SW13 Commercial data ECLASS-6.0 ECLASS-6.1 27279218 ECLASS-7.0 27279218 ECLASS-8.0 27279218 ECLASS-9.0 27060311 ECLASS-11.1 27060311 ECLASS-11.1 27060311	Material contact	Copper alloy
Side 2 Tightening torque 0,6 Nm Mounting method inserted, screwed Coating contact gold plated Family construction form M12 Thread M12 x 1 suitable for corrugated tube (internal Ø) 10 mm Coding A Material contact Copper alloy No. of poles 4 Width across flats SW13 Commercial data ECLASS-6.0 27279218 ECLASS-6.1 27279218 ECLASS-7.0 27279218 ECLASS-8.0 27279218 ECLASS-9.0 27060311 ECLASS-10.1 27060311 ECLASS-11.1 27060311	No. of poles	4
Tightening torque 0,6 Nm Mounting method inserted, screwed Coating contact gold plated Family construction form M12 Thread M12 x 1 suitable for corrugated tube (internal Ø) 10 mm Coding A Material contact Copper alloy No. of poles 4 Width across flats SW13 Commercial data ECLASS-6.0 27279218 ECLASS-7.0 27279218 ECLASS-9.0 27279218 ECLASS-9.0 27060311 ECLASS-10.1 27060311 ECLASS-11.1 27060311	Width across flats	SW9
Mounting method inserted, screwed Coating contact gold plated Family construction form M12 Thread M12 x 1 suitable for corrugated tube (internal Ø) 10 mm Coding A Material contact Copper alloy No. of poles 4 Width across flats SW13 Commercial data ECLASS-6.0 27279218 ECLASS-6.1 27279218 ECLASS-7.0 27279218 ECLASS-8.0 27279218 ECLASS-9.0 27060311 ECLASS-10.1 27060311 ECLASS-11.1 27060311	Side 2	
Coating contact gold plated Family construction form M12 Thread M12 x 1 suitable for corrugated tube (internal Ø) 10 mm Coding A Material contact Copper alloy No. of poles 4 Width across flats SW13 Commercial data ECLASS-6.0 27279218 ECLASS-7.0 27279218 ECLASS-7.0 27279218 ECLASS-8.0 27279218 ECLASS-9.0 27060311 ECLASS-10.1 27060311 ECLASS-11.1 27060311	Tightening torque	0,6 Nm
Family construction form M12 Thread M12 x 1 suitable for corrugated tube (internal Ø) 10 mm Coding A Material contact Copper alloy No. of poles 4 Width across flats SW13 Commercial data ECLASS-6.0 27279218 ECLASS-6.1 27279218 ECLASS-7.0 27279218 ECLASS-8.0 27279218 ECLASS-9.0 27060311 ECLASS-10.1 27060311 ECLASS-11.1 27060311	Mounting method	inserted, screwed
Thread M12 x 1 suitable for corrugated tube (internal Ø) 10 mm Coding A Material contact Copper alloy No. of poles 4 Width across flats SW13 Commercial data ECLASS-6.0 27279218 ECLASS-6.1 27279218 ECLASS-7.0 27279218 ECLASS-8.0 27279218 ECLASS-9.0 27060311 ECLASS-10.1 27060311 ECLASS-11.1 27060311	Coating contact	gold plated
suitable for corrugated tube (internal Ø) 10 mm Coding A Material contact Copper alloy No. of poles 4 Width across flats SW13 Commercial data ECLASS-6.0 27279218 ECLASS-6.1 27279218 ECLASS-7.0 27279218 ECLASS-8.0 27279218 ECLASS-9.0 27060311 ECLASS-10.1 27060311 ECLASS-11.1 27060311	Family construction form	M12
Coding A Material contact Copper alloy No. of poles 4 Width across flats SW13 Commercial data ECLASS-6.0 27279218 ECLASS-6.1 27279218 ECLASS-7.0 27279218 ECLASS-8.0 27279218 ECLASS-9.0 27060311 ECLASS-10.1 27060311 ECLASS-11.1 27060311	Thread	M12 x 1
Material contact Copper alloy No. of poles 4 Width across flats SW13 Commercial data ECLASS-6.0 27279218 ECLASS-6.1 27279218 ECLASS-7.0 27279218 ECLASS-8.0 27279218 ECLASS-9.0 27060311 ECLASS-10.1 27060311 ECLASS-11.1 27060311	suitable for corrugated tube (internal Ø)	10 mm
No. of poles 4 Width across flats SW13 Commercial data ECLASS-6.0 27279218 ECLASS-6.1 27279218 ECLASS-7.0 27279218 ECLASS-8.0 27279218 ECLASS-9.0 27060311 ECLASS-10.1 27060311 ECLASS-11.1 27060311	Coding	A
Width across flats SW13 Commercial data ECLASS-6.0 27279218 ECLASS-6.1 27279218 ECLASS-7.0 27279218 ECLASS-8.0 27279218 ECLASS-9.0 27060311 ECLASS-10.1 27060311 ECLASS-11.1 27060311	Material contact	Copper alloy
Commercial data ECLASS-6.0 27279218 ECLASS-6.1 27279218 ECLASS-7.0 27279218 ECLASS-8.0 27279218 ECLASS-9.0 27060311 ECLASS-10.1 27060311 ECLASS-11.1 27060311		
ECLASS-6.0 27279218 ECLASS-6.1 27279218 ECLASS-7.0 27279218 ECLASS-8.0 27279218 ECLASS-9.0 27060311 ECLASS-10.1 27060311 ECLASS-11.1 27060311	Width across flats	SW13
ECLASS-6.1 27279218 ECLASS-7.0 27279218 ECLASS-8.0 27279218 ECLASS-9.0 27060311 ECLASS-10.1 27060311 ECLASS-11.1 27060311	Commercial data	
ECLASS-7.0 27279218 ECLASS-8.0 27279218 ECLASS-9.0 27060311 ECLASS-10.1 27060311 ECLASS-11.1 27060311	ECLASS-6.0	27279218
ECLASS-8.0 27279218 ECLASS-9.0 27060311 ECLASS-10.1 27060311 ECLASS-11.1 27060311	ECLASS-6.1	27279218
ECLASS-9.0 27060311 ECLASS-10.1 27060311 ECLASS-11.1 27060311	ECLASS-7.0	27279218
ECLASS-10.1 27060311 ECLASS-11.1 27060311	ECLASS-8.0	27279218
ECLASS-11.1 27060311	ECLASS-9.0	27060311
	ECLASS-10.1	27060311
ECLASS-12.0 27060311	ECLASS-11.1	27060311
	ECLASS-12.0	27060311

The information in this Product-PDF has been compiled with the utmost care. Liability for the correctness completeness and topicality of the information is restricted to gross negligence. Version: 2024-05-03



stay connected

ETIM-5.0	EC001855
customs tariff number	85444290
GTIN	4048879676304
Packaging unit	1
Electrical data Supply	
	EO V
Operating voltage AC max.	50 V
Operating voltage DC max. Operating voltage AC (UL-listed)	60 V
Operating voltage DC (UL-listed)	30 V
Current operating per contact max.	30 V 4 A
	4 A
Device protection Electrical	
Degree of protection (EN IEC 60529)	IP65, IP67, IP68, IP66K
Additional condition protection degree	inserted, screwed
Pollution Degree	3
Rated surge voltage	1,5 kV
Material group (IEC 60664-1)	
Mechanical data Material data	
Coating locking	Nickeled
Material gasket	FKM
Material housing	PUR
Locking material	Zinc die-casting
Mechanical data Mounting data	
Mounting method	inserted, screwed, Shaking protection
Environmental characteristics Climatic	
Operating temperature min.	-25 °C
Operating temperature max.	85 °C
Additional condition temperature range	depending on cable quality
Important installation notes	
Note on strain relief	Protect the connectors by suitable measures from mechanical loads, e.g. by the usage of cable ties.
Note on bending radius	Attention: Observe the permissible bending radii when laying cables, as the IP protection class can be endangered by excessive bending forces.
Conformity	
Product standard	DIN EN 61076-2-101 (M12), DIN EN 61076-2-114 (M8)
Installation Cable	
Cable identification	611
Cable Type	V
	1
Jacket Color	·
Jacket Color Type of Certificate	black
Jacket Color Type of Certificate Amount stranding	·
Type of Certificate	black cURus
Type of Certificate Amount stranding	black cURus 1
Type of Certificate Amount stranding Stranding wire arrangement	black cURus 1 4 wires twisted brown, black, blue, white
Type of Certificate Amount stranding Stranding wire arrangement Cable weigth	black cURus 1 4 wires twisted
Type of Certificate Amount stranding Stranding wire arrangement	black cURus 1 4 wires twisted brown, black, blue, white 34,76 g/m
Type of Certificate Amount stranding Stranding wire arrangement Cable weigth Material jacket	black cURus 1 4 wires twisted brown, black, blue, white 34,76 g/m PVC
Type of Certificate Amount stranding Stranding wire arrangement Cable weigth Material jacket Shore hardness jacket	black cURus 1 4 wires twisted brown, black, blue, white 34,76 g/m PVC 85 ± 5 Shore A
Type of Certificate Amount stranding Stranding wire arrangement Cable weigth Material jacket Shore hardness jacket Freedom from ingredients (jacket) Outer-diameter (jacket)	black cURus 1 4 wires twisted brown, black, blue, white 34,76 g/m PVC 85 ± 5 Shore A lead-free, cadmium-free, CFC-free, silicone-free
Type of Certificate Amount stranding Stranding wire arrangement Cable weigth Material jacket Shore hardness jacket Freedom from ingredients (jacket)	black cURus 1 4 wires twisted brown, black, blue, white 34,76 g/m PVC 85 ± 5 Shore A lead-free, cadmium-free, CFC-free, silicone-free 4,8 mm
Type of Certificate Amount stranding Stranding wire arrangement Cable weigth Material jacket Shore hardness jacket Freedom from ingredients (jacket) Outer-diameter (jacket) Tolerance outer diameter (sheath)	black cURus 1 4 wires twisted brown, black, blue, white 34,76 g/m PVC 85 ± 5 Shore A lead-free, cadmium-free, CFC-free, silicone-free 4,8 mm ± 5 %
Type of Certificate Amount stranding Stranding wire arrangement Cable weigth Material jacket Shore hardness jacket Freedom from ingredients (jacket) Outer-diameter (jacket) Tolerance outer diameter (sheath) Material wire insulation	black cURus 1 4 wires twisted brown, black, blue, white 34,76 g/m PVC 85 ± 5 Shore A lead-free, cadmium-free, CFC-free, silicone-free 4,8 mm ± 5 % PVC



stay connected

Shore hardness wire insulation	45 ± 5 Shore D
Material properties wire insulation	good machinability
Ingredient freeness wire insulation	lead-free, cadmium-free, CFC-free, silicone-free
Amount strands (wire)	14
Diameter of single wires	0,15 mm
Conductor crosssection (wire)	0,25 mm ²
Material conductor wire	Stranded copper wire, bare
Conductor type (wire)	Strand class 5
Nominal voltage AC max.	300 V
Current load capacity (standard)	to DIN VDE 0298-4
Current load capacity min. wire	3,6 A
Electrical resistance line constant wire	79 Ω/km @ 20 °C
AC withstand voltage (wire - wire)	2 kV @ 60 s
Power frequency withstand voltage (wire - jacket)	2 kV @ 60 s
Min. operating temperature (static)	-30 °C
Max. operating temperature (fixed)	80 °C
Operating temperature min. (dynamic)	-5 °C
Operating temperature max. (dynamic)	80 °C
UV resistance	DIN EN ISO 4892-2 A
Flame resistance	IEC 60332-2-2 UL 1581 § 1090 UL 1581 § 1100 FT2
chemical resistance	Good, application-related testing
Gasoline resistance	Good, application-related testing
Oil resistance	DIN EN 60811-404 Good, application-related testing
Bending radius (fixed)	5 x Outer diameter
Bending radius (dynamic)	10 x Outer diameter