

M12 male 0° / M12 female 90°

PUR 4x0.34 bk UL/CSA+robot+drag chain 10m

Customized printing and packaging Male straight – female 90° M12 – M12, 4-pole with cable sleeves Zinc die casting, save-cover coated

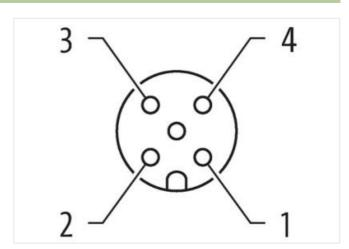
Plastic housings with good resistance against chemicals and oils.

The resistance to aggressive media should be individually tested for your application. Further details on request. Further cable lengths on request.

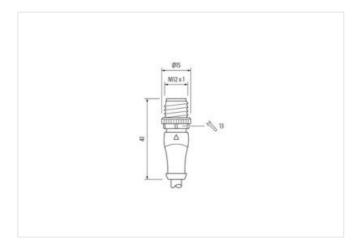
Link to Product

Illustration



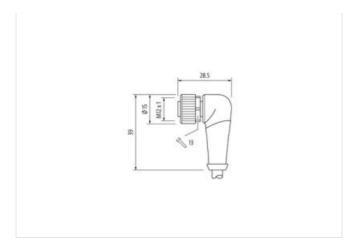


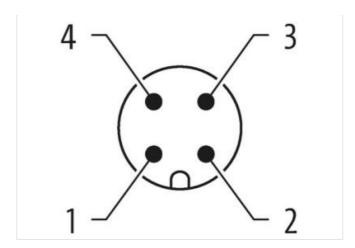






stay connected





Product may differ from Image











Cable length	10 m
Side 1	
Mounting method	inserted, screwed
Coating contact	gold plated
Family construction form	M12
Material contact	Copper alloy
No. of poles	4
Side 2	
Mounting method	inserted, screwed
Coating contact	gold plated
Family construction form	M12
Material contact	Copper alloy
No. of poles	4
Commercial data	
ECLASS-6.0	27279218
ECLASS-7.0	27279218
ECLASS-8.0	27279218
ECLASS-9.0	27060311
ECLASS-10.1	27060311
ECLASS-11.1	27060311
ECLASS-12.0	27060311
ETIM-5.0	EC001855
customs tariff number	85444290
GTIN	4048879834049
Packaging unit	10
Electrical data Supply	
Operating voltage AC max.	250 V
Operating voltage DC max.	250 V
Device protection Electrical	
Pollution Degree	3
Rated surge voltage	2,5 kV
Material group (IEC 60664-1)	I



stay connected

perating temperature min.	-25 °C
perating temperature max.	85 °C
dditional condition temperature range	depending on cable quality
mportant installation notes	
•	Details the constant of the Salar constant o
ote on strain relief	Protect the connectors by suitable measures from mechanical loads, e.g. by the usage of cable ties.
ote on bending radius	Attention: Observe the permissible bending radii when laying cables, as the IP protection class can be endangered by excessive bending forces.
nstallation Cable	
ire arrangement	brown, black, blue, white
able identification	654
able Type	5
acket Color	black
ype of Certificate	cURus
mount stranding	1
tranding	4 wires twisted
ire arrangement	brown, black, blue, white
able weigth	36,3 g/m
aterial jacket	PUR
hore hardness jacket	58 ± 3 Shore D
reedom from ingredients (jacket)	lead-free, cadmium-free, CFC-free, halogen-free, silicone-free
uter-diameter (jacket)	4,7 mm
olerance outer diameter (sheath)	±5%
aterial wire insulation	PP
mount wires	4
uter diameter insulation	1,25 mm
uter diameter tolerance core insulation	± 5 %
nore hardness wire insulation	74 ± 3 Shore D
gredient freeness wire insulation	lead-free, cadmium-free, CFC-free, halogen-free, silicone-free
mount strands (wire)	42
iameter of single wires	0,1 mm
onductor crosssection (wire)	0,34 mm²
aterial conductor wire	Stranded copper wire, bare
onductor type (wire)	strand class 6
ominal voltage AC max.	300 V
urrent load capacity (standard)	to DIN VDE 0298-4
urrent load capacity min. wire	4,8 A
lectrical resistance line constant wire	60 Ω/km @ 20 °C
C withstand voltage (wire - wire)	2,5 kV @ 60 s
ower frequency withstand voltage (wire -	2,5 kV @ 60 s
in. operating temperature (static)	-40 °C
ax. operating temperature (fixed)	80 °C / 90 °C @ 10000 h Operation
perating temperature min. (dynamic)	-25 °C
perating temperature max. (dynamic)	80 °C / 90 °C @ 10000 h Operation
V resistance	DIN EN ISO 4892-2 A
ame resistance	UL 1581 § 1100 FT2 IEC 60332-2-2 UL 1581 § 1090
nemical resistance	Good, application-related testing
asoline resistance	Good, application-related testing
il resistance	Good, application-related testing DIN EN 60811-404
ending radius (fixed)	5 x Outer diameter
ending radius (dynamic)	10 x Outer diameter
o. of bending cycles (C-track)	10 Mio. @ 25 °C
raversing distance (C-track)	5 m @ 25 °C horizontal



Travel speed (C-track)	3,3 m/s @ 25 °C	
No. of torsion cycles	1 Mio.	
Torsion stress	± 360 °/m	
Torsion speed	35 cycles/min	