

M12 male 0° / M12 female 90° A-cod. AIDA

PUR 5x0.34 ye UL/CSA+drag ch. 0.3m

AIDA conform Male straight – female 90° M12 – M12, 5-pole

Art-No. 7005 - M12 Lite - (plastic hexagonal screw) on request

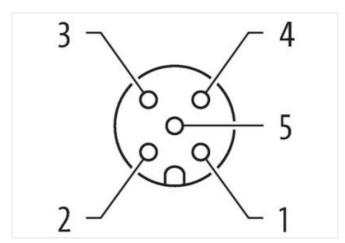
Plastic housings with good resistance against chemicals and oils.

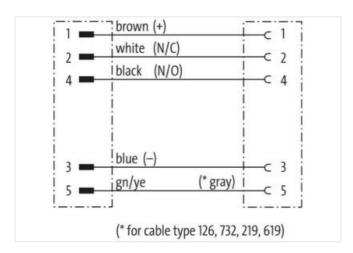
The resistance to aggressive media should be individually tested for your application. Further details on request. Further cable lengths on request.

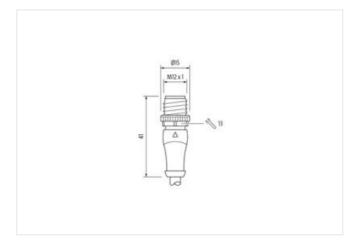
Link to Product

Illustration



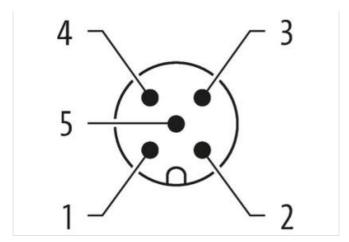


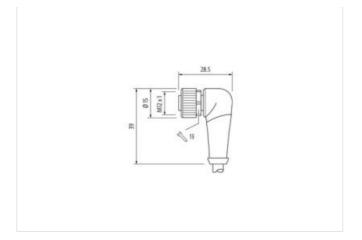






stay connected





Product may differ from Image





Cable length	0,3 m
Side 1	
Tightening torque	0,6 Nm
Family construction form	M12
Thread	M12 x 1
suitable for corrugated tube (internal Ø)	10 mm
Cable outlet	straight
Coding	A
No. of poles	5
Width across flats	SW13
Degree of protection (EN IEC 60529)	IP65, IP66K, IP67
Side 2	
Tightening torque	0,6 Nm
Family construction form	M12
Thread	M12 x 1
suitable for corrugated tube (internal Ø)	10 mm
Cable outlet	angled
Coding	A
No. of poles	5
Width across flats	SW13
Degree of protection (EN IEC 60529)	IP65, IP66K, IP67
Commercial data	
ECLASS-6.0	27279218
ECLASS-6.1	27279218
ECLASS-7.0	27279218
ECLASS-8.0	27279218
ECLASS-9.0	27060311
ECLASS-10.1	27060311
ECLASS-11.1	27060311
ECLASS-12.0	27060311
ETIM-5.0	EC001855
customs tariff number	85444290
GTIN	4048879674256

The information in this Product-PDF has been compiled with the utmost care. Liability for the correctness completeness and topicality of the information is restricted to gross negligence. Version: 2024-05-19



stay connected

Operating temperature max. 85 °C Additional condition temperature range depending on cable quality Important installation notes Note on strain relief Protect the connectors by suitable measures from mechanical loads, e.g. by the usage of cable ties. Note on bending radius Attention: Observe the permissible bending radii when laying cables, as the IP protection class can be endangered by excessive bending forces. Conformity Product standard Installation Cable Cable identification 126 Cable identification 28 Cable Olor yellow Type of Certificate cURus Amount stranding 1 Stranding 5 wires around Core filler twisted Filler yes wire arrangement brown, black, blue, white, gray Cable weight 41.8 g/m Material jacket PUR Shore Andress jacket 90.5 Shore A Freedom from ingredients (jacket) 4.8 mm Tolerance outer diameter (sheath) ±5 % Material wire insulation PP Amount wires 5 <t< th=""><th>Packaging unit</th><th>1</th></t<>	Packaging unit	1
Operating voltage DC max 125 V Operating voltage AC (UL-listed) 30 V Operating voltage AC (UL-listed) 30 V Operating voltage per contact max. 4 A Powice protection [Electrical] V Pollution Degree 3 Rated surge voltage 1,5 kV Machanical data Material data V Coating Locking Nickeled Material Process (Locking) PUR Locking naterial Zinc disc-casting Mechanical data Mounting data Inserted, screwed, Shaking protection Environmental characteristics Climatic Operating temperature mix. Operating temperature mix. 25 °C Operating temperature mix. 85 °C Additional condition temperature may. 86 °G Note on strain role! Protect the connectors by suitable measures from mechanical loads, u.g. by the usage of cable ities. Note on bending radius Altention: Observe the permissible bending radii when laying cabbos, as the IP protection dass can be ordanying the voltage of the connectors by suitable measures from mechanical loads, u.g. by the usage of cable ities. Abertalization Cable Institution Cable Cabbic institu	Electrical data Supply	
Operating voltage DC max 125 V Operating voltage AC (UL-listed) 30 V Operating voltage AC (UL-listed) 30 V Operating voltage per contact max. 4 A Powice protection [Electrical] V Pollution Degree 3 Rated surge voltage 1,5 kV Machanical data Material data V Coating Locking Nickeled Material Process (Locking) PUR Locking naterial Zinc disc-casting Mechanical data Mounting data Inserted, screwed, Shaking protection Environmental characteristics Climatic Operating temperature mix. Operating temperature mix. 25 °C Operating temperature mix. 85 °C Additional condition temperature may. 86 °G Note on strain role! Protect the connectors by suitable measures from mechanical loads, u.g. by the usage of cable ities. Note on bending radius Altention: Observe the permissible bending radii when laying cabbos, as the IP protection dass can be ordanying the voltage of the connectors by suitable measures from mechanical loads, u.g. by the usage of cable ities. Abertalization Cable Institution Cable Cabbic institu	Operating voltage AC max.	125 V
Operating voltage AC (UL Island) 30 Y Operating voltage DC (UL Island) 30 Y Operating voltage DC (UL Island) 30 Y Polyton Depree 3 Rated surge voltage 1,5 kV Material group (EC 60684-1) 1 Mechanical data Material data Inchesion Material power Material data Mounting data Mochanical data Mounting data Zinc de-casting Mounting method Inserted, screwed, Shaking protection Environmental characteristics Climatic Command Material power Material		
Operating overating per contact max. 4 A Pollution Degree 3 Railed surp voltage be Collectived 1,5 kV Mackerial group in [E6 66664+1) 1 Mackerial group in [E6 66664+1) 2 Mackerial group in [E6 66664+1) 2 Mackerial group in [E6 66664+1) 3 Mackerial group in [E6 66664+1) 4 Mackerial group in [E6 66664+1) 4 Mackerial group in [E6 66664+1) 4 Mackerial group in [E6 66664+1] 5 Mackerial data Mounting data Mackerial foot in [E6 66664+1] 5 Mackerial data Mounting data data M		
Current operating per contact max. A A Davice projection Electrical Pollulant Degree 3 Rated surge voltage 1,5 kV Material group (IEC 60864-1)		
Poliution Degree 3 Rated surgery ortlage 1.5 kV Meternal group (EC 80864-1) 1 Mechanical data Material data Mechanical data Material data Meternal proup (EC 80864-1) 1 Mechanical data Material data Meternal housing PUB Locking material housing PUB Mechanical data Mounting data Mounting method baraceristics Climatic Mounting method baraceristics Climatic Mechanical data Mounting data da		
Pollution Degree 3 Rated surge voltage 1,5 kV Material group (IEC 60664-1) I Mechanical data Material data Coaling looking Nickeled Coaling looking PUR Locking material Zinc die casting Mechanical data Mounting data Inserted, screwed, Shaking protection Mechanical characteristics Climatic Functions and protection Environmental characteristics Climatic Function and protection of the pr		
Rated surge voltage 1,5 kV Material group (EC 60664-1) I Coating locking Material data Coating locking Nickeled Material tousing PUR Locking markerial Zimo de-casting Mochanical data Mounting data Mounting method Insert data Mounting data Mounting inserted variety Comparity	•	3
Mechanical data Material data Mounting data Mechanical depending on cable quality Mechanical depending memperature max. 85 °C Additional condition lemperature may. Mephadia Membra data Membr		
Mechanical data Material data Nickeled Coating Locking Nickeled Material housing 2m die-casting Mechanical data Mounting data inserted, screwed, Shaking protection Environmental characteristics Climate Environmental characteristics Climate Operating temperature min. -25 °C Operating temperature max. 85 °C Additional condition temperature range depending on cable quality Important installation notes Important relief Protect the connectors by suitable measures from mechanical loads, e.g., by the usage of cable tes. Note on strain relief Protect the connectors by suitable measures from mechanical loads, e.g., by the usage of cable tes. Note on bending radius Attention: Observe the permissible bending radii when laying cables, as the IP protection class can be endangered by excessive bending forces. Conformity Protect standard IP NE 81076-2-101 (M12) Installation Cable Issailation Cable Cable Type 3 Jacket Color yellow Type of Certificate URUs Amount stranding 1 Stranding 5 wires around Core filler twisted Fille		
Coating locking Nickeled Material housing PUR Locking material Zinc die-casting Mechanical data Mounting data Mounting method inserted, screwed, Shaking protection Environmental characteristics Climatic Environmental characteristics Climatic Coperating temperature min. 25 °C Operating temperature mina. 35 °C Additional condition temperature range depending on cable quality Important installation notes Note on strain relief Protect the connectors by suitable measures from mechanical loads, e.g., by the usage of cable tess. Attention: Observe the permissible bending radii when laying cables, as the IP protection class can be endangered by excessive bending forces. Conformity Product standard Din Environmental		•
Material housing Zero discussing Zero discussion Zero discussi		
Locking material Zinc die-casting Mechanical data Mounting data Mounting method Invariance Invariance		
Mounting method inserted, screwed, Shaking protection Environmental characteristics Climator Deparating temperature min.		
Mounting method inserted, screwed, Shaking protection Environmental characteristics Climatic Operating temperature min. 25 °C Operating temperature max. 85 °C Additional condition temperature range depending on cable quality Important installation notes Note on strain relief Protect the connectors by suitable measures from mechanical loads, e.g. by the usage of cable ties. Note on bending radius Attention: Observe the permissible bending radii when laying cables, as the IP protection class can be endangered by excessive bending forces. Contormity Product standard DIN EN 61076-2-101 (M12) Installation Cable Cable identification 126 Cable identification 126 Cable identification 126 Cable Type 3 Jacket Color yellow Type of Certificate cURus Amount stranding 1 Stranding 5 wires around Core filler twisted Filler yes Wrie arrangement brown, black, blue, white, gray Cable weigth 41,8 g/m Material jacket PUR Freedom from ingredients (jacket) lead-free, cadmium-free, CFC-free, halogen-free, silicone-free Outer-diameter (jacket) 4,8 mm Tolerance outer diameter (sheath) ± 5 % Material wire insulation 70 ± 5 Shore D Ingredient freeness wire insulation 70 ± 5 Shore D Ingredient freeness wire insulation 42 Diameter of single wires 0,1 mm		Zinc die-casting
Environmental characteristics Climatic Operating temperature min.	Mechanical data Mounting data	
Operating temperature min. Operating temperature max. 85 °C Operating temperature max. 85 °C Additional condition temperature range Important installation notes Note on strain relief Note on bending radius Attention: Observe the permissible bending radii when laying cables, as the IP protection class can be endangered by excessive bending forces. Conformity Product standard DIN EN 61076-2-101 (M12) Installation Cable Cable identification 126 Cable identification 126 Cable identification 126 Cable of Type 3 3 Justicel Color Yellow Type of Certificate Amount stranding 1 Stranding 5 wires around Core filler twisted Filler yes wire arrangement brown, black, blue, white, gray Cable weight 41,8 g/m Material jacket PUR Shore hardness jacket 90 ± 5 Shore A Freedom from ingredients (jacket) Installation PP Amount mixes 5 Outer diameter (sheath) ± 5 % Shore ladmeter insulation PP Amount strandines wire insulation 1,25 mm Outer diameter tolerance core insulation Ingredient feeness wire ins	Mounting method	inserted, screwed, Shaking protection
Operating temperature max. 85 °C Additional condition temperature range depending on cable quality Important installation notes Note on strain relief Protect the connectors by suitable measures from mechanical loads, e.g. by the usage of cable ties. Attention: Observe the permissible bending radii when laying cables, as the IP protection class can be endangered by excessive bending forces. Conformity Product standard DIN EN 61076-2-101 (M12) Installation Cable Cable identification 126 Cable identification 23 Jacket Color yellow Type of Certificate cURus Amount stranding 1 Stranding 5 wires around Core filler twisted Filler yes wire arrangement brown, black, blue, white, gray Cable weight 41,8 g/m Material jacket PUR Shore hardness jacket 90 ± 5 Shore A Freedom from ingredients (jacket) lead-free, cadmium-free, CFC-free, halogen-free, silicone-free Outer-diameter (jacket) 4,8 mm Tolerance outer diameter (sheath) ± 5 % Material wire insulation PP Amount wires 5 Outer diameter Insulation 10 2.5 mm Outer diameter Insulation 10 2.5 frm	Environmental characteristics Climatic	
Additional condition temperature range depending on cable quality Important installation notes Note on strain relief Protect the connectors by suitable measures from mechanical loads, e.g., by the usage of cable ties. Attention: Observe the permissible bending radii when laying cables, as the IP protection class can be endangered by excessive bending forces. Conformity Product standard DIN EN 61076-2-101 (M12) Installation Cable Cable identification 126 Cable identification 26 Cable of Certificate cURus Amount stranding 1 Stranding 5 wires around Core filler twisted Filler yes	Operating temperature min.	-25 °C
Inportant installation notes Note on strain relief Protect the connectors by suitable measures from mechanical loads, e.g. by the usage of cable ties. Attention: Observe the permissible bending radii when laying cables, as the IP protection class can be endangered by excessive bending forces. Conformity Product standard DIN EN 61076-2-101 (M12) Installation Cable Cable identification 126 Cable identification 126 Cable identification 29 using a suitable measures from mechanical loads, e.g. by the usage of cable ties. Amount stranding 126 Stranding 15 wise around Core filler twisted Filler yes wive arrangement brown, black, blue, white, gray Cable weigh 41.8 g/m Material jacket PUR Shore hardness jacket PUR Shore hardness jacket 90 ± 5 Shore A Freedom from ingredients (jacket) lead-free, cadmium-free, CFC-free, halogen-free, silicone-free Outer-diameter (jacket) 25 % Material wire insulation PP Amount wires 5 Outer diameter (sheath) 25 % Shore hardness wire insulation 70 ± 5 Shore D Ingredient freeness wire insulation 125 Shore D Ingredient freeness wire insulation 125 Shore D Ingredient freeness wire insulation 126 March 186 Shore D Ingredient freeness wire insulation 126 Shore D	Operating temperature max.	85 °C
Note on strain relief Protect the connectors by suitable measures from mechanical loads, e.g. by the usage of cable ties. Attention: Observe the permissible bending radii when laying cables, as the IP protection class can be endangered by excessive bending forces. Conformity Product standard DIN EN 61076-2-101 (M12) Installation Cable Cable identification 126 Cable identification 126 Cable IType 3 Jacket Color yellow Type of Certificate CulRus Amount stranding 1 Stranding 5 wires around Core filler twisted Filler yes Wire arrangement brown, black, blue, white, gray Cable weigh 41,8 g/m Material jacket PUR Shore hardness jacket PUR Shore hardness jacket PUR Shore hardness jacket 90±5 Shore A Freedom from ingredients (jacket) 1 ead-free, cadmium-free, CFC-free, halogen-free, silicone-free Outer-diameter (jacket) 4,8 mm Tolerance outer diameter (sheath) 2 ± 5 % Material wire insulation PP Amount wires 5 Outer diameter insulation 1,25 mm Outer diameter tolerance core insulation 70±5 Shore D Ingredient freeness wire insulation 70±5 Shore D Ingredient freeness wire insulation 1,25 mm Outer diameter insulation 1,25 fmm Outer diameter insulation 1,25 fmr	Additional condition temperature range	depending on cable quality
Attention: Observe the permissible bending radii when laying cables, as the IP protection class can be endangered by excessive bending forces. Conformity Product standard DIN EN 61076-2-101 (M12) Installation Cable Cable identification 126 Cable Identification 126 Cable Type 3 Jacket Color yellow Type of Certificate cURus Amount stranding 1 Stranding 5 wires around Core filler twisted Filler yes wire arrangement brown, black, blue, white, gray Cable weigth 41,8 g/m Material jacket PUR Shore hardness jacket 90 ± 5 Shore A Freedom from ingredients (jacket) lead-free, cadmium-free, CFC-free, halogen-free, silicone-free Outer diameter (spath) ± 5% Material wire insulation PP Amount wires 5 Outer diameter tolerance core insulation 1,25 mm Outer diameter tolerance core insulation 2,5 Shore D Ingredient freeness wire insulation 1,25 Shore D Ingredient freeness wire in	Important installation notes	
endangered by excessive bending forces. Conformity Product standard DIN EN 61076-2-101 (M12) Installation Cable Cable identification 126 Cable Identification 126 Cable Type 3 Jacket Color yellow Type of Certificate cURus Amount stranding 1 Stranding 5 wires around Core filler twisted Filler yes wire arrangement brown, black, blue, white, gray Cable weigh 41,8 g/m Material jacket PUR Shore hardness jacket 90 ± 5 Shore A Freedom from ingredients (jacket) lead-free, cadmium-free, CFC-free, halogen-free, silicone-free Outer-diameter (sheath) ± 5 % Material wire insulation PP Amount wires 5 Outer diameter tolerance core insulation 1,25 mm Outer diameter tolerance core insulation 70 ± 5 Shore D Ingredient freeness wire insulation 1,25 mm Amount strands (wire) 42 Diameter of single wires 0,1 mm	Note on strain relief	Protect the connectors by suitable measures from mechanical loads, e.g. by the usage of cable ties.
Product standard DIN EN 61076-2-101 (M12) Installation Cable Cable identification 126 Cable identification 126 Cable Type 3 Jacket Color yellow Type of Certificate cURus Amount stranding 1 Stranding 1 Stranding 5 wires around Core filler twisted Filler yes wire arrangement brown, black, blue, white, gray Cable weigth 41,8 g/m Material jacket PUR Shore hardness jacket 90±5 Shore A Freedom from ingredients (jacket) lead-free, cadmium-free, CFC-free, halogen-free, silicone-free Outer-diameter (sheath) ±5 % Material wire insulation PP Amount wires 5 Outer diameter insulation 1,25 mm Outer diameter insulation 2 +5 % Shore hardness wire insulation 1 Lead-free, cadmium-free, CFC-free, halogen-free, silicone-free Outer-diameter insulation 2 +5 % Shore hardness wire insulation 1,25 mm Outer diameter core insulation 1,25 mp Diameter of single wires 0,1 mm	Note on bending radius	
Installation Cable Cable Identification 126 Cable Type 3 Jacket Color yellow Type of Certificate cURus Amount stranding 1 Stranding 5 wires around Core filler twisted Filler yes wire arrangement brown, black, blue, white, gray Cable weigth 41,8 g/m Material jacket PUR Shore hardness jacket 90 ± 5 Shore A Freedom from ingredients (jacket) 90 ± 5 Shore A Teredom from ingredients (jacket) 4,8 mm Tolerance outer diameter (sheath) ± 5 % Material wire insulation PP Amount wires 5 Outer diameter insulation 1,25 mm Outer diameter insulation 70 ± 5 Shore D Ingredient freeness wire insulation 12 ± 5 Shore D Ingredient freeness wire insulation 12 ± 5 Shore D Ingredient freeness wire insulation 10 ± 5 Shore D Ingredient freeness wire insulation 10 ± 1 Shore D Ingredient freeness wire insulation	Conformity	
Cable identification 126 Cable Type 3 Jacket Color yellow Type of Certificate cURus Amount stranding 1 Stranding 5 wires around Core filler twisted Filler yes wire arrangement brown, black, blue, white, gray Cable weigth 41,8 g/m Material jacket PUR Shore hardness jacket 90 ± 5 Shore A Freedom from ingredients (jacket) lead-free, cadmium-free, CFC-free, halogen-free, silicone-free Outer-diameter (jacket) 4,8 mm Tolerance outer diameter (sheath) ± 5 % Material wire insulation PP Amount wires 5 Outer diameter tolerance core insulation 1,25 mm Outer diameter tolerance core insulation ± 5 % Shore hardness wire insulation 70 ± 5 Shore D Ingredient freeness wire insulation lead-free, cadmium-free, CFC-free, halogen-free, silicone-free Amount strands (wire) 42 Diameter of single wires 0,1 mm	Product standard	DIN EN 61076-2-101 (M12)
Cable Type 3 Jacket Color yellow Type of Certificate cURus Amount stranding 1 Stranding 5 wires around Core filler twisted Filler yes wire arrangement brown, black, blue, white, gray Cable weigth 41,8 g/m Material jacket PUR Shore hardness jacket 90 ± 5 Shore A Freedom from ingredients (jacket) lead-free, cadmium-free, CFC-free, halogen-free, silicone-free Outer-diameter (jacket) 4,8 mm Tolerance outer diameter (sheath) ± 5 % Material wire insulation PP Amount wires 5 Outer diameter insulation 1,25 mm Outer diameter tolerance core insulation ± 5 % Shore hardness wire insulation 70 ± 5 Shore D Ingredient freeness wire insulation 10 ± 5 Shore D Ingredient freeness wire insulation 42 Diameter of single wires 0,1 mm	Installation Cable	
Jacket Color yellow Type of Certificate cURus Amount stranding 1 Stranding 5 wires around Core filler twisted Filler yes wire arrangement brown, black, blue, white, gray Cable weigth 41,8 g/m Material jacket PUR Shore hardness jacket 90 ± 5 Shore A Freedom from ingredients (jacket) lead-free, cadmium-free, CFC-free, halogen-free, silicone-free Outer-diameter (jacket) 4,8 mm Tolerance outer diameter (sheath) ± 5 % Material wire insulation PP Amount wires 5 Outer diameter insulation 1,25 mm Outer diameter tolerance core insulation ± 5 % Shore hardness wire insulation 70 ± 5 Shore D Ingredient freeness wire insulation lead-free, cadmium-free, CFC-free, halogen-free, silicone-free Amount strands (wire) 42 Diameter of single wires 0,1 mm	Cable identification	126
Type of Certificate cURus Amount stranding 1 Stranding 5 wires around Core filler twisted Filler yes wire arrangement brown, black, blue, white, gray Cable weigth 41,8 g/m Material jacket PUR Shore hardness jacket 90 ± 5 Shore A Freedom from ingredients (jacket) lead-free, cadmium-free, CFC-free, halogen-free, silicone-free Outer-diameter (jacket) 4,8 mm Tolerance outer diameter (sheath) ± 5 % Material wire insulation PP Amount wires 5 Outer diameter insulation 1,25 mm Outer diameter tolerance core insulation 5 % Shore hardness wire insulation 70 ± 5 Shore D Ingredient freeness wire insulation lead-free, cadmium-free, CFC-free, halogen-free, silicone-free	Cable Type	3
Amount stranding 1 Stranding 5 wires around Core filler twisted Filler yes wire arrangement brown, black, blue, white, gray Cable weigth 41,8 g/m Material jacket PUR Shore hardness jacket 90 ± 5 Shore A Freedom from ingredients (jacket) lead-free, cadmium-free, CFC-free, halogen-free, silicone-free Outer-diameter (jacket) 4,8 mm Tolerance outer diameter (sheath) ± 5 % Material wire insulation PP Amount wires 5 Outer diameter insulation 1,25 mm Outer diameter tolerance core insulation ± 5 % Shore hardness wire insulation 70 ± 5 Shore D Ingredient freeness wire insulation lead-free, cadmium-free, CFC-free, halogen-free, silicone-free Amount strands (wire) 42 Diameter of single wires 0,1 mm	Jacket Color	yellow
Stranding 5 wires around Core filler twisted Filler yes wire arrangement brown, black, blue, white, gray Cable weigth 41,8 g/m Material jacket PUR Shore hardness jacket 90 ± 5 Shore A Freedom from ingredients (jacket) lead-free, cadmium-free, CFC-free, halogen-free, silicone-free Outer-diameter (jacket) 4,8 mm Tolerance outer diameter (sheath) ± 5 % Material wire insulation PP Amount wires 5 Outer diameter insulation 1,25 mm Outer diameter tolerance core insulation ± 5 % Shore hardness wire insulation 70 ± 5 Shore D Ingredient freeness wire insulation lead-free, cadmium-free, CFC-free, halogen-free, silicone-free Amount strands (wire) 42 Diameter of single wires 0,1 mm	Type of Certificate	cURus
Filler yes wire arrangement brown, black, blue, white, gray Cable weigth 41,8 g/m Material jacket PUR Shore hardness jacket 90 ± 5 Shore A Freedom from ingredients (jacket) lead-free, cadmium-free, CFC-free, halogen-free, silicone-free Outer-diameter (jacket) 4,8 mm Tolerance outer diameter (sheath) ± 5 % Material wire insulation PP Amount wires 5 Outer diameter insulation 1,25 mm Outer diameter tolerance core insulation ± 5 % Shore hardness wire insulation 70 ± 5 Shore D Ingredient freeness wire insulation lead-free, cadmium-free, CFC-free, halogen-free, silicone-free Amount strands (wire) 42 Diameter of single wires 0,1 mm	Amount stranding	1
wire arrangement brown, black, blue, white, gray Cable weigth 41,8 g/m Material jacket PUR Shore hardness jacket 90 ± 5 Shore A Freedom from ingredients (jacket) lead-free, cadmium-free, CFC-free, halogen-free, silicone-free Outer-diameter (jacket) 4,8 mm Tolerance outer diameter (sheath) ± 5 % Material wire insulation PP Amount wires 5 Outer diameter insulation 1,25 mm Outer diameter tolerance core insulation ± 5 % Shore hardness wire insulation 70 ± 5 Shore D Ingredient freeness wire insulation lead-free, cadmium-free, CFC-free, halogen-free, silicone-free Amount strands (wire) 42 Diameter of single wires 0,1 mm	Stranding	5 wires around Core filler twisted
Cable weigth 41,8 g/m Material jacket PUR Shore hardness jacket 90 ± 5 Shore A Freedom from ingredients (jacket) lead-free, cadmium-free, CFC-free, halogen-free, silicone-free Outer-diameter (jacket) 4,8 mm Tolerance outer diameter (sheath) ± 5 % Material wire insulation PP Amount wires 5 Outer diameter insulation 1,25 mm Outer diameter tolerance core insulation ± 5 % Shore hardness wire insulation 70 ± 5 Shore D Ingredient freeness wire insulation lead-free, cadmium-free, CFC-free, halogen-free, silicone-free Amount strands (wire) 42 Diameter of single wires 0,1 mm	Filler	yes
Material jacket PUR Shore hardness jacket 90 ± 5 Shore A Freedom from ingredients (jacket) lead-free, cadmium-free, CFC-free, halogen-free, silicone-free Outer-diameter (jacket) 4,8 mm Tolerance outer diameter (sheath) ± 5 % Material wire insulation PP Amount wires 5 Outer diameter insulation 1,25 mm Outer diameter tolerance core insulation ± 5 % Shore hardness wire insulation 70 ± 5 Shore D Ingredient freeness wire insulation lead-free, cadmium-free, CFC-free, halogen-free, silicone-free Amount strands (wire) 42 Diameter of single wires 0,1 mm	wire arrangement	· · · · · · · · · · · · · · · · · · ·
Material jacket PUR Shore hardness jacket 90 ± 5 Shore A Freedom from ingredients (jacket) lead-free, cadmium-free, CFC-free, halogen-free, silicone-free Outer-diameter (jacket) 4,8 mm Tolerance outer diameter (sheath) ± 5 % Material wire insulation PP Amount wires 5 Outer diameter insulation 1,25 mm Outer diameter tolerance core insulation ± 5 % Shore hardness wire insulation 70 ± 5 Shore D Ingredient freeness wire insulation lead-free, cadmium-free, CFC-free, halogen-free, silicone-free Amount strands (wire) 42 Diameter of single wires 0,1 mm	Cable weigth	41,8 g/m
Freedom from ingredients (jacket) Outer-diameter (jacket) 4,8 mm Tolerance outer diameter (sheath) 5 % Material wire insulation PP Amount wires 5 Outer diameter insulation 1,25 mm Outer diameter tolerance core insulation Shore hardness wire insulation Ingredient freeness wire insulation Ingredient freeness wire insulation Amount strands (wire) Amount strands (wire) 1,25 mm 1,25	Material jacket	PUR
Outer-diameter (jacket) 4,8 mm Tolerance outer diameter (sheath) ± 5 % Material wire insulation PP Amount wires 5 Outer diameter insulation 1,25 mm Outer diameter tolerance core insulation ± 5 % Shore hardness wire insulation 70 ± 5 Shore D Ingredient freeness wire insulation lead-free, cadmium-free, CFC-free, halogen-free, silicone-free Amount strands (wire) 42 Diameter of single wires 0,1 mm	Shore hardness jacket	90 ± 5 Shore A
Outer-diameter (jacket) 4,8 mm Tolerance outer diameter (sheath) ± 5 % Material wire insulation PP Amount wires 5 Outer diameter insulation 1,25 mm Outer diameter tolerance core insulation ± 5 % Shore hardness wire insulation 70 ± 5 Shore D Ingredient freeness wire insulation lead-free, cadmium-free, CFC-free, halogen-free, silicone-free Amount strands (wire) 42 Diameter of single wires 0,1 mm	Freedom from ingredients (jacket)	lead-free, cadmium-free, CFC-free, halogen-free, silicone-free
Material wire insulation PP Amount wires 5 Outer diameter insulation 1,25 mm Outer diameter tolerance core insulation ± 5 % Shore hardness wire insulation 70 ± 5 Shore D Ingredient freeness wire insulation lead-free, cadmium-free, CFC-free, halogen-free, silicone-free Amount strands (wire) 42 Diameter of single wires 0,1 mm	Outer-diameter (jacket)	4,8 mm
Amount wires 5 Outer diameter insulation 1,25 mm Outer diameter tolerance core insulation ± 5 % Shore hardness wire insulation 70 ± 5 Shore D Ingredient freeness wire insulation lead-free, cadmium-free, CFC-free, halogen-free, silicone-free Amount strands (wire) 42 Diameter of single wires 0,1 mm	Tolerance outer diameter (sheath)	
Outer diameter insulation 1,25 mm Outer diameter tolerance core insulation ± 5 % Shore hardness wire insulation 70 ± 5 Shore D Ingredient freeness wire insulation lead-free, cadmium-free, CFC-free, halogen-free, silicone-free Amount strands (wire) 42 Diameter of single wires 0,1 mm	Material wire insulation	PP
Outer diameter tolerance core insulation ± 5 % Shore hardness wire insulation 70 ± 5 Shore D Ingredient freeness wire insulation lead-free, cadmium-free, CFC-free, halogen-free, silicone-free Amount strands (wire) 42 Diameter of single wires 0,1 mm	Amount wires	5
Shore hardness wire insulation 70 ± 5 Shore D Ingredient freeness wire insulation lead-free, cadmium-free, CFC-free, halogen-free, silicone-free Amount strands (wire) 42 Diameter of single wires 0,1 mm	Outer diameter insulation	1,25 mm
Ingredient freeness wire insulation lead-free, cadmium-free, CFC-free, halogen-free, silicone-free Amount strands (wire) 42 Diameter of single wires 0,1 mm	Outer diameter tolerance core insulation	±5%
Amount strands (wire) 42 Diameter of single wires 0,1 mm	Shore hardness wire insulation	70 ± 5 Shore D
Diameter of single wires 0,1 mm	Ingredient freeness wire insulation	lead-free, cadmium-free, CFC-free, halogen-free, silicone-free
	Amount strands (wire)	42
Conductor crosssection (wire) 0,34 mm ²	Diameter of single wires	0,1 mm
	Conductor crosssection (wire)	0,34 mm²



Material conductor wire	Stranded copper wire, bare
Conductor type (wire)	strand class 6
Traversing distance (C-track)	10 m @ 25 °C horizontal
Nominal voltage AC max.	300 V
Current load capacity (standard)	to DIN VDE 0298-4
Current load capacity min. wire	4,5 A
Electrical resistance line constant wire	57 Ω/km @ 20 °C
AC withstand voltage (wire - wire)	2,5 kV @ 60 s
Power frequency withstand voltage (wire - jacket)	2,5 kV @ 60 s
Min. operating temperature (static)	-40 °C
Max. operating temperature (fixed)	80 °C / 90 °C @ 10000 h Operation
Operating temperature min. (dynamic)	-25 °C
Operating temperature max. (dynamic)	80 °C / 90 °C @ 10000 h Operation
Flame resistance	UL 1581 § 1100 FT2 IEC 60332-2-2 UL 1581 § 1090
chemical resistance	Good, application-related testing
Gasoline resistance	Good, application-related testing
Oil resistance	Good, application-related testing DIN EN 60811-404
Bending radius (fixed)	5 x Outer diameter
Bending radius (dynamic)	10 x Outer diameter
Travel speed (C-track)	10 Mio. @ 25 °C
No. of torsion cycles	2 Mio.
Torsion stress	± 180 °/m
Torsion speed	35 cycles/min