

## Y-Distributor M12 male / M12 female 0° A-cod. V4A

PVC 3x0.34 bk UL/CSA 0.3m

Y-connector M12 – M12, 4/3-pole Male straight – females straight Stainless steel 1.4404 (V4A)

Art-No. 7005 - M12 Lite - (plastic hexagonal screw) on request

Plastic housings with good resistance against chemicals and oils.

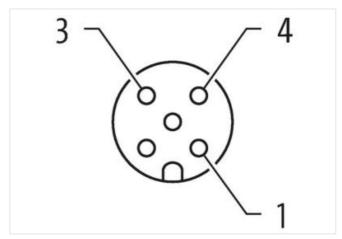
The resistance to aggressive media should be individually tested for your application. Further details on request.

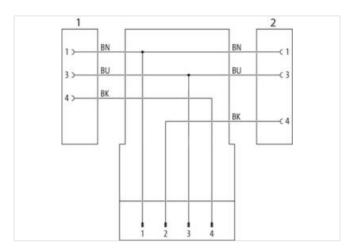
Further cable lengths on request.

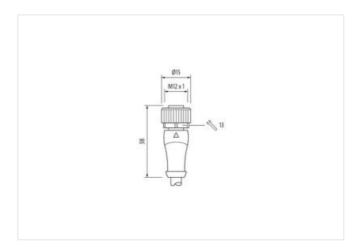
## **Link to Product**

## Illustration



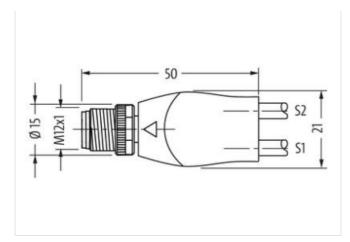


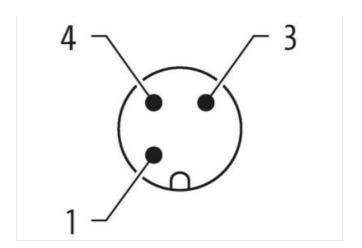






stay connected





Product may differ from Image





Mounting method       insertion         Coating contact       gold         Family construction form       M1         Thread       M1         suitable for corrugated tube (internal Ø)       10         Coding       A         Material contact       Cop         No. of poles       4         Width across flats       SW	
Mounting method       insertion         Coating contact       gold         Family construction form       M1         Thread       M1         suitable for corrugated tube (internal Ø)       10         Coding       A         Material contact       Cop         No. of poles       4         Width across flats       SW         Degree of protection (EN IEC 60529)       IP6	
Coating contact         gold           Family construction form         M1           Thread         M1           suitable for corrugated tube (internal Ø)         10           Coding         A           Material contact         Cop           No. of poles         4           Width across flats         SW           Degree of protection (EN IEC 60529)         IP6	6 Nm
Family construction form       M1         Thread       M1         suitable for corrugated tube (internal Ø)       10         Coding       A         Material contact       Con         No. of poles       4         Width across flats       SW         Degree of protection (EN IEC 60529)       IP6	serted, screwed
Thread M1 suitable for corrugated tube (internal Ø) 10 Coding A Material contact Cop No. of poles 4 Width across flats SW Degree of protection (EN IEC 60529) IP6	old plated
suitable for corrugated tube (internal Ø)         10           Coding         A           Material contact         Cop           No. of poles         4           Width across flats         SW           Degree of protection (EN IEC 60529)         IP6	12
Coding     A       Material contact     Cop       No. of poles     4       Width across flats     SW       Degree of protection (EN IEC 60529)     IP6	12 x 1
Material contact Cop  No. of poles 4  Width across flats SW  Degree of protection (EN IEC 60529) IP6	) mm
No. of poles 4  Width across flats SW  Degree of protection (EN IEC 60529) IP6	
Width across flats SW  Degree of protection (EN IEC 60529) IP6	opper alloy
Degree of protection (EN IEC 60529) IP6	
	W13
Side 2	65, IP66K, IP67
Tightening torque 0,6	6 Nm
Mounting method inse	serted, screwed
Coating contact gold	old plated
Family construction form M1	12
Thread M1	12 x 1
Coding A	
Material contact Con	opper alloy
No. of poles 3	
Degree of protection (EN IEC 60529) IP6	65, IP66K, IP67
Side 3	
Mounting method inse	serted, screwed
Family construction form M1	12
Coding A	
No. of poles 3	
Commercial data	
ECLASS-6.0 272	7279218
ECLASS-6.1 272	7279218
ECLASS-7.0 272	

The information in this Product-PDF has been compiled with the utmost care. Liability for the correctness completeness and topicality of the information is restricted to gross negligence. Version: 2024-05-21



stay connected

ECLASS-8.0	27279218
ECLASS-9.0	27060313
ECLASS-10.1	27060313
ECLASS-11.1	27060313
ECLASS-12.0	27060313
ETIM-5.0	EC001855
customs tariff number	85444290
GTIN	4048879402866
Packaging unit	1
Electrical data   Supply	
Operating voltage AC max.	250 V
Operating voltage DC max.	250 V
Operating voltage AC (UL-listed)	30 V
Operating voltage DC (UL-listed)	30 V
Current operating per contact max.	4 A
Diagnostics	
Status indication LED	no
Device protection   Electrical	
Additional condition protection degree	inserted, screwed
Pollution Degree	3
Rated surge voltage	2.5 kV
Material group (IEC 60664-1)	
	'
Mechanical data   Material data	
Material gasket	FKM
Material housing	PUR
Locking material	Stainless steel 1.4404 (V4A)
Mechanical data   Mounting data	
Mounting method	inserted, screwed, Shaking protection
Environmental characteristics   Climatic	
Operating temperature min.	-25 °C
Operating temperature max.	85 °C
Additional condition temperature range	depending on cable quality
Important installation notes	
Note on strain relief	Protect the connectors by suitable measures from mechanical loads, e.g. by the usage of cable ties.
Note on bending radius	<b>Attention:</b> Observe the permissible bending radii when laying cables, as the IP protection class can be endangered by excessive bending forces.
Conformity	
Product standard	DIN EN 61076-2-101 (M12)
Installation   Cable	
•	brown, black, blue
wire arrangement  Cable identification	brown, black, blue 613
Cable Type	1
	black
Jacket Color	biadit
Jacket Color  Type of Certificate	ci IBus
Type of Certificate	cURus
Type of Certificate  Amount stranding	1
Type of Certificate  Amount stranding  Stranding	1 3 wires twisted
Type of Certificate  Amount stranding  Stranding  wire arrangement	1 3 wires twisted brown, black, blue
Type of Certificate  Amount stranding  Stranding  wire arrangement  Cable weigth	1 3 wires twisted brown, black, blue 34,1 g/m
Type of Certificate  Amount stranding  Stranding  wire arrangement  Cable weigth  Material jacket	1 3 wires twisted brown, black, blue 34,1 g/m PVC
Type of Certificate  Amount stranding  Stranding  wire arrangement  Cable weigth	1 3 wires twisted brown, black, blue 34,1 g/m

The information in this Product-PDF has been compiled with the utmost care. Liability for the correctness completeness and topicality of the information is restricted to gross negligence. Version: 2024-05-21



Outer-diameter (jacket)	4,6 mm
Tolerance outer diameter (sheath)	± 5 %
Material wire insulation	PVC
Amount wires	3
Outer diameter insulation	1,25 mm
Outer diameter tolerance core insulation	±5%
Shore hardness wire insulation	45 ± 5 Shore D
Material properties wire insulation	good machinability
Ingredient freeness wire insulation	lead-free, cadmium-free, CFC-free, silicone-free
Amount strands (wire)	19
Diameter of single wires	0,15 mm
Conductor crosssection (wire)	0,34 mm <sup>2</sup>
Material conductor wire	Stranded copper wire, bare
Conductor type (wire)	Strand class 5
Nominal voltage AC max.	300 V
Current load capacity (standard)	to DIN VDE 0298-4
Current load capacity min. wire	6 A
Electrical resistance line constant wire	57 Ω/km @ 20 °C
AC withstand voltage (wire - wire)	2 kV @ 60 s
Power frequency withstand voltage (wire - jacket)	2 kV @ 60 s
Min. operating temperature (static)	-30 °C
Max. operating temperature (fixed)	80 °C
Operating temperature min. (dynamic)	-5 ℃
Operating temperature max. (dynamic)	80 °C
UV resistance	DIN EN ISO 4892-2 A
Flame resistance	IEC 60332-2-2   UL 1581 § 1100 FT2   UL 1581 § 1090
chemical resistance	Good, application-related testing
Gasoline resistance	Good, application-related testing
Oil resistance	Good, application-related testing   DIN EN 60811-404
Bending radius (fixed)	5 x Outer diameter
Bending radius (dynamic)	10 x Outer diameter