

M12 male 0° / M12 fem. 0° shielded 8p.

Specification: 6FX8002-2DC34-1AG0

Male straight – female straight

M12 - M12, 8-pole

Further cable lengths on request.

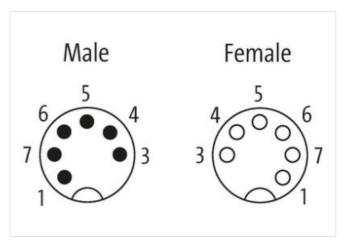
Plastic housings with good resistance against chemicals and oils.

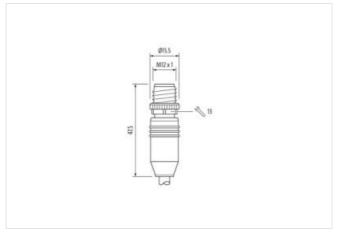
The resistance to aggressive media should be individually tested for your application. Further details on request.

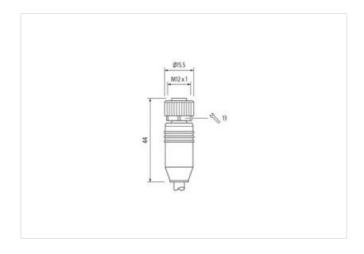
Link to Product

Illustration









Product may differ from Image

Cable length	6 m	
Side 1		
Tightening torque	0,6 Nm	
Family construction form	M12	
Thread	M12 x 1	
Coding	А	
Width across flats	SW13	
Commercial data		
ECLASS-6.0	27061801	

The information in this Product-PDF has been compiled with the utmost care.

Liability for the correctness completeness and topicality of the information is restricted to gross negligence. Version: 2024-05-17



ECLASS-6.1	27060307	
ECLASS-7.0	27060307	
ECLASS-8.0	27060307	
ECLASS-9.0	27060307	
ECLASS-10.1	27060307	
ECLASS-11.1	27060307	
ECLASS-12.0	27060307	
ETIM-5.0	EC000830	
customs tariff number	85444290	
GTIN	4048879579377	
Packaging unit	1	
Electrical data Supply		
Operating voltage AC max.	30 V	
Operating voltage DC max.	30 V	
Current operating per contact max.	2 A	
Installation Connection		
Tightening torque	0,6 Nm	
Device protection Electrical		
Degree of protection (EN IEC 60529)	IP67	
Mechanical data Material data		
Coating housing	nickel plated	
Material housing	Brass	
Mechanical data Mounting data		
Mounting method	inserted, screwed, Shaking protection	
Environmental characteristics Climatic		
Operating temperature min.	-25 °C	
Operating temperature max.	85 °C	
Additional condition temperature range	depending on cable quality	
Important installation notes		
Note on strain relief	Protect the connectors by suitable measures from mechanical loads, e.g. by the usage of cable ties.	
Note on bending radius	Attention: Observe the permissible bending radii when laying cables, as the IP protection class can be endangered by excessive bending forces.	
Installation Cable		
Cable identification	880	
Jacket Color	green	
Amount stranding	2	
Stranding	2 wires twisted	
Stranding (type 2)	2 wires around Stranding combination twisted	
Cable shielding (type)	copper braiding, bare	
Cable shielding (coverage)	85 %	
wire arrangement	green, yellow, pink, blue, red, black	
Cable weigth	75,9 g/m	
Material jacket	PUR	
Outer-diameter (jacket)	6,9 mm	
Tolerance outer diameter (sheath)	±5%	
Material wire insulation	Polyolefin	
Amount wires	4	
Conductor crosssection (wire)	0,2 mm ²	
Material wire insulation (Data)	Polyolefin	
Amount wires (Data)	2	
Conductor crosssection wire (Data)	0,38 mm ²	

The information in this Product-PDF has been compiled with the utmost care. Liability for the correctness completeness and topicality of the information is restricted to gross negligence. Version: 2024-05-17



Min. operating temperature (static)	-20 °C
Max. operating temperature (fixed)	80 °C
Operating temperature min. (dynamic)	-20 °C
Operating temperature max. (dynamic)	60 °C
Flame resistance	UL 1581 § 1090 UL 1581 § 1100 FT2 IEC 60332-2-2
chemical resistance	Good, application-related testing
Gasoline resistance	Good, application-related testing
Oil resistance	Good, application-related testing DIN EN 60811-404
Bending radius (installation)	x Outer diameter
Bending radius (fixed)	x Outer diameter
Bending radius (dynamic)	10 x Outer diameter
Travel speed (C-track)	5 Mio.
Torsion stress	± 30 °/m