

M8 male 0° / M12 female 90° A-cod.

PUR 3x0.25 bk UL/CSA+drag ch. 1.8m

Male straight – female 90° M8 – M12, 3-pole M12, A-coded

Art-No. 7005 - M12/M8 Lite - (plastic hexagonal screw) on request

Further cable lengths on request.

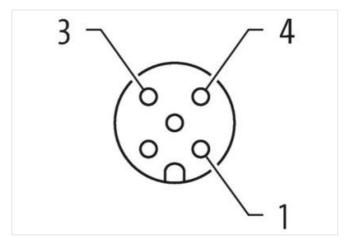
Plastic housings with good resistance against chemicals and oils.

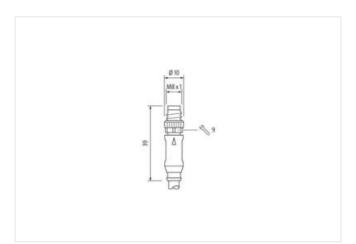
The resistance to aggressive media should be individually tested for your application. Further details on request.

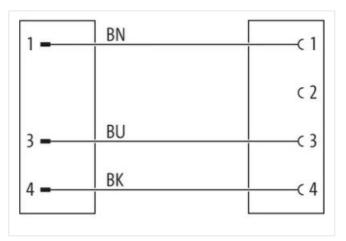
Link to Product

Illustration



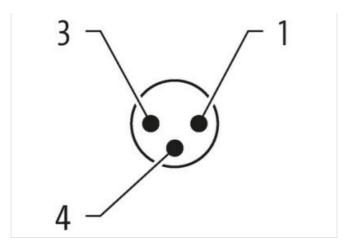


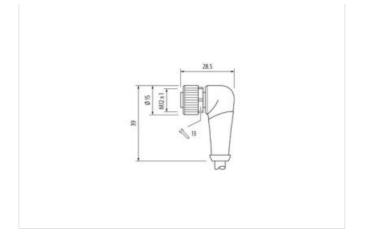






stay connected





Product may differ from Image











Cable length	1,8 m
Side 1	
Tightening torque	0,4 Nm
Mounting method	inserted, screwed
Coating contact	gold plated
Family construction form	M8
Thread	M8 x 1
suitable for corrugated tube (internal Ø)	6,5 mm
Coding	A
Material contact	Copper alloy
No. of poles	3
Width across flats	SW9
Side 2	
Tightening torque	0,6 Nm
Mounting method	inserted, screwed
Coating contact	gold plated
Family construction form	M12
Thread	M12 x 1
suitable for corrugated tube (internal \emptyset)	10 mm
Coding	A
Material contact	Copper alloy
No. of poles	3
Width across flats	SW13
Commercial data	
ECLASS-6.0	27279218
ECLASS-6.1	27279218
ECLASS-7.0	27279218
ECLASS-8.0	27279218
ECLASS-9.0	27060311
ECLASS-10.1	27060311
ECLASS-11.1	27060311
ECLASS-12.0	27060311



stay connected

ETIM-5.0	EC001855
customs tariff number	85444290
GTIN	4048879326933
Packaging unit	1
	'
Electrical data Supply	
Operating voltage AC max.	50 V
Operating voltage DC max.	60 V
Operating voltage AC (UL-listed)	30 V
Operating voltage DC (UL-listed)	30 V
Current operating per contact max.	4 A
Diagnostics	
Status indication LED	no
Device protection Electrical	
Degree of protection (EN IEC 60529)	IP65, IP67, IP68, IP66K
Additional condition protection degree	inserted, screwed
Pollution Degree	3
Rated surge voltage	1,5 kV
Material group (IEC 60664-1)	
Mechanical data Material data	
Coating locking	Nickeled
Material gasket	FKM
Material housing	PUR
Locking material	Zinc die-casting
Mechanical data Mounting data	
Mounting method	inserted, screwed, Shaking protection
Environmental characteristics Climatic	
Operating temperature min.	-25 °C
Operating temperature max.	85 °C
Additional condition temperature range	depending on cable quality
Conformity	asponanty on sauto quanty
•	
Product standard	DIN EN 61076-2-101 (M12), DIN EN 61076-2-114 (M8)
Installation Cable	DIN EN 61076-2-101 (M12), DIN EN 61076-2-114 (M8)
	DIN EN 61076-2-101 (M12), DIN EN 61076-2-114 (M8) 630
Installation Cable	
Installation Cable Cable identification Cable Type Jacket Color	630
Installation Cable Cable identification Cable Type	630
Installation Cable Cable identification Cable Type Jacket Color	630 3 black
Installation Cable Cable identification Cable Type Jacket Color Type of Certificate Amount stranding Stranding	630 3 black cURus 1 3 wires twisted
Installation Cable Cable identification Cable Type Jacket Color Type of Certificate Amount stranding Stranding wire arrangement	630 3 black cURus 1 3 wires twisted brown, black, blue
Installation Cable Cable identification Cable Type Jacket Color Type of Certificate Amount stranding Stranding wire arrangement No. of bending cycles (C-track)	630 3 black cURus 1 3 wires twisted brown, black, blue 10 Mio. @ 25 °C
Installation Cable Cable identification Cable Type Jacket Color Type of Certificate Amount stranding Stranding wire arrangement No. of bending cycles (C-track) Cable weigth	630 3 black cURus 1 3 wires twisted brown, black, blue 10 Mio. @ 25 °C 26,4 g/m
Installation Cable Cable identification Cable Type Jacket Color Type of Certificate Amount stranding Stranding wire arrangement No. of bending cycles (C-track) Cable weigth Material jacket	630 3 black cURus 1 3 wires twisted brown, black, blue 10 Mio. @ 25 °C 26,4 g/m PUR
Installation Cable Cable identification Cable Type Jacket Color Type of Certificate Amount stranding Stranding wire arrangement No. of bending cycles (C-track) Cable weigth	630 3 black cURus 1 3 wires twisted brown, black, blue 10 Mio. @ 25 °C 26,4 g/m PUR 90 ± 5 Shore A
Installation Cable Cable identification Cable Type Jacket Color Type of Certificate Amount stranding Stranding wire arrangement No. of bending cycles (C-track) Cable weigth Material jacket	630 3 black cURus 1 3 wires twisted brown, black, blue 10 Mio. @ 25 °C 26,4 g/m PUR
Installation Cable Cable identification Cable Type Jacket Color Type of Certificate Amount stranding Stranding wire arrangement No. of bending cycles (C-track) Cable weigth Material jacket Shore hardness jacket Freedom from ingredients (jacket) Outer-diameter (jacket)	630 3 black cURus 1 3 wires twisted brown, black, blue 10 Mio. @ 25 °C 26,4 g/m PUR 90 ± 5 Shore A lead-free, cadmium-free, CFC-free, halogen-free 4,1 mm
Installation Cable Cable identification Cable Type Jacket Color Type of Certificate Amount stranding Stranding wire arrangement No. of bending cycles (C-track) Cable weigth Material jacket Shore hardness jacket Freedom from ingredients (jacket)	630 3 black cURus 1 3 wires twisted brown, black, blue 10 Mio. @ 25 °C 26,4 g/m PUR 90 ± 5 Shore A lead-free, cadmium-free, CFC-free, halogen-free 4,1 mm ± 5 %
Installation Cable Cable identification Cable Type Jacket Color Type of Certificate Amount stranding Stranding wire arrangement No. of bending cycles (C-track) Cable weigth Material jacket Shore hardness jacket Freedom from ingredients (jacket) Outer-diameter (jacket)	630 3 black cURus 1 3 wires twisted brown, black, blue 10 Mio. @ 25 °C 26,4 g/m PUR 90 ± 5 Shore A lead-free, cadmium-free, CFC-free, halogen-free 4,1 mm
Cable identification Cable Type Jacket Color Type of Certificate Amount stranding Stranding wire arrangement No. of bending cycles (C-track) Cable weigth Material jacket Shore hardness jacket Freedom from ingredients (jacket) Outer-diameter (jacket) Tolerance outer diameter (sheath)	630 3 black cURus 1 3 wires twisted brown, black, blue 10 Mio. @ 25 °C 26,4 g/m PUR 90 ± 5 Shore A lead-free, cadmium-free, CFC-free, halogen-free, silicone-free 4,1 mm ± 5 % PP
Installation Cable Cable identification Cable Type Jacket Color Type of Certificate Amount stranding Stranding wire arrangement No. of bending cycles (C-track) Cable weigth Material jacket Shore hardness jacket Freedom from ingredients (jacket) Outer-diameter (jacket) Tolerance outer diameter (sheath) Material wire insulation Amount wires Outer diameter insulation	630 3 black cURus 1 3 wires twisted brown, black, blue 10 Mio. @ 25 °C 26,4 g/m PUR 90 ± 5 Shore A lead-free, cadmium-free, CFC-free, halogen-free 4,1 mm ± 5 % PP 3 1,25 mm
Cable identification Cable Type Jacket Color Type of Certificate Amount stranding Stranding wire arrangement No. of bending cycles (C-track) Cable weigth Material jacket Shore hardness jacket Freedom from ingredients (jacket) Outer-diameter (jacket) Tolerance outer diameter (sheath) Material wire insulation Amount wires	630 3 black cURus 1 3 wires twisted brown, black, blue 10 Mio. @ 25 °C 26,4 g/m PUR 90 ± 5 Shore A lead-free, cadmium-free, CFC-free, halogen-free, silicone-free 4,1 mm ± 5 % PP

The information in this Product-PDF has been compiled with the utmost care. Liability for the correctness completeness and topicality of the information is restricted to gross negligence. Version: 2024-04-25



Ingredient freeness wire insulation	lead-free, cadmium-free, CFC-free, halogen-free, silicone-free
Amount strands (wire)	32
Diameter of single wires	0,1 mm
Conductor crosssection (wire)	0,25 mm²
Material conductor wire	Stranded copper wire, bare
Conductor type (wire)	strand class 6
Traversing distance (C-track)	10 m @ 25 °C horizontal
Current load capacity (standard)	to DIN VDE 0298-4
Current load capacity min. wire	4,5 A
Electrical resistance line constant wire	79 Ω/km @ 20 °C
Nominal voltage power AC max.	300 V
Power frequency withstand voltage power (wire - jacket)	2,5 kV @ 60 s
AC withstand voltage power (wire - wire)	2,5 kV @ 60 s
Min. operating temperature (static)	-40 °C
Max. operating temperature (fixed)	80 °C / 90 °C @ 10000 h Operation
Operating temperature min. (dynamic)	-25 °C
Operating temperature max. (dynamic)	80 °C / 90 °C @ 10000 h Operation
UV resistance	DIN EN ISO 4892-2 A
Flame resistance	UL 1581 § 1090 UL 1581 § 1100 FT2 IEC 60332-2-2
chemical resistance	Good, application-related testing
Gasoline resistance	Good, application-related testing
Oil resistance	Good, application-related testing DIN EN 60811-404
Bending radius (fixed)	5 x Outer diameter
Bending radius (dynamic)	10 x Outer diameter
No. of torsion cycles	2 Mio.
Torsion speed	35 cycles/min
Torsion stress	± 180 °/m