

## M8 male 0° / M12 female 0° A-cod.

PUR 3x0.25 bk UL/CSA+drag ch. 4.5m

Male straight - female straight

M8 - M12, 3-pole

Art-No. 7005 - M12/M8 Lite - (plastic hexagonal screw) on request

Further cable lengths on request.

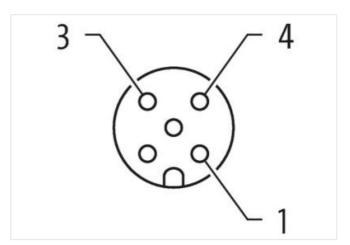
Plastic housings with good resistance against chemicals and oils.

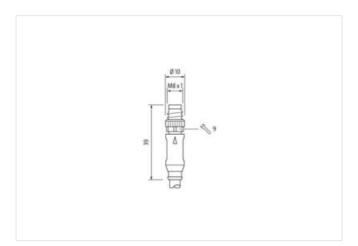
The resistance to aggressive media should be individually tested for your application. Further details on request.

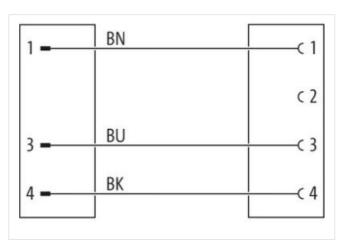
## **Link to Product**

## Illustration





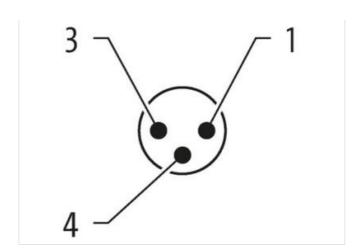






stay connected





Product may differ from Image











| Cable length   | 4,5 m             |
|--|-------------------|
| Side 1   |                   |
| Tightening torque                                    | 0,4 Nm            |
| Mounting method                                      | inserted, screwed |
| Coating contact                                      | gold plated       |
| Family construction form                             | M8                |
| Thread   | M8 x 1            |
| suitable for corrugated tube (internal $\emptyset$ ) | 6,5 mm            |
| Coding   | A                 |
| Material contact                                     | Copper alloy      |
| No. of poles   | 3                 |
| Width across flats                                   | SW9               |
| Side 2   |                   |
| Tightening torque                                    | 0,6 Nm            |
| Mounting method                                      | inserted, screwed |
| Coating contact                                      | gold plated       |
| Family construction form                             | M12               |
| Thread   | M12 x 1           |
| suitable for corrugated tube (internal $\emptyset$ ) | 10 mm             |
| Coding   | A                 |
| Material contact                                     | Copper alloy      |
| No. of poles   | 3                 |
| Width across flats                                   | SW13              |
| Commercial data                                      |                   |
| ECLASS-6.0   | 27279218          |
| ECLASS-6.1   | 27279218          |
| ECLASS-7.0   | 27279218          |
| ECLASS-8.0   | 27279218          |
| ECLASS-9.0   | 27060311          |
| ECLASS-10.1  | 27060311          |
| ECLASS-11.1  | 27060311          |
| ECLASS-12.0  | 27060311          |



stay connected

| ETIM-5.0                                 | EC001855   |
|--|--|
| customs tariff number                    | 85444290   |
| GTIN                                     | 4048879663212  |
| Packaging unit                           | 1  |
| Electrical data   Supply                 |  |
| Operating voltage AC max.                | 50 V   |
| Operating voltage DC max.                | 60 V   |
| Operating voltage AC (UL-listed)         | 30 V   |
| Operating voltage DC (UL-listed)         | 30 V   |
| Current operating per contact max.       | 4 A  |
| Device protection   Electrical           |  |
| Degree of protection (EN IEC 60529)      | IP65, IP67, IP68, IP66K  |
| Additional condition protection degree   | inserted, screwed  |
| Pollution Degree                         | 3  |
| Rated surge voltage                      | 1,5 kV   |
| Material group (IEC 60664-1)             |  |
| Mechanical data   Material data          |  |
| •  | Nickolod   |
| Coating locking  Material gasket         | Nickeled FKM   |
| Material gasket  Material housing        | PUR  |
| Locking material                         | Zinc die-casting   |
|  | Ziric die-casting  |
| Mechanical data   Mounting data          |  |
| Mounting method                          | inserted, screwed, Shaking protection                          |
| Environmental characteristics   Climatic |  |
| Operating temperature min.               | -25 °C   |
| Operating temperature max.               | 85 °C  |
| Additional condition temperature range   | depending on cable quality                                     |
| Conformity                               |  |
| Product standard                         | DIN EN 61076-2-101 (M12), DIN EN 61076-2-114 (M8)              |
| Installation   Cable                     |  |
| Cable identification                     | 630  |
| Cable Type                               | 3  |
| Jacket Color                             | black  |
| Type of Certificate                      | cURus  |
| Amount stranding                         | 1  |
| Stranding                                | 3 wires twisted  |
| wire arrangement                         | brown, black, blue   |
| No. of bending cycles (C-track)          | 10 Mio. @ 25 °C  |
| Cable weigth                             | 26,4 g/m   |
| Material jacket                          | PUR  |
| Shore hardness jacket                    | 90 ± 5 Shore A   |
| Freedom from ingredients (jacket)        | lead-free, cadmium-free, CFC-free, halogen-free, silicone-free |
| Outer-diameter (jacket)                  | 4,1 mm   |
| Tolerance outer diameter (sheath)        | ±5%  |
| Material wire insulation                 | PP   |
| Amount wires                             | 3  |
| Outer diameter insulation                | 1,25 mm  |
| Outer diameter tolerance core insulation | ±5%  |
| Shore hardness wire insulation           | 70 ± 5 Shore D   |
| Ingredient freeness wire insulation      | lead-free, cadmium-free, CFC-free, halogen-free, silicone-free |
| Amount strands (wire)                    | 32   |
|  |  |



| Diameter of single wires                                | 0,1 mm   |
|---|--|
| Conductor crosssection (wire)                           | 0,25 mm²   |
| Material conductor wire                                 | Stranded copper wire, bare                           |
| Conductor type (wire)                                   | strand class 6                                       |
| Traversing distance (C-track)                           | 10 m @ 25 °C   horizontal                            |
| Current load capacity (standard)                        | to DIN VDE 0298-4                                    |
| Current load capacity min. wire                         | 4,5 A  |
| Electrical resistance line constant wire                | 79 Ω/km @ 20 °C                                      |
| Nominal voltage power AC max.                           | 300 V  |
| Power frequency withstand voltage power (wire - jacket) | 2,5 kV @ 60 s  |
| AC withstand voltage power (wire - wire)                | 2,5 kV @ 60 s  |
| Min. operating temperature (static)                     | -40 °C   |
| Max. operating temperature (fixed)                      | 80 °C / 90 °C @ 10000 h Operation                    |
| Operating temperature min. (dynamic)                    | -25 °C   |
| Operating temperature max. (dynamic)                    | 80 °C / 90 °C @ 10000 h Operation                    |
| UV resistance   | DIN EN ISO 4892-2 A                                  |
| Flame resistance  | UL 1581 § 1090   UL 1581 § 1100 FT2   IEC 60332-2-2  |
| chemical resistance                                     | Good, application-related testing                    |
| Gasoline resistance                                     | Good, application-related testing                    |
| Oil resistance  | Good, application-related testing   DIN EN 60811-404 |
| Bending radius (fixed)                                  | 5 x Outer diameter                                   |
| Bending radius (dynamic)                                | 10 x Outer diameter                                  |
| No. of torsion cycles                                   | 2 Mio.   |
| Torsion speed   | 35 cycles/min  |
| Torsion stress  | ± 180 °/m  |