

## M8 male 90° / M8 female 90° A-cod. snap-in LED

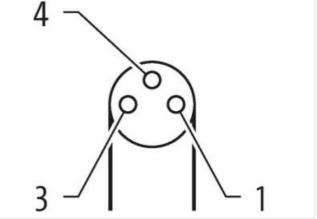
PVC 3x0.25 ye UL/CSA 1m

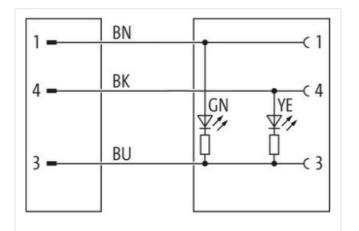
Male 90° – female 90° M8 (Snap In) – M8 (Snap In), 3-pole 2× LED (PNP), (NPN) on request Further cable lengths on request. Plastic housings with good resistance against chemicals and oils. The resistance to aggressive media should be individually tested for your application. Further details on request.

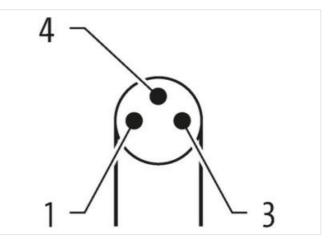
## Link to Product

Illustration





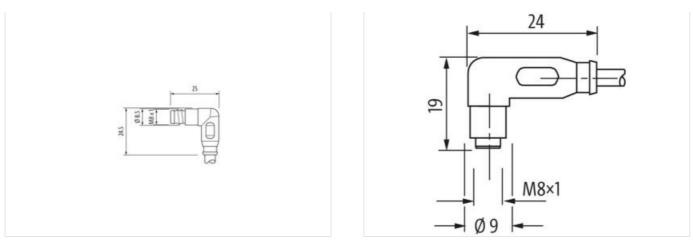




The information in this Product-PDF has been compiled with the utmost care. Liability for the correctness completeness and topicality of the information is restricted to gross negligence. Version: 2024-04-23

Murrelektronik GmbH | Falkenstraße 3 | 71570 Oppenweiler | Fon +49 (71 91) 47-0 | Fax +49 (71 91) 47-491000 | shop@murrelektronik.de | shop.murrelektronik.de





Product may differ from Image



Cable length	1 m
Side 1	
Thread	M8
suitable for corrugated tube (internal $\emptyset$ )	6,5 mm
Commercial data	
ECLASS-6.0	27061801
customs tariff number	85444290
Packaging unit	1
Electrical data   Supply	
Operating voltage DC	24 V
Operating voltage DC min.	18 V
Operating voltage DC max.	30 V
Operating voltage DC max. (UL-listed)	30 V
Current operating per contact max.	4 A
Diagnostics	
Status indication LED	green, yellow
Device protection   Electrical	
Degree of protection (EN IEC 60529)	IP65
Additional condition protection degree	inserted, locked
Pollution Degree	3
Rated surge voltage	0,8 kV
Material group (IEC 60664-1)	I
Mechanical data   Material data	
Material housing	PUR
Mechanical data   Mounting data	
Looking techniques	Snap In
Environmental characteristics   Climatic	c
Operating temperature min.	-25 °C
Operating temperature max.	85 °C
Additional condition temperature range	depending on cable quality
Conformity	
nation in this Product-PDF has been compiled with th	the utmost care.

The information in this Product-PDF has been compiled with the utmost care. Liability for the correctness completeness and topicality of the information is restricted to gross negligence. Version: 2024-04-23

Murrelektronik GmbH | Falkenstraße 3 | 71570 Oppenweiler | Fon +49 (71 91) 47-0 | Fax +49 (71 91) 47-491000 | shop@murrelektronik.de | shop.murrelektronik.de



Product standard DIN EN 61076-2-114 (M8) Installation | Cable Cable identification 010 Cable Type 1 Jacket Color yellow Type of Certificate cURus Amount stranding 1 Stranding 3 wires twisted wire arrangement brown, black, blue 29,37 g/m Cable weigth Material jacket PVC Shore hardness jacket 85 ± 5 Shore A Freedom from ingredients (jacket) lead-free, cadmium-free, CFC-free, silicone-free Outer-diameter (jacket) 4,5 mm Tolerance outer diameter (sheath) ±5% Material wire insulation PVC Amount wires 3 Outer diameter insulation 1,25 mm Outer diameter tolerance core insulation ±5% Shore hardness wire insulation 45 ± 5 Shore D Material properties wire insulation good machinability Ingredient freeness wire insulation lead-free, cadmium-free, CFC-free, silicone-free Amount strands (wire) 14 Diameter of single wires 0,15 mm Conductor crosssection (wire) 0,25 mm<sup>2</sup> Material conductor wire Stranded copper wire, bare Conductor type (wire) Strand class 5 Current load capacity (standard) to DIN VDE 0298-4 Current load capacity min. wire 4,5 A Electrical resistance line constant wire 79 Ω/km @ 20 °C Nominal voltage power AC max. 300 V Power frequency withstand voltage power 2 kV @ 60 s (wire - jacket) AC withstand voltage power (wire - wire) 2 kV @ 60 s Min. operating temperature (static) -30 °C 80 °C Max. operating temperature (fixed) Operating temperature min. (dynamic) -5 °C Operating temperature max. (dynamic) 80 °C Flame resistance UL 1581 § 1100 FT2 | IEC 60332-2-2 | UL 1581 § 1090 chemical resistance Good, application-related testing Gasoline resistance Good, application-related testing Oil resistance Good, application-related testing | DIN EN 60811-404 Bending radius (fixed) 5 x Outer diameter Bending radius (dynamic) 10 x Outer diameter

The information in this Product-PDF has been compiled with the utmost care. Liability for the correctness completeness and topicality of the information is restricted to gross negligence. Version: 2024-04-23

Murrelektronik GmbH | Falkenstraße 3 | 71570 Oppenweiler | Fon +49 (71 91) 47-0 | Fax +49 (71 91) 47-491000 | shop@murrelektronik.de | shop.murrelektronik.de