

## M8 male $0^{\circ}$ / M8 female $90^{\circ}$ A-cod. snap-in LED

PVC 3x0.25 ye UL/CSA 1.5m


Male straight – female 90°
M8 (Snap In) – M8 (Snap In), 3-pole
2× LED (PNP), (NPN) on request
Further cable lengths on request.

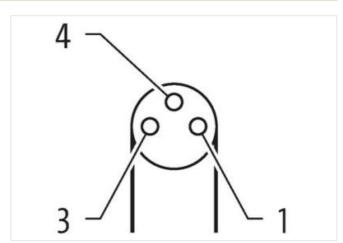
Plastic housings with good resistance against chemicals and oils.

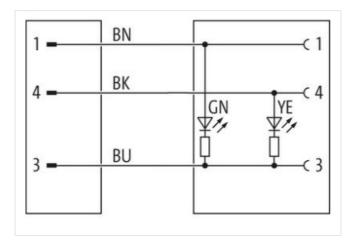
The resistance to aggressive media should be individually tested for your application. Further details on request.

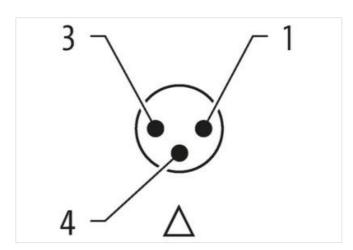
## **Link to Product**

## Illustration



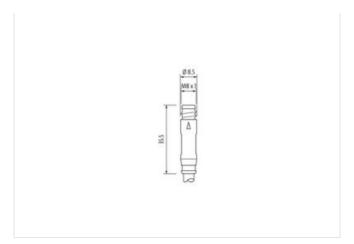


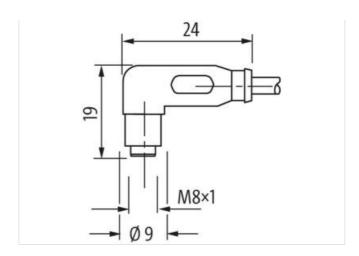






stay connected





Product may differ from Image











| Cable length   | 1,5 m                      |
|--|----------------------------|
| Side 1   |                            |
| Thread   | M8                         |
| suitable for corrugated tube (internal $\emptyset$ ) | 6,5 mm                     |
| Commercial data                                      |                            |
| ECLASS-6.0   | 27061801                   |
| customs tariff number                                | 85444290                   |
| Packaging unit                                       | 1                          |
| Electrical data   Supply                             |                            |
| Operating voltage DC                                 | 24 V                       |
| Operating voltage DC min.                            | 18 V                       |
| Operating voltage DC max.                            | 30 V                       |
| Operating voltage DC max. (UL-listed)                | 30 V                       |
| Current operating per contact max.                   | 4 A                        |
| Diagnostics  |                            |
| Status indication LED                                | green, yellow              |
| Device protection   Electrical                       |                            |
| Degree of protection (EN IEC 60529)                  | IP65                       |
| Additional condition protection degree               | inserted, locked           |
| Pollution Degree                                     | 3                          |
| Rated surge voltage                                  | 0,8 kV                     |
| Material group (IEC 60664-1)                         | I                          |
| Mechanical data   Material data                      |                            |
| Material housing                                     | PUR                        |
| Mechanical data   Mounting data                      |                            |
| Looking techniques                                   | Snap In                    |
| Environmental characteristics   Climatic             | •                          |
| Operating temperature min.                           | -25 °C                     |
| Operating temperature max.                           | 85 °C                      |
| Additional condition temperature range               | depending on cable quality |
| Conformity   |                            |

The information in this Product-PDF has been compiled with the utmost care. Liability for the correctness completeness and topicality of the information is restricted to gross negligence. Version: 2024-04-26

Product standard



DIN EN 61076-2-114 (M8)

| r roddet standard                                       | DIN LN 01070-2-114 (NIO)                             |
|---|--|
| Installation   Cable                                    |  |
| Cable identification                                    | 010  |
| Cable Type  | 1  |
| Jacket Color  | yellow   |
| Type of Certificate                                     | cURus  |
| Amount stranding  | 1  |
| Stranding   | 3 wires twisted                                      |
| wire arrangement  | brown, black, blue                                   |
| Cable weigth  | 29,37 g/m  |
| Material jacket   | PVC  |
| Shore hardness jacket                                   | 85 ± 5 Shore A                                       |
| Freedom from ingredients (jacket)                       | lead-free, cadmium-free, CFC-free, silicone-free     |
| Outer-diameter (jacket)                                 | 4,5 mm   |
| Tolerance outer diameter (sheath)                       | ±5%  |
| Material wire insulation                                | PVC  |
| Amount wires  | 3  |
| Outer diameter insulation                               | 1,25 mm  |
| Outer diameter tolerance core insulation                | ±5%  |
| Shore hardness wire insulation                          | 45 ± 5 Shore D                                       |
| Material properties wire insulation                     | good machinability                                   |
| Ingredient freeness wire insulation                     | lead-free, cadmium-free, CFC-free, silicone-free     |
| Amount strands (wire)                                   | 14   |
| Diameter of single wires                                | 0,15 mm  |
| Conductor crosssection (wire)                           | 0,25 mm <sup>2</sup>                                 |
| Material conductor wire                                 | Stranded copper wire, bare                           |
| Conductor type (wire)                                   | Strand class 5                                       |
| Current load capacity (standard)                        | to DIN VDE 0298-4                                    |
| Current load capacity min. wire                         | 4,5 A  |
| Electrical resistance line constant wire                | 79 Ω/km @ 20 °C                                      |
| Nominal voltage power AC max.                           | 300 V  |
| Power frequency withstand voltage power (wire - jacket) | 2 kV @ 60 s  |
| AC withstand voltage power (wire - wire)                | 2 kV @ 60 s  |
| Min. operating temperature (static)                     | -30 °C   |
| Max. operating temperature (fixed)                      | 80 °C  |
| Operating temperature min. (dynamic)                    | -5 °C  |
| Operating temperature max. (dynamic)                    | 80 °C  |
| Flame resistance  | UL 1581 § 1100 FT2   IEC 60332-2-2   UL 1581 § 1090  |
| chemical resistance                                     | Good, application-related testing                    |
| Gasoline resistance                                     | Good, application-related testing                    |
| Oil resistance  | Good, application-related testing   DIN EN 60811-404 |
| Bending radius (fixed)                                  | 5 x Outer diameter                                   |
| Bending radius (dynamic)                                | 10 x Outer diameter                                  |