

7/8" female recept. front

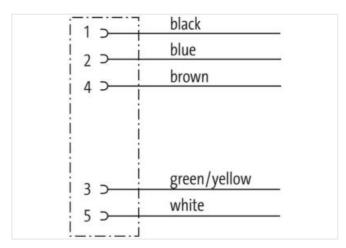
Wires 5x0.75 0.2m

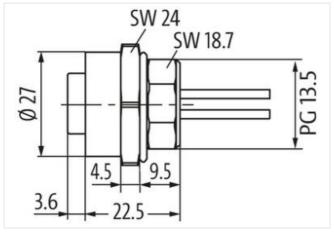
Flange female 7/8" (5-pole) with multi-strand wire

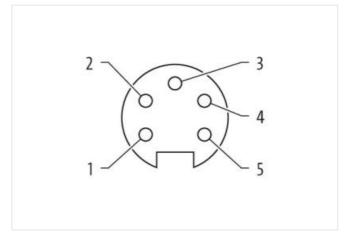
Link to Product

Illustration









Cable length	0,2 m	
Side 1		
Tightening torque	1,5 Nm	
Coating contact	gold plated	
Family construction form	7/8"	
Thread	7/8"	
Material contact	Brass	
Width across flats	SW24	
Commercial data		
ECLASS-6.0	27279218	



stay connected

ECLASS-6.1	27279220
ECLASS-7.0	27440103
ECLASS-7.0	
ECLASS-9.0	27440103
ECLASS-9.0 ECLASS-10.1	27440103
ECLASS-10.1	27440103 27440103
ECLASS-11.1	
ETIM-5.0	27440103 EC001855
	85444290
customs tariff number	
GTIN Packaging weit	4048879134644
Packaging unit	1
Electrical data Supply	
Operating voltage AC max.	600 V
Operating voltage DC max.	600 V
Current operating per contact max.	6 A
Device protection Electrical	
Degree of protection (EN IEC 60529)	IP68
Additional condition protection degree	inserted, screwed
Rated surge voltage	4 kV
Material group (IEC 60664-1)	III
	111
Mechanical data Material data	
Coating housing	nickel plated
Material housing	Zinc die-casting
Mechanical data Mounting data	
Mounting method	inserted, screwed, Shaking protection
Environmental characteristics Climatic	
Operating temperature min.	-25 °C
Operating temperature max.	85 °C
Additional condition temperature range	depending on cable quality
Important installation notes	
Note on strain relief	Protect the connectors by suitable measures from mechanical loads, e.g. by the usage of cable ties.
Note on strain relief	Attention: Observe the permissible bending radii when laying cables, as the IP protection class can be
Note on bending radius	endangered by excessive bending forces.
Installation Cable	
Cable identification	978
Cable identification	
Cable identification wire arrangement	978 brown, white, blue, black, green-yellow PVC
Cable identification	brown, white, blue, black, green-yellow
Cable identification wire arrangement Material wire insulation	brown, white, blue, black, green-yellow PVC
Cable identification wire arrangement Material wire insulation Amount wires	brown, white, blue, black, green-yellow PVC 5
Cable identification wire arrangement Material wire insulation Amount wires Outer diameter insulation	brown, white, blue, black, green-yellow PVC 5 3,1 mm
Cable identification wire arrangement Material wire insulation Amount wires Outer diameter insulation Outer diameter tolerance core insulation	brown, white, blue, black, green-yellow PVC 5 3,1 mm ± 5 %
Cable identification wire arrangement Material wire insulation Amount wires Outer diameter insulation Outer diameter tolerance core insulation Conductor crosssection (wire)	brown, white, blue, black, green-yellow PVC 5 3,1 mm ± 5 % 0,75 mm²
Cable identification wire arrangement Material wire insulation Amount wires Outer diameter insulation Outer diameter tolerance core insulation Conductor crosssection (wire) Min. operating temperature (static) Max. operating temperature (fixed)	brown, white, blue, black, green-yellow PVC 5 3,1 mm ± 5 % 0,75 mm² -25 °C
Cable identification wire arrangement Material wire insulation Amount wires Outer diameter insulation Outer diameter tolerance core insulation Conductor crosssection (wire) Min. operating temperature (static) Max. operating temperature (fixed) Operating temperature min. (dynamic)	brown, white, blue, black, green-yellow PVC 5 3,1 mm ± 5 % 0,75 mm² -25 °C 85 °C
Cable identification wire arrangement Material wire insulation Amount wires Outer diameter insulation Outer diameter tolerance core insulation Conductor crosssection (wire) Min. operating temperature (static) Max. operating temperature (fixed)	brown, white, blue, black, green-yellow PVC 5 3,1 mm ± 5 % 0,75 mm² -25 °C 85 °C -10 °C 50 °C
Cable identification wire arrangement Material wire insulation Amount wires Outer diameter insulation Outer diameter tolerance core insulation Conductor crosssection (wire) Min. operating temperature (static) Max. operating temperature (fixed) Operating temperature min. (dynamic) Operating temperature max. (dynamic) Flame resistance	brown, white, blue, black, green-yellow PVC 5 3,1 mm ± 5 % 0,75 mm² -25 °C 85 °C -10 °C 50 °C IEC 60332-2-2 UL 1581 § 1090 UL 1581 § 1100 FT2
Cable identification wire arrangement Material wire insulation Amount wires Outer diameter insulation Outer diameter tolerance core insulation Conductor crosssection (wire) Min. operating temperature (static) Max. operating temperature (fixed) Operating temperature min. (dynamic) Operating temperature max. (dynamic) Flame resistance chemical resistance	brown, white, blue, black, green-yellow PVC 5 3,1 mm ± 5 % 0,75 mm² -25 °C 85 °C -10 °C 50 °C IEC 60332-2-2 UL 1581 § 1090 UL 1581 § 1100 FT2 Good, application-related testing
Cable identification wire arrangement Material wire insulation Amount wires Outer diameter insulation Outer diameter tolerance core insulation Conductor crosssection (wire) Min. operating temperature (static) Max. operating temperature (fixed) Operating temperature min. (dynamic) Operating temperature max. (dynamic) Flame resistance	brown, white, blue, black, green-yellow PVC 5 3,1 mm ± 5 % 0,75 mm² -25 °C 85 °C -10 °C 50 °C IEC 60332-2-2 UL 1581 § 1090 UL 1581 § 1100 FT2