

M12 fem. recept. D-cod. rear/RJ45 male 0° shielded

PUR 1x4xAWG22 shielded gn UL/CSA+drag ch. 0.8m

Product fulfills requirements according to UN/ECE R118

Ethernet CAT5

Plastic housings with good resistance against chemicals and oils.

Flange female straight - male straight

M12 - RJ45, 4-pole

D-coded

shielded

8-pole partly used


Rear mounting

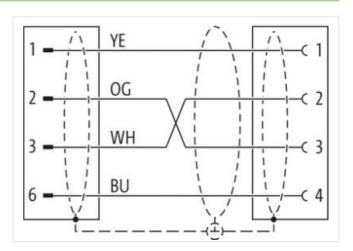
Transmission properties with channel transmission up to 100 m

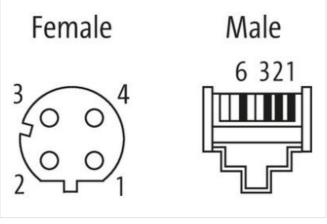
Further cable lengths on request.

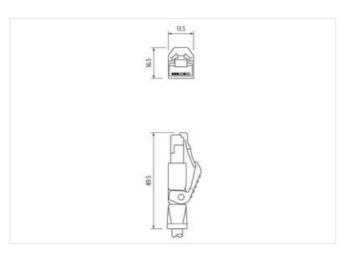
Link to Product

Illustration









Product may differ from Image











stay connected

Cable length	0,8 m	
Side 1		
Tightening torque	0,6 Nm	
Family construction form	M12	
Thread	M12 x 1	
suitable for corrugated tube (internal Ø)	10 mm	
Coding	D	
Material	PUR	
Degree of protection (EN IEC 60529)	IP67	
Side 2		
Coating head	nickel plated	
Family construction form	RJ45	
Material	Brass	
Degree of protection (EN IEC 60529)	IP20	
Commercial data		
ECLASS-6.0	27061801	
ECLASS-6.1	27279220	
ECLASS-7.0	27440103	
ECLASS-8.0	27440103	
ECLASS-9.0	27440103	
ECLASS-10.1	27440103	
ECLASS-11.1	27440103	
ECLASS-12.0	27440103	
ETIM-5.0	EC002599	
customs tariff number	85444290	
GTIN	4048879532518	
Packaging unit	1	
Electrical data Supply		
Operating voltage DC max.	60 V	
Operating voltage DC max. (UL-listed)	30 V	
Current operating per contact max.	1,5 A	
Industrial communication		
Transfer parameters	CAT5, Class D (ISO/IEC 11801:2002), (EN 50173-1)	
Data transmission rate max.	100 MBit/s	
Industrial communication Ethernet functionality		
duplex	Full duplex	
Installation Connection		
Mounting set	M16 x 1.5	
Family construction form	M12	
Width across flats	SW19	
Device protection Electrical		
Protection NEMA	3, 4, 6P	
Pollution Degree	3	
Rated surge voltage	1 kV	
Material group (IEC 60664-1)	ı	
Mechanical data Material data		
Coating locking	nickel plated	
Locking material	Brass	
Mechanical data Mounting data		
Mounting method	inserted, screwed	

The information in this Product-PDF has been compiled with the utmost care. Liability for the correctness completeness and topicality of the information is restricted to gross negligence. Version: 2024-05-13



stay connected

perating temperature max.	85 °C
additional condition temperature range	depending on cable quality
Important installation notes	
lote on strain relief	Protect the connectors by suitable measures from mechanical leads, e.g. by the usage of cable ties
lote on strain reliei	Protect the connectors by suitable measures from mechanical loads, e.g. by the usage of cable ties. Attention: Observe the permissible bending radii when laying cables, as the IP protection class can be
lote on bending radius	endangered by excessive bending forces.
Conformity	
Product standard	DIN EN 61076-2-101 (M12)
Approvals	
JL 50E	yes
Installation Cable	
·	796
Cable identification acket Color	green
ype of Certificate	cURus
mount stranding	1
Stranding	4 wires around Core filler twisted
Cable shielding (type)	copper braid, tinned
Cable shielding (type) Cable shielding (coverage)	copper braid, tinned 85 %
anding	Fleece, Foil
iller	
	yes
vire arrangement	white, yellow, blue, orange
raversing distance (C-track)	5 m @ 25 °C
ravel speed (C-track)	3 Mio. @ 25 °C
Cable weigth	69,3 g/m PUR
Material jacket Shore hardness jacket	89 Shore A
reedom from ingredients (jacket)	
	lead-free, cadmium-free, CFC-free, halogen-free, silicone-free
ravel speed (C-track) Outer-diameter (jacket)	3,3 m/s @ 25 °C 6.7 mm
· · · · · · · · · · · · · · · · · · ·	·
olerance outer diameter (sheath)	± 5 %
Material inner jacket	FRNC
Color (inner jacket)	natur
Material wire insulation	PE 4
mount wires	
Outer diameter insulation Outer diameter tolerance core insulation	1,4 mm
Shore hardness wire insulation	± 5 % 65 Shore D
ngredient freeness wire insulation mount strands (wire)	lead-free, CFC-free, halogen-free 7
Diameter of single wires	22 AWG
	22 AWG
Conductor crosssection (wire) Material conductor wire	Stranded copper wire, bare
	Stranded copper wire, bare 5000 MΩ × km
oop resistance	
Iominal voltage AC max.	300 V
Current load capacity (standard)	to DIN VDE 0298-4
Current load capacity min. wire	4,8 A
Characteristic impedance	100 Ω ± 15 % @ 100 MHz 55 Ω/km @ 20 °C
lectrical resistance line constant wire	



Power frequency withstand voltage (wire - jacket)	2 kV @ 60 s
AC withstand voltage (wire - shield)	2 kV @ 60 s
Min. operating temperature (static)	-40 °C
Max. operating temperature (fixed)	80 °C
Operating temperature min. (dynamic)	-30 °C
Operating temperature max. (dynamic)	70 °C
Flame resistance	IEC 60332-2-2 UL 1581 § 1090 UL 1581 § 1100 FT2
chemical resistance	Good, application-related testing
Gasoline resistance	Good, application-related testing
Oil resistance	DIN EN 60811-404 Good, application-related testing
Bending radius (fixed)	5 x Outer diameter
Bending radius (dynamic)	12 x Outer diameter
No. of torsion cycles	1 Mio. 25 °C
Torsion stress	± 180 °/m