

## M12 male 0° / M12 female 0° D-cod. shielded

PUR 1x4xAWG22 shielded gn UL/CSA+drag ch. 3.8m

Product fulfills requirements according to UN/ECE R118 **Ethernet CAT5** Male straight - female straight M12 - M12, 4-pole D-coded

shielded


Further cable lengths on request.

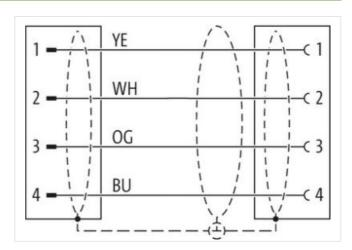
Plastic housings with good resistance against chemicals and oils.

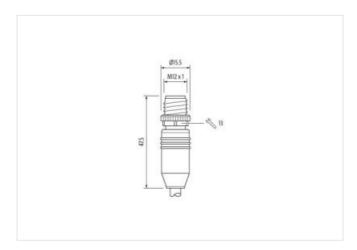
The resistance to aggressive media should be individually tested for your application. Further details on request.

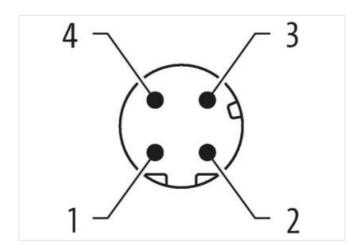
## **Link to Product**

## Illustration



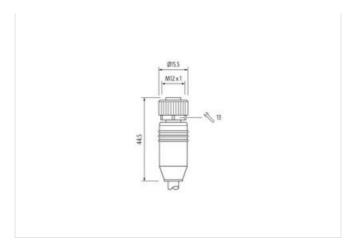


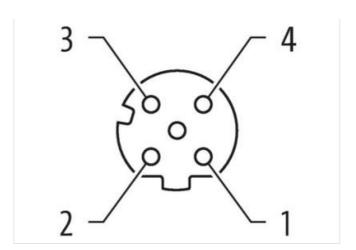






stay connected





Product may differ from Image



Cable length





3,8 m





Side 1	
Tightening torque	0,6 Nm
Mounting method	inserted, screwed
Family construction form	M12
Thread	M12 x 1
Cable outlet	straight
Coding	D
Material	PUR
No. of poles	4
Width across flats	SW13
Side 2	
Tightening torque	0,6 Nm
Mounting method	inserted, screwed
Family construction form	M12
Thread	M12 x 1
Cable outlet	straight
Coding	D
Material	PUR
No. of poles	4
Width across flats	SW13
Commercial data	
ECLASS-6.0	27061801
ECLASS-6.1	27060307
ECLASS-7.0	27060307
ECLASS-8.0	27060307
ECLASS-9.0	27060307
ECLASS-10.1	27060307
ECLASS-11.1	27060307
ECLASS-12.0	27060307
ETIM-5.0	EC002599
customs tariff number	85444290
GTIN	4048879655316

The information in this Product-PDF has been compiled with the utmost care. Liability for the correctness completeness and topicality of the information is restricted to gross negligence. Version: 2024-05-20



stay connected

Packaging unit	1
Electrical data   Supply	
Operating voltage DC max.	60 V
Current operating per contact max.	1,5 A
Industrial communication	
Transfer parameters	CAT5, Class D (ISO/IEC 11801:2002), (EN 50173-1)
Data transmission rate max.	100 MBit/s
Industrial communication   Ethernet fur	
duplex	Full duplex
Device protection   Electrical	
Degree of protection (EN IEC 60529)	IP65, IP67, IP66K
Additional condition protection degree	inserted, screwed
Pollution Degree	3
Rated surge voltage	1,5 kV
Material group (IEC 60664-1)	I .
Mechanical data	
Contour for corrugated hose	without
	William
Mechanical data   Material data	
Coating locking	Nickeled
Locking material	Zinc die-casting
Mechanical data   Mounting data	
Mounting method	inserted, screwed, Shaking protection
Environmental characteristics   Climati	c .
Operating temperature min.	-25 °C
Operating temperature max.	85 °C
Additional condition temperature range	depending on cable quality
Important installation notes	
Note on strain relief	Protect the connectors by suitable measures from mechanical loads, e.g. by the usage of cable ties.
Note on bending radius	Attention: Observe the permissible bending radii when laying cables, as the IP protection class can be endangered by excessive bending forces.
	endangered by excessive bending forces.
Conformity	
Product standard	DIN EN 61076-2-101 (M12)
Installation   Cable	
Cable identification	796
Jacket Color	green
Type of Certificate	cURus
Amount stranding	1
Stranding	4 wires around Core filler twisted
Cable shielding (type)	copper braid, tinned
Cable shielding (coverage)	85 %
Banding	Fleece, Foil
Filler	yes
wire arrangement	white, yellow, blue, orange
Cable weigth	69,3 g/m
Material jacket	PUR
Shore hardness jacket	89 Shore A
Freedom from ingredients (jacket)	lead-free, cadmium-free, CFC-free, halogen-free, silicone-free
Outer-diameter (jacket)	6,7 mm
Tolerance outer diameter (sheath)	± 5 %
Material inner jacket	FRNC



Color (inner jacket)	natur
Material wire insulation	PE
Amount wires	4
Outer diameter insulation	1,4 mm
Outer diameter tolerance core insulation	±5%
Shore hardness wire insulation	65 Shore D
Ingredient freeness wire insulation	lead-free, CFC-free, halogen-free
Amount strands (wire)	7
Diameter of single wires	22 AWG
Conductor crosssection (wire)	22 AWG
Material conductor wire	Stranded copper wire, bare
Traversing distance (C-track)	5 m @ 25 °C
Travel speed (C-track)	3 Mio. @ 25 °C
Travel speed (C-track)	3,3 m/s @ 25 °C
Nominal voltage AC max.	300 V
Current load capacity (standard)	to DIN VDE 0298-4
Current load capacity min. wire	4,8 A
Characteristic impedance	100 Ω ± 15 % @ 100 MHz
Electrical resistance line constant wire	55 Ω/km @ 20 °C
Electrical resistance line constant wire  AC withstand voltage (wire - wire)	55 Ω/km @ 20 °C 2 kV @ 60 s
AC withstand voltage (wire - wire)	2 kV @ 60 s
AC withstand voltage (wire - wire)  Electrical capacity line constant (wire - wire)  Power frequency withstand voltage (wire -	2 kV @ 60 s 50000 pF/km
AC withstand voltage (wire - wire)  Electrical capacity line constant (wire - wire)  Power frequency withstand voltage (wire - jacket)	2 kV @ 60 s 50000 pF/km 2 kV @ 60 s
AC withstand voltage (wire - wire)  Electrical capacity line constant (wire - wire)  Power frequency withstand voltage (wire - jacket)  AC withstand voltage (wire - shield)	2 kV @ 60 s 50000 pF/km 2 kV @ 60 s 2 kV @ 60 s
AC withstand voltage (wire - wire)  Electrical capacity line constant (wire - wire)  Power frequency withstand voltage (wire - jacket)  AC withstand voltage (wire - shield)  Loop resistance	2 kV @ 60 s 50000 pF/km 2 kV @ 60 s 2 kV @ 60 s 5000 MΩ × km
AC withstand voltage (wire - wire)  Electrical capacity line constant (wire - wire)  Power frequency withstand voltage (wire - jacket)  AC withstand voltage (wire - shield)  Loop resistance  Min. operating temperature (static)	2 kV @ 60 s  50000 pF/km  2 kV @ 60 s  2 kV @ 60 s  5000 MΩ × km  -40 °C
AC withstand voltage (wire - wire)  Electrical capacity line constant (wire - wire)  Power frequency withstand voltage (wire - jacket)  AC withstand voltage (wire - shield)  Loop resistance  Min. operating temperature (static)  Max. operating temperature (fixed)	2 kV @ 60 s  50000 pF/km  2 kV @ 60 s  2 kV @ 60 s  5000 MΩ × km  -40 °C  80 °C
AC withstand voltage (wire - wire)  Electrical capacity line constant (wire - wire)  Power frequency withstand voltage (wire - jacket)  AC withstand voltage (wire - shield)  Loop resistance  Min. operating temperature (static)  Max. operating temperature (fixed)  Operating temperature min. (dynamic)	2 kV @ 60 s 50000 pF/km  2 kV @ 60 s  2 kV @ 60 s  5000 MΩ × km  -40 °C  80 °C  -30 °C
AC withstand voltage (wire - wire)  Electrical capacity line constant (wire - wire)  Power frequency withstand voltage (wire - jacket)  AC withstand voltage (wire - shield)  Loop resistance  Min. operating temperature (static)  Max. operating temperature (fixed)  Operating temperature min. (dynamic)  Operating temperature max. (dynamic)	2 kV @ 60 s  50000 pF/km  2 kV @ 60 s  2 kV @ 60 s  5000 MΩ × km  -40 °C  80 °C  -30 °C  70 °C
AC withstand voltage (wire - wire)  Electrical capacity line constant (wire - wire)  Power frequency withstand voltage (wire - jacket)  AC withstand voltage (wire - shield)  Loop resistance  Min. operating temperature (static)  Max. operating temperature (fixed)  Operating temperature min. (dynamic)  Operating temperature max. (dynamic)  Flame resistance	2 kV @ 60 s  50000 pF/km  2 kV @ 60 s  2 kV @ 60 s  5000 MΩ × km  -40 °C  80 °C  -30 °C  70 °C  IEC 60332-2-2   UL 1581 § 1090   UL 1581 § 1100 FT2
AC withstand voltage (wire - wire)  Electrical capacity line constant (wire - wire)  Power frequency withstand voltage (wire - jacket)  AC withstand voltage (wire - shield)  Loop resistance  Min. operating temperature (static)  Max. operating temperature (fixed)  Operating temperature min. (dynamic)  Operating temperature max. (dynamic)  Flame resistance  chemical resistance	2 kV @ 60 s  50000 pF/km  2 kV @ 60 s  2 kV @ 60 s  5000 MΩ × km  -40 °C  80 °C  -30 °C  70 °C  IEC 60332-2-2   UL 1581 § 1090   UL 1581 § 1100 FT2  Good, application-related testing
AC withstand voltage (wire - wire)  Electrical capacity line constant (wire - wire)  Power frequency withstand voltage (wire - jacket)  AC withstand voltage (wire - shield)  Loop resistance  Min. operating temperature (static)  Max. operating temperature (fixed)  Operating temperature min. (dynamic)  Operating temperature max. (dynamic)  Flame resistance  chemical resistance  Gasoline resistance	2 kV @ 60 s  50000 pF/km  2 kV @ 60 s  2 kV @ 60 s  5000 MΩ × km  -40 °C  80 °C  -30 °C  70 °C  IEC 60332-2-2   UL 1581 § 1090   UL 1581 § 1100 FT2  Good, application-related testing  Good, application-related testing
AC withstand voltage (wire - wire)  Electrical capacity line constant (wire - wire)  Power frequency withstand voltage (wire - jacket)  AC withstand voltage (wire - shield)  Loop resistance  Min. operating temperature (static)  Max. operating temperature (fixed)  Operating temperature min. (dynamic)  Flame resistance  chemical resistance  Gasoline resistance  Oil resistance	2 kV @ 60 s  50000 pF/km  2 kV @ 60 s  2 kV @ 60 s  5000 MΩ × km  -40 °C  80 °C  -30 °C  70 °C  IEC 60332-2-2   UL 1581 § 1090   UL 1581 § 1100 FT2  Good, application-related testing  Good, application-related testing  DIN EN 60811-404   Good, application-related testing
AC withstand voltage (wire - wire)  Electrical capacity line constant (wire - wire)  Power frequency withstand voltage (wire - jacket)  AC withstand voltage (wire - shield)  Loop resistance  Min. operating temperature (static)  Max. operating temperature (fixed)  Operating temperature min. (dynamic)  Operating temperature max. (dynamic)  Flame resistance  chemical resistance  Gasoline resistance  Oil resistance  Bending radius (fixed)	2 kV @ 60 s  2 kV @ 60 s  2 kV @ 60 s  5000 MΩ × km  -40 °C  80 °C  -30 °C  70 °C  IEC 60332-2-2   UL 1581 § 1090   UL 1581 § 1100 FT2  Good, application-related testing  Good, application-related testing  DIN EN 60811-404   Good, application-related testing  5 x Outer diameter