

## M12 MALE ON TOP OF MSUD VALVE PLUG FORM B 10 MM

Form B (10 mm) – M12, connector top entry 24 V AC ±20% / DC ±25% LED and suppression 3-pole

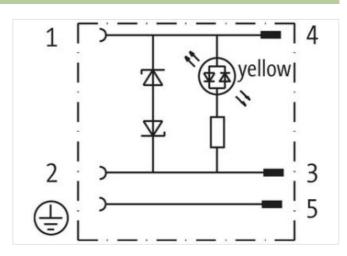
Plastic housings with good resistance against chemicals and oils.

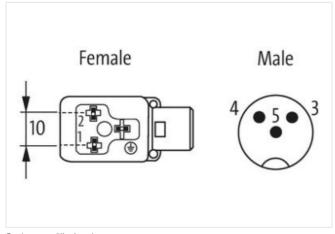
The resistance to aggressive media should be individually tested for your application. Further details on request.

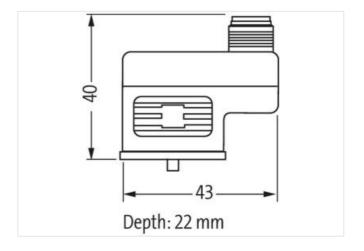
## **Link to Product**

## Illustration









Product may differ from Image



Side 1		
Tightening torque	0,4 Nm	
Family construction form	MSUD	
Side 2		
Tightening torque	0,6 Nm	
Family construction form	M12	



stay connected

Commercial data		
ECLASS-6.0	27143423	
ECLASS-6.1	27279221	
ECLASS-7.0	27440104	
ECLASS-8.0	27440104	
ECLASS-9.0	27440106	
ECLASS-10.1	27440106	
ECLASS-11.1	27440106	
ECLASS-12.0	27440106	
ETIM-5.0	EC001855	
customs tariff number	85366990	
GTIN	4048879143479	
Packaging unit	1	
Electrical data   Supply		
Operating voltage AC	24 V	
Operating voltage AC min.	19,2 V	
Operating voltage AC max.	28,8 V	
Operating voltage DC	24 V	
Operating voltage DC min.	18 V	
Operating voltage DC max.	30 V	
Current operating per contact max.	4 A	
Installation   Connection		
Mounting set	M3	
Installation   Pin assignment		
No. of poles	2 + PE	
Device protection   Electrical		
Degree of protection (EN IEC 60529)	IP67	
Additional condition protection degree	inserted, screwed	
Rated surge voltage	0,8 kV	
Environmental characteristics   Climatic	c	
Operating temperature min.	-25 °C	
Operating temperature max.	85 °C	
Important installation notes		
Note on strain relief	Protect the connectors by suitable measures from mechanical loads, e.g. by the usage of cable ties.	
Note on bending radius	<b>Attention:</b> Observe the permissible bending radii when laying cables, as the IP protection class can be endangered by excessive bending forces.	