

M12 male 0° A-cod. / MSUD valve plug C-8mm

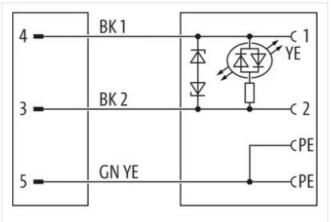
PUR 3x0.75 bk UL/CSA 0.6m

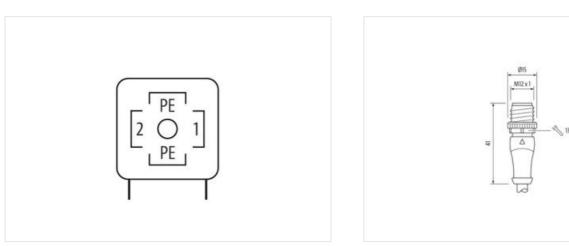
Form C (8 mm) – M12, male straight 24 V AC ±20% / DC ±25% LED and suppression Further cable lengths on request. Plastic housings with good resistance against chemicals and oils. The resistance to aggressive media should be individually tested for your application. Further details on request.

Link to Product



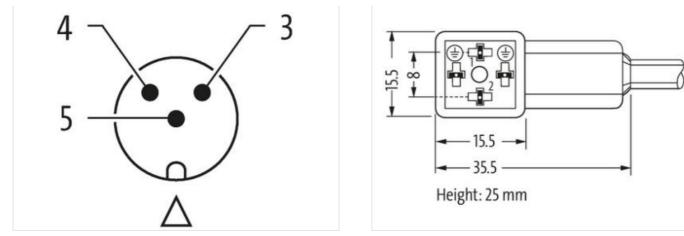






The information in this Product-PDF has been compiled with the utmost care. Liability for the correctness completeness and topicality of the information is restricted to gross negligence. Version: 2024-05-10





Product may differ from Image



Cable length	0,6 m
Side 1	
Tightening torque	0,6 Nm
Mounting method	inserted, screwed
Family construction form	M12
Thread	M12 x 1
suitable for corrugated tube (internal \emptyset)	10 mm
Coding	A
No. of poles	3
Width across flats	SW13
Degree of protection (EN IEC 60529)	IP67
Side 2	
Tightening torque	0,4 Nm
Family construction form	MSUD C
Thread	M2.5
No. of poles	4
Degree of protection (EN IEC 60529)	IP67
Commercial data	
ECLASS-6.0	27279218
ECLASS-6.1	27279218
ECLASS-7.0	27279218
ECLASS-8.0	27279218
ECLASS-9.0	27060312
ECLASS-10.1	27060312
ECLASS-11.1	27060312
ECLASS-12.0	27060312
ETIM-5.0	EC001855
customs tariff number	85444290
GTIN	4048879145787
Packaging unit	1
Electrical data	
Capacity CX	20 ms

The information in this Product-PDF has been compiled with the utmost care. Liability for the correctness completeness and topicality of the information is restricted to gross negligence. Version: 2024-05-10



Electrical data | Supply

Operating voltage AC94 VOperating voltage AC max.192 VaOperating voltage AC max.28 VOperating voltage AC max.20 VOperating voltage AC max.30 VCator Bay Voltage BC max.30 VCator Bay Voltage Bay Compatibility AC max.18 VOperating voltage AC max.30 VCator Bay Voltage Bay Compatibility AA18 VOperating voltage max.4 ADescreption Descreption Bay Compatibility AA198 Voltage Compatibility AAOperating voltage max.4 ADescreption Descreption Descreption Compatibility AC198 Voltage Compatibility ACAddonal condition Descreption Descreption Control Compatibility AC198 Voltage Compatibility ACAddonal condition Descreption Control Compatibility AC100 Voltage Compatibility ACCator Descreption Control Compatibility AC100 Voltage Compatibility ACCator Descreption Control Compatibility AC100 Voltage Compatibility ACCator Descreption Control Compatibility AC20	Electrical data Supply	
Operating writinge AC max. 28.8 V Operating writinge DC 24 V Operating writinge DC min. 30 V Cut of park vritinge max. 55 V Current operating par contact max. 4 A Diagnostics Status indication LED Status indication LED yellow Devicing participation of the participat	Operating voltage AC	24 V
Operating voltage DC 24 V Operating voltage DC max. 30 V Call-oft peak voltage max. 55 V Carlot operating voltage DC max. 4 A Diagnostics Status findcation LD yelow Device protection Electrical A Additional condition protection degree inserted, screwed Poliation Dagree 3 Rand Surge Voltage 0.8 kV Material group IEC 6096-11 1 Additional condition protection degree 3. Rand Surge Voltage 0.8 kV Material group IEC 6096-11 1 Additional suppressor 2. Doube Metherial problem Deak Material housing Bask. Material housing Plastic Loading material Zon dia casting Metherial data Departing working. Operating working Content working. -95 °C Operating temporature max. 85 °C <td>Operating voltage AC min.</td> <td>19,2 V</td>	Operating voltage AC min.	19,2 V
Operating voltage DC min. 18 Y Operating voltage DC max. 30 V Cuit off geak voltage max. 55 V Current operating per contrait max. 4 A Diagnostics Status indication LED Status indication LED yellow Device protection Electrical Additional condition protection degree Additional condition protection degree 3 Rated suppressor 2-Diode Mechanical data Mounting data Consent degree Cathing on condition data Consent degree Cathing condition data Consent degree Cathing condition Machanical data Mounting data Material prove (PC 60684-1) I Cathing condition Back Material housing Plastics Cathing condition Condition data Material prove (PC 60684-1) In diserted, screwed Environmentic characteristics Climatic Zindic Cathing condition consects by suitable measures from michinal loads, e.g. by the usage of cable tise. Mounting method Inserted, screwed Environmental tremature max. 85 °C <t< td=""><td>Operating voltage AC max.</td><td>28,8 V</td></t<>	Operating voltage AC max.	28,8 V
Operating voltage DC max. 30 V Cat of the peak voltage max. 55 V Cat. of the peak voltage max. 4 A Diagnostics Status indication LED Status indication LED yellow Device protection [Electrical Additional constition protection degree Additional constition protection degree inserted, screwed Pollution Degree 3 Rated surge voltage 0,8 kV Material group (EC 60684-1) 1 Additional suppressor Z. Diode Mechanical data Material data Conting Coaling looking Nickeled Coder, housing Diack Material rescue voltage des Co Material rescue voltage des Co Material rescue voltage Z. Diode Material rescue voltage	Operating voltage DC	24 V
Cut-off peak voltage max. 55 V Carrent operating per contact max. 4 A Device protection Electrical Status indication LED yellow Device protection Electrical Additional consulton protection degree 3 Rated surge vitage 0.8 kV Material group (EC 60684-1) 1 Additional consulton 2 Diode Mechanical data Material data 1 Conting locking Nickelind Color housing Diack Material group (EC 60684-1) 1 Additional consulton 2 Diode Mechanical data Material data 1 Color housing Diack Material diversition 2 Diode Material housing Plastic Locking material 2 Diode de- casting Mechanical data Mounting data Encode- casting Mounting method inserted, sorewed Environmental characteristics Clinatio 25 °G Operating temperature min. 26 °G Device th	Operating voltage DC min.	18 V
Current sparaling per contact max. 4 A Disposition Status indication LED Status indication LED yellow Device protection [Electrical Additional condition protection degree Additional condition protection degree 3 Ratef surge voltage 0.8 kV Material group (EC 60664-1) 1 Additional suppressor 2 Olode Mechanical data Material data Couling Couling looking Nickeled Color bousing Nickeled Color bousing Nickeled Color bousing Diack Material hausing Plastic Locking material Z Drc de-casting Mechanical data Mounting data Mounting method Mounting method inserted, screwed Environmental characteristics Climatic Operaling temporature min. Operaling temporature min. 25 °C Operaling temporature min. 25 °C Operaling temporature max 85 °C Additional sequence were be permissible bending radii when laying cables, as the IP protection class can be endrangered by exceesive bending fraces.	Operating voltage DC max.	30 V
Diagnosition Status infociation LED yellow Devices protection Electrical	Cut-off peak voltage max.	55 V
Status indication LED yellow Device protection [Electrical inserted, screwed Additional condition protection degree isserted, screwed Pollution Degrees 3 Rated surge voltage 0.8 kV Matrini group (IEC 80664-1) 1 Additonal suppressor Z-Diode Dechanical data Material data Costing looking Oasing looking Nickeled Costing looking Datack Material Abussing Plastic Costing method inserted, screwed Environmental characteristics [Climatic S ² O Operating temperature max. 85 °C Additional condition temperature max. 85 °C Additional condition temperature max. 85 °C Note on starin relief Protect the connectors by suitable measures from mechanical loads, e.g. by the usage of cable ties. Note on starin relief Protect the connectors by suitable measures from mechanical loads, e.g. by the usage of cable ties. Cable on starin relief DIN EN 61076-2-101 (M12); DIN EN 17501-803 (Valve Plug) Instaltation (Codr Cable Cable derification Cabl <td>Current operating per contact max.</td> <td>4 A</td>	Current operating per contact max.	4 A
Device protection Electrical Addition condition protection degree inserted, screwed Pollution Degree 3 Rated surge vortage 0,8 kV Material group (IEC 6064-1) 1 Additional suppressor Z Diode Mechanical data [Material data Costing locking Costing locking Nickeled Costing locking Datek Material housing Plasice Locking material Zinc die casting Mechanical data Mounting data Inserted, screwed Environmental characteristics [Climatic Environmental characteristics [Climatic Operating temperature min. -25 °C Operating temperature max. 85 °C Note on stain rollef Protect the connectors by suitable measures from mechanical loads, e.g. by the usage of cable tise. Note on bending radius Attention: Cobserve the permissible bending radii when laying cables, as the IP protection class can be endargored by excessive bending forces. Control DIN EN 61076-2:101 (M12)	Diagnostics	
Additional condition protection degree inserted, screwed Patulation Degree 3 Rated surge voltage 0.8 kV Material group (IEC 60664-1) 1 Additional suppressor Z-blode Mechanical data [Material data Color housing Color housing Black. Material housing Plastic Locking material Zin die-casting Mechanical data [Mounting data Inserted, screwed Environmental characteristics [Climatic Color housing Operating temperature min. -25 °C Operating temperature max. 85 °C Additional condition notes Store Note on strain rollel Protect the connectors by suitable measures from mechanical loads, e.g. by the usage of cable lise. Note on brinding radius Attention: Observe the permissible banding radii when laying cables, as the IP protection class can be endangered by soccesible bending fraces. Color from DIN EN 61076-2.101 (M12): DIN EN 175301-803 (Valve Plug) Installation 626 Cable identification	Status indication LED	yellow
Pollution Degree 3 Rated surge voltage 0.8 kV Material group (EC 8068-1) 1 Additional suppressor Z. Diode Mechanical data Material data	Device protection Electrical	
Rated surge voltage 0,8 kV Material group (IEC 60664-1) 1 Additional suppressor Z-Diode Mechanical data [Material data Coain looking Nickeled Diasio Coain looking Nickeled Coain looking Nickeled Coain looking Plasio Locking material Zinc die-casting Mechanical data [Mounting data Mounting method Iserted. screwed Environmental characteristics [Climatic Environmental characteristics [Climatic Operating temperature max. Operating temperature max. 85 °C Additional condition temperature max. 85 °C Additional condition temperature range depending on cable quality Important installation notes Important installation notes Note on stain relief Protect the connectors by suitable measures from mechanical loads, e.g. by the usage of cable fies. Attention: Observe the parmissible bending radi when laying cables, as the IP protection class can be endangered by excessible bending forces. Contornity Intel (solation black) Protoct standard DIN EN 61076-2-101 (M12); DIN EN 175301-803 (Valve Plug) Installation Cable Cable domiticat loads, Cable forge 2 Printing color of wire insulation white (isolation black) <t< td=""><td>Additional condition protection degree</td><td>inserted, screwed</td></t<>	Additional condition protection degree	inserted, screwed
Material group (IEC 60664-1) I Additional suppressor Z-Diode Mechanical data Material data Include Color Insusing black Material housing Plastic Locking method Plastic Locking method incercesting Mechanical data Mounting data Incercesting Mounting method inserted, screwed Environmental characteristics Climatic Operating temperature min. Operating temperature max. 85 °C Operating temperature max. 85 °C Additional condition temperature max. 85 °C Note on stain rollel Protect the connectors by suitable measures from mechanical loads, e.g. by the usage of cable ites. Note on stain rollel Protect the connectors by suitable measures from mechanical loads, e.g. by the usage of cable ites. Cable on bending radius Attention: Observe the parmiscible bending radii when laying cables, as the IP protection class can be endangered by excessive bending torces. Conformity	Pollution Degree	3
Additional suppressor Z-Diode Mechanical data Material data Coating locking Nickeled Color housing black Material housing Plastic Locking material Zinc die-casting Mechanical data Mounting method inserted, screwed Environmental characteristics Climatic Operating temperature min. -25 °C Operating temperature max. 85 °C Additional condition temperature max. 85 °C Additional condition temperature range depending on cable quality Important Installation notes Note on strain relief Protect the connectors by suitable measures from mechanical loads, e.g. by the usage of cable tise. Note on bending radius Attention: Observe the permissible bending radius material backs, e.g. by the usage of cable tise. Cable distribution 626 Cable fortification 626 Cable fortification 626 Cable fortification </td <td>Rated surge voltage</td> <td>0,8 kV</td>	Rated surge voltage	0,8 kV
Mechanical data Material data Coating looking Nickeled Color housing Diack Material housing Plasic Locking material Zinc die-casting Mechanical data Mounting data Inserted, screwed Environmental characteristics Climatic Operating temperature min. -25 °C Operating temperature max. a5 °C Additional condition temperature range depending on cable quality. Important Installation notes Attention: Observe the permissible bending radii when laying cables, as the IP protection class can be endangered by excessive bending forces. Conformity Product standard DIN EN 10762-101 (M12); DIN EN 175301-803 (Valve Plug) Installation (Cable Cable identification 626 Cable identification 628 Cable identification 628 Cable identification 626 Cable identification 628 Cable identification 626 Cable identificate CuPrus Amount stranding 1 Sitter on gain metanication 526 °C horizontal Cable identification 626 Cable identificate CuPrus	Material group (IEC 60664-1)	
Mechanical data Material data Coating looking Nickeled Color housing Diack Material housing Plasic Locking material Zinc die-casting Mechanical data Mounting data Inserted, screwed Environmental characteristics Climatic Operating temperature min. -25 °C Operating temperature max. a5 °C Additional condition temperature range depending on cable quality. Important Installation notes Attention: Observe the permissible bending radii when laying cables, as the IP protection class can be endangered by excessive bending forces. Conformity Product standard DIN EN 10762-101 (M12); DIN EN 175301-803 (Valve Plug) Installation (Cable Cable identification 626 Cable identification 628 Cable identification 628 Cable identification 626 Cable identification 628 Cable identification 626 Cable identificate CuPrus Amount stranding 1 Sitter on gain metanication 526 °C horizontal Cable identification 626 Cable identificate CuPrus		Z-Diode
Color housing black Material housing Plastic Locking material Zinc die-casting Mechanical data Mounting data Mounting material Zinc die-casting Mechanical data Mounting data Mounting method inserted, screwed Environmental characteristics Climatic Operating temperature min. -25 °C Operating temperature max. 85 °C Additional condition temperature may. 85 °C Additional condition temperature range depending on cable quality Important installation notes Note on strain relief Protect the connectors by suitable measures from mechanical loads, e.g. by the usage of cable ties. Note on bending radius Attention: Observe the permissible bending radii when laying cables, as the IP protection class can be endangered by excessive bending forces. Conformity Product standard DIN EN 61076-2-101 (M12); DIN EN 175301-803 (Valve Plug) Installation Cable Cable right Cable right Cable Type 2 Printing color of wire insulation while (solation black) Jacket Color black URUS Amount stranding I Stranding 3 wires twisted wire arana		
Color housing black Material housing Plastic Locking material Zinc de-casting Mechanical data Mounting data Mounting material Mounting method inserted, screwed Environmental characteristics Cilmatic Operating temperature min. -25 °C Operating temperature max. 85 °C O Additional condition temperature may. 85 °C O Additional condition temperature may. 85 °C O Note on strain relief Protect the connectors by suitable measures from mechanical loads, e.g. by the usage of cable ties. Note on strain relief Protect the connectors by suitable measures from mechanical loads, e.g. by the usage of cable ties. Note on strain relief Protect the connectors by suitable measures from mechanical loads, e.g. by the usage of cable ties. Note on strain relief Protect the connectors by suitable measures from mechanical loads, e.g. by the usage of cable ties. Note on strain relief Protect the connectors by suitable measures from mechanical loads, e.g. by the usage of cable ties. Note on strain relief DIN EN 61076-2-101 (M12); DIN EN 175301-803 (Valve Plug) Installation Cable Cable dontfication 626	Coating locking	Nickeled
Material housing Plastic Locking material Zinc die-casting Mechanical data Mounting data Inserted, screwed Environmental characteristics Climatic Operating temperature min. -25 °C Operating temperature max. 85 °C Additional condition temperature range depending on cable quality Important Installation notes Note on strin relief Protect the connectors by suitable measures from mechanical loads, e.g. by the usage of cable ties. Note on bending radius Attention: Observe the permissible bending radii when laying cables, as the IP protection class can be endangered by excessive bending forces. Conformity Product standard DIN EN 61076-2-101 (M12); DIN EN 175301-803 (Valve Plug) Installation Cable Cable domification 626 Cable domification 626 Cable toppe Printing color of wire insulation white (isolation black) Jacket Color Jacket Color black The stranding 1 Type of Certificate cURus Amount stranding 1 Traversing distance (C-track) 5 m @ 25 °C horizontal Cable weight 56.33 g/m Gable weight 56.33 g/m		black
Mechanical data Mounting data Mounting method inserted, screwed Environmental characteristics Climatic Coperating temperature min. -25 °C Operating temperature max. 85 °C Additional condition temperature max. 85 °C Additional condition temperature max. 85 °C Additional condition temperature max. 85 °C Note on strain relief Protect the connectors by suitable measures from mechanical loads, e.g. by the usage of cable ties. Note on bending radius Attention: Observe the permissible bending radii when laying cables, as the IP protection class can be endangered by excessive bending forces. Contormity Product standard DIN EN 61076-2-101 (M12); DIN EN 175301-803 (Valve Plug) Installation Cable Cable identification 626 Cable identification 626 Cable Type Cable Identification 626 Cable Identification Jacket Color black Type of Cartificate Amount stranding 1 Stranding Stranding Yire arrangement black 1, black 2, green-yellow Traversing distance (C-track) 5 m @ 25 °C horizontal Gable weigth 55.33 g/m Material jacke		Plastic
Mounting method inserted, screwed Environmental characteristics Climatic Operating temperature min. -25 °C Operating temperature max. 85 °C Additional condition temperature max. 64 epending on cable quality Important installation notes Motion temperature may. Note on strain relief Protect the connectors by suitable measures from mechanical loads, e.g. by the usage of cable ties. Note on bending radius Attention: Observe the permissible bending radii when laying cables, as the IP protection class can be endangered by excessive bending forces. Contormity Product standard Product standard DIN EN 61076-2-101 (M12); DIN EN 175301-803 (Valve Plug) Installation Cable Cable identification Cable identification 626 Cable Identification 626 Cable Identification while (Isolation black) Jacket Color black Type of Certificate cURus Amount stranding 1 Stranding 3 wires twisted wire arrangement black 1, black 2, green-yellow Traversing distance (C-track) 5 m @ 25 °C horizontal <t< td=""><td>Locking material</td><td>Zinc die-casting</td></t<>	Locking material	Zinc die-casting
Environmental characteristics Climatic Operating temperature min. -25 °C Operating temperature max. 85 °C Additional condition temperature range depending on cable quality Important installation notes Note on strain relief Protect the connectors by suitable measures from mechanical loads, e.g. by the usage of cable ties. Note on bending radius Attention: Observe the permissible bending radii when laying cables, as the IP protection class can be endangered by excessive bending forces. Conformity Product standard Product standard DIN EN 61076-2-101 (M12); DIN EN 175301-803 (Valve Plug) Installation Cable Cable identification Cable Type 2 Printing color of wire insulation white (isolation black) Jacket Color black Type of Certificate cURus Amount stranding 1 Stranding 3 wires twisted wire arrangement black 1, black 2, green-yellow Traversing distance (C-track) 5 m @ 25 °C horizontal Cable weigth 55,33 g/m Material jacket PUR Shore hardness jacket <t< td=""><td>Mechanical data Mounting data</td><td></td></t<>	Mechanical data Mounting data	
Operating temperature min. -25 °C Operating temperature max. 85 °C Additional condition temperature range depending on cable quality Important installation notes Important installation notes Note on strain relief Protect the connectors by suitable measures from mechanical loads, e.g. by the usage of cable ties. Attention: Observe the permissible bending radii when laying cables, as the IP protection class can be endangered by excessive bending forces. Conformity Important installation [Cable Cable identification 626 Cable Type 2 Printing color of wire insulation while (isolation black) Jacket Color black Type of Certificate cURus Amount stranding 1 Stranding 5 m @ 25 °C horizontal Cable weigth 55,33 g/m Material jacket PUR Shore A PUR Shore A 5.9 mm Tolerance outer diameter (jacket) 5.9 mm	Mounting method	inserted, screwed
Operating temperature max. 85 °C Additional condition temperature range depending on cable quality Important installation notes Mote on strain relief Protect the connectors by suitable measures from mechanical loads, e.g. by the usage of cable ties. Note on bending radius Attention: Observe the permissible bending radii when laying cables, as the IP protection class can be endangered by excessive bending forces. Conformity Product standard DIN EN 61076-2-101 (M12); DIN EN 175301-803 (Valve Plug) Installation Cable Cable identification 626 Cable identification 626 Cable IType Printing color of wire insulation white (isolation black) Jacket Color Type of Certificate cURus Amount stranding Amount stranding 1 Stranding 1 Stranding 3 wires twisted strain @ 25 °C horizontal Cable weigth Cable weigth 55,33 g/m Material jacket PUR Shore hardness jacket 85 ± 5 Shore A Freedom free, cadmium-free, CFC-free, silicone-free Outer-diameter (jacket) 5,9 m Tolerance outer diameter (sheath) ± 5 %	Environmental characteristics Climatic	
Additional condition temperature range depending on cable quality Important installation notes Note on strain relief Protect the connectors by suitable measures from mechanical loads, e.g. by the usage of cable ties. Attention: Observe the permissible bending radii when laying cables, as the IP protection class can be endangered by excessive bending forces. Conformity Product standard DIN EN 61076-2-101 (M12); DIN EN 175301-803 (Valve Plug) Installation Cable Cable identification 626 Cable identification 626 Cable Type 2 Printing color of wire insulation white (isolation black) Jacket Color black Type of Certificate cURus Amount stranding 1 Stranding 3 wires twisted wire arrangement black 1, black 2, green-yellow Traversing distance (C-track) 5 m @ 25 °C horizontal Cable weigth 55,33 g/m Material jacket PUR Shore hardness jacket 85 ± 5 Shore A Freedom from ingredients (jacket) lead-free, cadmium-free, CFC-free, silicone-free Outer-diameter (jacket) 5.9 mm Tolerance outer diamete	Operating temperature min.	-25 °C
Important installation notesNote on strain reliefProtect the connectors by suitable measures from mechanical loads, e.g. by the usage of cable ties.Note on bending radiusAttention: Observe the permissible bending radii when laying cables, as the IP protection class can be endangered by excessive bending forces.ConformityProduct standardDIN EN 61076-2-101 (M12); DIN EN 175301-803 (Valve Plug)Installation CableCable identification626Cable identification626Cable identificationwhite (isolation black)Jacket ColorblackType of CertificatecURusAmount stranding1Stranding3 wires twistedwire arrangementblack 1, black 2, green-yellowTraversing distance (C-track)5 m @ 25 °C horizontalCable weigth55,33 g/mMaterial jacketPURShore hardness jacket85 ± 5 Shore AFreedom from ingredients (jacket)lead-free, cadmium-free, CFC-free, silicone-freeOuter-diameter (jacket)5,9 mmTolerance outer diameter (sheath)± 5 %	Operating temperature max.	85 °C
Note on strain relief Protect the connectors by suitable measures from mechanical loads, e.g. by the usage of cable ties. Note on bending radius Attention: Observe the permissible bending radii when laying cables, as the IP protection class can be endangered by excessive bending forces. Conformity Product standard DIN EN 61076-2-101 (M12); DIN EN 175301-803 (Valve Plug) Installation Cable Cable identification 626 Cable identification 626 Cable isolation black) Jacket Color black DIN EN 61076-2-101 (M12); DIN EN 175301-803 (Valve Plug) Jacket Color black Current (Cable Cable Cable Cable Cable isolation black) Jacket Color black DIN EN 61076-2-101 (M12); DIN EN 175301-803 (Valve Plug) Type of Cartificate current (Cable Cable C	Additional condition temperature range	depending on cable quality
Note on bending radius Attention: Observe the permissible bending radii when laying cables, as the IP protection class can be endangered by excessive bending forces. Conformity Product standard DIN EN 61076-2-101 (M12); DIN EN 175301-803 (Valve Plug) Installation Cable Cable identification 626 Cable identification 626 Cable identification 626 Cable of vire insulation white (isolation black) Jacket Color black Type of Certificate cURus Attention Stranding 1 Stranding 1 Stranding 3 wires twisted Mixer angement black 1, black 2, green-yellow Traversing distance (C-track) 5 m @ 25 °C horizontal Cable weigth 55.33 g/m Material jacket PUR Shore hardness jacket 85 ± 5 Shore A Freedom from ingredients (jacket) lead-free, cadmium-free, CFC-free, silicone-free Outer-diameter (jacket) 5,9 mm Tolerance outer diameter (sheath) ± 5 %	Important installation notes	
Note on behalting radius endangered by excessive bending forces. Conformity Product standard DIN EN 61076-2-101 (M12); DIN EN 175301-803 (Valve Plug) Installation Cable Cable identification 626 Cable identification 626 Cable identification 526 Cable Color black Cable identificate cURus Amount stranding 1 Stranding 3 wires twisted wire arrangement black 1, black 2, green-yellow Traversing distance (C-track) 5 m @ 25 °C horizontal Cable weigth 55,33 g/m Material jacket PUR Shore hardness jacket 85 ± 5 Shore A Freedom from ingredients (jacket) lead-free, cadmium-free, CFC-free, silicone-free Outer-diameter (jacket) 5,9 mm Freedom from ingredients (jacket) je m	Note on strain relief	Protect the connectors by suitable measures from mechanical loads, e.g. by the usage of cable ties.
Product standardDIN EN 61076-2-101 (M12); DIN EN 175301-803 (Valve Plug)Installation CableCable identification626Cable Type2Printing color of wire insulationwhite (isolation black)Jacket ColorblackType of CertificatecURusAmount stranding1Stranding3 wires twistedwire arrangementblack 1, black 2, green-yellowTraversing distance (C-track)5 m @ 25 °C horizontalCable weigth55,33 g/mMaterial jacketPURShore hardness jacket85 ± 5 Shore AFreedom from ingredients (jacket)lead-free, cadmium-free, CFC-free, silicone-freeOuter-diameter (jacket)5,9 mmTolerance outer diameter (sheath)± 5 %	Note on bending radius	Attention: Observe the permissible bending radii when laying cables, as the IP protection class can be endangered by excessive bending forces.
Installation CableCable identification626Cable Type2Printing color of wire insulationwhite (isolation black)Jacket ColorblackType of CertificatecURusAmount stranding1Stranding3 wires twistedwire arrangementblack 1, black 2, green-yellowTraversing distance (C-track)5 m @ 25 °C horizontalCable weigth55,33 g/mMaterial jacketPURShore hardness jacket85 ± 5 Shore AFreedom from ingredients (jacket)1ead-free, cadmium-free, CFC-free, silicone-freeOuter-diameter (jacket)5,9 mmTolerance outer diameter (sheath)± 5 %	Conformity	
Installation CableCable identification626Cable Type2Printing color of wire insulationwhite (isolation black)Jacket ColorblackType of CertificatecURusAmount stranding1Stranding3 wires twistedwire arrangementblack 1, black 2, green-yellowTraversing distance (C-track)5 m @ 25 °C horizontalCable weigth55,33 g/mMaterial jacketPURShore hardness jacket85 ± 5 Shore AFreedom from ingredients (jacket)lead-free, cadmium-free, CFC-free, silicone-freeOuter-diameter (jacket)5,9 mmTolerance outer diameter (sheath)± 5 %	Product standard	DIN EN 61076-2-101 (M12); DIN EN 175301-803 (Valve Plug)
Cable identification626Cable Type2Printing color of wire insulationwhite (isolation black)Jacket ColorblackType of CertificatecURusAmount stranding1Stranding3 wires twistedwire arrangementblack 1, black 2, green-yellowTraversing distance (C-track)5 m @ 25 °C horizontalCable weigth55,33 g/mMaterial jacketPURShore hardness jacket85 ± 5 Shore AFreedom from ingredients (jacket)lead-free, cadmium-free, CFC-free, silicone-freeOuter-diameter (jacket)5,9 mmTolerance outer diameter (sheath)± 5 %		· · · · · · · · · · · · · · · · · · ·
Cable Type2Printing color of wire insulationwhite (isolation black)Jacket ColorblackType of CertificatecURusAmount stranding1Stranding3 wires twistedwire arrangementblack 1, black 2, green-yellowTraversing distance (C-track)5 m @ 25 °C horizontalCable weigth55,33 g/mMaterial jacketPURShore hardness jacket85 ± 5 Shore AFreedom from ingredients (jacket)lead-free, cadmium-free, CFC-free, silicone-freeOuter-diameter (jacket)5,9 mmTolerance outer diameter (sheath)± 5 %		
Printing color of wire insulationwhite (isolation black)Jacket ColorblackType of CertificatecURusAmount stranding1Stranding3 wires twistedwire arrangementblack 1, black 2, green-yellowTraversing distance (C-track)5 m @ 25 °C horizontalCable weigth55,33 g/mMaterial jacketPURShore hardness jacket85 ± 5 Shore AFreedom from ingredients (jacket)lead-free, cadmium-free, CFC-free, silicone-freeOuter-diameter (jacket)5.9 mmTolerance outer diameter (sheath)± 5 %		
Jacket ColorblackType of CertificatecURusAmount stranding1Stranding3 wires twistedwire arrangementblack 1, black 2, green-yellowTraversing distance (C-track)5 m @ 25 °C horizontalCable weigth55,33 g/mMaterial jacketPURShore hardness jacket85 ± 5 Shore AFreedom from ingredients (jacket)lead-free, cadmium-free, CFC-free, silicone-freeOuter-diameter (jacket)5,9 mmTolerance outer diameter (sheath)± 5 %	<i>.</i>	
Type of CertificatecURusAmount stranding1Stranding3 wires twistedwire arrangementblack 1, black 2, green-yellowTraversing distance (C-track)5 m @ 25 °C horizontalCable weigth55,33 g/mMaterial jacketPURShore hardness jacket85 ± 5 Shore AFreedom from ingredients (jacket)lead-free, cadmium-free, CFC-free, silicone-freeOuter-diameter (jacket)5,9 mmTolerance outer diameter (sheath)± 5 %	8	
Amount stranding 1 Stranding 3 wires twisted wire arrangement black 1, black 2, green-yellow Traversing distance (C-track) 5 m @ 25 °C horizontal Cable weigth 55,33 g/m Material jacket PUR Shore hardness jacket 85 ± 5 Shore A Freedom from ingredients (jacket) lead-free, cadmium-free, CFC-free, silicone-free Outer-diameter (jacket) 5,9 mm Tolerance outer diameter (sheath) ± 5 %		
Stranding3 wires twistedwire arrangementblack 1, black 2, green-yellowTraversing distance (C-track)5 m @ 25 °C horizontalCable weigth55,33 g/mMaterial jacketPURShore hardness jacket85 ± 5 Shore AFreedom from ingredients (jacket)lead-free, cadmium-free, CFC-free, silicone-freeOuter-diameter (jacket)5,9 mmTolerance outer diameter (sheath)± 5 %		
wire arrangement black 1, black 2, green-yellow Traversing distance (C-track) 5 m @ 25 °C horizontal Cable weigth 55,33 g/m Material jacket PUR Shore hardness jacket 85 ± 5 Shore A Freedom from ingredients (jacket) lead-free, cadmium-free, CFC-free, silicone-free Outer-diameter (jacket) 5,9 mm Tolerance outer diameter (sheath) ± 5 %	-	
Traversing distance (C-track)5 m @ 25 °C horizontalCable weigth55,33 g/mMaterial jacketPURShore hardness jacket85 ± 5 Shore AFreedom from ingredients (jacket)lead-free, cadmium-free, CFC-free, silicone-freeOuter-diameter (jacket)5,9 mmTolerance outer diameter (sheath)± 5 %		
Cable weigth55,33 g/mMaterial jacketPURShore hardness jacket85 ± 5 Shore AFreedom from ingredients (jacket)lead-free, cadmium-free, CFC-free, silicone-freeOuter-diameter (jacket)5,9 mmTolerance outer diameter (sheath)± 5 %		
Material jacket PUR Shore hardness jacket 85 ± 5 Shore A Freedom from ingredients (jacket) lead-free, cadmium-free, CFC-free, silicone-free Outer-diameter (jacket) 5,9 mm Tolerance outer diameter (sheath) ± 5 %		
Shore hardness jacket 85 ± 5 Shore A Freedom from ingredients (jacket) lead-free, cadmium-free, CFC-free, silicone-free Outer-diameter (jacket) 5,9 mm Tolerance outer diameter (sheath) ± 5 %		
Freedom from ingredients (jacket) lead-free, cadmium-free, CFC-free, silicone-free Outer-diameter (jacket) 5,9 mm Tolerance outer diameter (sheath) ± 5 %		
Outer-diameter (jacket)5,9 mmTolerance outer diameter (sheath)± 5 %		
Tolerance outer diameter (sheath) ± 5 %		
		·
Material inner jacket PVC		
	Material inner jacket	PVC

The information in this Product-PDF has been compiled with the utmost care. Liability for the correctness completeness and topicality of the information is restricted to gross negligence. Version: 2024-05-10



Material wire insulation	PVC
Amount wires	3
Outer diameter insulation	1,8 mm
Outer diameter tolerance core insulation	±5%
Shore hardness wire insulation	43 ± 5 Shore D
Ingredient freeness wire insulation	lead-free, cadmium-free, CFC-free, silicone-free
Printing color of wire insulation	white (isolation black)
Amount strands (wire)	42
Diameter of single wires	0,15 mm
Conductor crosssection (wire)	0,75 mm ²
Material conductor wire	Stranded copper wire, bare
Conductor type (wire)	strand class 6
Nominal voltage AC max.	300 V
Current load capacity (standard)	to DIN VDE 0298-4
Current load capacity min. wire	12 A
Electrical resistance line constant wire	26 Ω/km @ 20 °C
AC withstand voltage (wire - wire)	2 kV @ 60 s
Power frequency withstand voltage (wire - jacket)	2 kV @ 60 s
Min. operating temperature (static)	-30 °C
Max. operating temperature (fixed)	80 °C
Operating temperature min. (dynamic)	-5 °C
Operating temperature max. (dynamic)	80 °C
chemical resistance	Good, application-related testing
Gasoline resistance	Good, application-related testing
Oil resistance	DIN EN 60811-404
Bending radius (fixed)	10 x Outer diameter
Bending radius (dynamic)	15 x Outer diameter
Travel speed (C-track)	2 Mio. @ 25 °C

The information in this Product-PDF has been compiled with the utmost care. Liability for the correctness completeness and topicality of the information is restricted to gross negligence. Version: 2024-05-10