

## M12 male 0° A-cod. / MSUD valve plug C-8mm

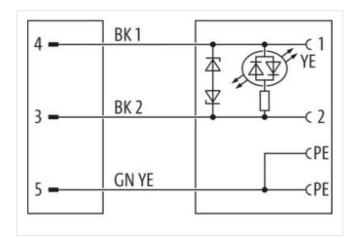
PUR 3x0.75 gy UL/CSA+drag ch. 2.5m

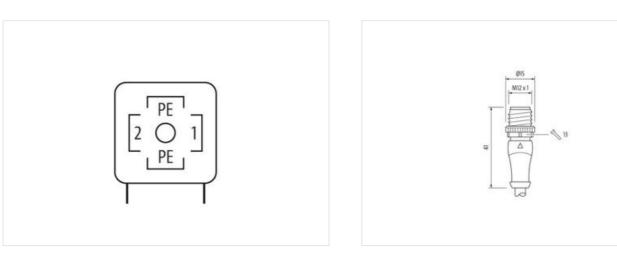
Form C (8 mm) – M12, male straight 24 V AC ±20% / DC ±25% LED and suppression Further cable lengths on request. Plastic housings with good resistance against chemicals and oils. The resistance to aggressive media should be individually tested for your application. Further details on request.

## Link to Product



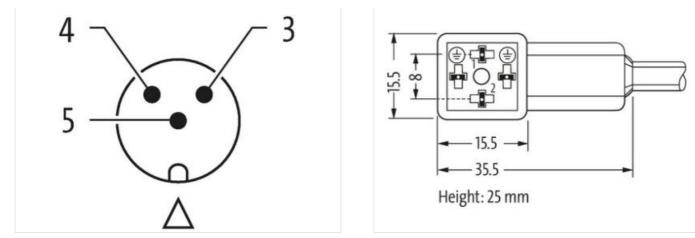






The information in this Product-PDF has been compiled with the utmost care. Liability for the correctness completeness and topicality of the information is restricted to gross negligence. Version: 2024-05-19





Product may differ from Image



Cable length	2,5 m
Side 1	
Tightening torque	0,6 Nm
Mounting method	inserted, screwed
Family construction form	M12
Thread	M12 x 1
suitable for corrugated tube (internal Ø)	10 mm
Coding	A
No. of poles	3
Width across flats	SW13
Degree of protection (EN IEC 60529)	IP67
Side 2	
Tightening torque	0,4 Nm
Family construction form	MSUD C
Thread	M2.5
No. of poles	4
Degree of protection (EN IEC 60529)	IP67
Commercial data	
ECLASS-6.0	27279218
ECLASS-6.1	27279218
ECLASS-7.0	27279218
ECLASS-8.0	27279218
ECLASS-9.0	27060312
ECLASS-10.1	27060312
ECLASS-11.1	27060312
ECLASS-12.0	27060312
ETIM-5.0	EC001855
customs tariff number	85444290
GTIN	4048879315203
Packaging unit	1
Electrical data	
Drop-out delay time max.	20 ms

The information in this Product-PDF has been compiled with the utmost care. Liability for the correctness completeness and topicality of the information is restricted to gross negligence. Version: 2024-05-19



## Electrical data | Supply

Electrical data   Supply	
Operating voltage AC	24 V
Operating voltage AC min.	19,2 V
Operating voltage AC max.	28,8 V
Operating voltage DC	24 V
Operating voltage DC min.	18 V
Operating voltage DC max.	30 V
Cut-off peak voltage max.	55 V
Current operating per contact max.	4 A
Diagnostics	
Status indication LED	yellow
Device protection   Electrical	
Additional condition protection degree	inserted, screwed
Pollution Degree	3
Rated surge voltage	0,8 kV
Material group (IEC 60664-1)	
Additional suppressor	Z-Diode
Mechanical data   Material data	
Coating locking	Nickeled
Color housing	black
Material housing	Plastic
Locking material	Zinc die-casting
	Zind die-dasting
Mechanical data   Mounting data	incorted corowed
Mounting method	inserted, screwed
Environmental characteristics   Climatic	
Operating temperature min.	-25 °C
Operating temperature max.	85 °C
Additional condition temperature range	depending on cable quality
Important installation notes	
Note on strain relief	Protect the connectors by suitable measures from mechanical loads, e.g. by the usage of cable ties.
Note on bending radius	Attention: Observe the permissible bending radii when laying cables, as the IP protection class can be endangered by excessive bending forces.
Conformity	
Product standard	DIN EN 61076-2-101 (M12); DIN EN 175301-803 (Valve Plug)
Installation   Cable	
·	
wire arrangement	black 1 black 2 green-vellow
wire arrangement	black 1, black 2, green-yellow
Cable identification	236
Cable identification Cable Type	236 3
Cable identification Cable Type Printing color of wire insulation	236 3 white (isolation black)
Cable identification Cable Type Printing color of wire insulation Jacket Color	236 3 white (isolation black) gray
Cable identification Cable Type Printing color of wire insulation Jacket Color Type of Certificate	236 3 white (isolation black) gray cURus
Cable identification Cable Type Printing color of wire insulation Jacket Color Type of Certificate Amount stranding	236 3 white (isolation black) gray cURus 1
Cable identification Cable Type Printing color of wire insulation Jacket Color Type of Certificate Amount stranding Stranding	236 3 white (isolation black) gray cURus 1 3 wires twisted
Cable identification   Cable Type   Printing color of wire insulation   Jacket Color   Type of Certificate   Amount stranding   Stranding   wire arrangement	236   3   white (isolation black)   gray   cURus   1   3 wires twisted   black 1, black 2, green-yellow
Cable identification Cable Type Printing color of wire insulation Jacket Color Type of Certificate Amount stranding Stranding wire arrangement Cable weigth	236 3 white (isolation black) gray cURus 1 3 wires twisted black 1, black 2, green-yellow 56,1 g/m
Cable identification Cable Type Printing color of wire insulation Jacket Color Type of Certificate Amount stranding Stranding wire arrangement Cable weigth Material jacket	236 3 white (isolation black) gray cURus 1 3 wires twisted black 1, black 2, green-yellow 56,1 g/m PUR
Cable identification   Cable Type   Printing color of wire insulation   Jacket Color   Type of Certificate   Amount stranding   Stranding   wire arrangement   Cable weigth   Material jacket   Shore hardness jacket	236   3   white (isolation black)   gray   cURus   1   3 wires twisted   black 1, black 2, green-yellow   56,1 g/m   PUR   90 ± 5 Shore A
Cable identification   Cable Type   Printing color of wire insulation   Jacket Color   Type of Certificate   Amount stranding   Stranding   wire arrangement   Cable weigth   Material jacket   Shore hardness jacket   Freedom from ingredients (jacket)	236   3   white (isolation black)   gray   cURus   1   3 wires twisted   black 1, black 2, green-yellow   56,1 g/m   PUR   90 ± 5 Shore A   lead-free, cadmium-free, CFC-free, halogen-free, silicone-free
Cable identification   Cable Type   Printing color of wire insulation   Jacket Color   Type of Certificate   Amount stranding   Stranding   wire arrangement   Cable weigth   Material jacket   Shore hardness jacket   Freedom from ingredients (jacket)   Outer-diameter (jacket)	236   3   white (isolation black)   gray   cURus   1   3 wires twisted   black 1, black 2, green-yellow   56,1 g/m   PUR   90 ± 5 Shore A   lead-free, cadmium-free, CFC-free, halogen-free, silicone-free   5,9 mm
Cable identification   Cable Type   Printing color of wire insulation   Jacket Color   Type of Certificate   Amount stranding   Stranding   wire arrangement   Cable weigth   Material jacket   Shore hardness jacket   Freedom from ingredients (jacket)	236   3   white (isolation black)   gray   cURus   1   3 wires twisted   black 1, black 2, green-yellow   56,1 g/m   PUR   90 ± 5 Shore A   lead-free, cadmium-free, CFC-free, halogen-free, silicone-free

The information in this Product-PDF has been compiled with the utmost care. Liability for the correctness completeness and topicality of the information is restricted to gross negligence. Version: 2024-05-19



Amount wires	3
Outer diameter insulation	1,85 mm
Outer diameter tolerance core insulation	±5%
Shore hardness wire insulation	70 ± 5 Shore D
Ingredient freeness wire insulation	lead-free, cadmium-free, CFC-free, halogen-free, silicone-free
Printing color of wire insulation	white (isolation black)
Amount strands (wire)	42
Diameter of single wires	0,15 mm
Conductor crosssection (wire)	0,75 mm <sup>2</sup>
Material conductor wire	Stranded copper wire, bare
Conductor type (wire)	strand class 6
Nominal voltage AC max.	300 V
Current load capacity (standard)	to DIN VDE 0298-4
Current load capacity min. wire	12 A
Electrical resistance line constant wire	26 Ω/km @ 20 °C
AC withstand voltage (wire - wire)	2,5 kV @ 60 s
Power frequency withstand voltage (wire - jacket)	2,5 kV @ 60 s
Min. operating temperature (static)	-40 °C
Max. operating temperature (fixed)	80 °C / 90 °C @ 10000 h Operation
Operating temperature min. (dynamic)	-25 °C
Operating temperature max. (dynamic)	80 °C / 90 °C @ 10000 h Operation
Flame resistance	UL 1581 § 1090   IEC 60332-2-2   UL 1581 § 1100 FT2
chemical resistance	Good, application-related testing
Gasoline resistance	Good, application-related testing
Oil resistance	DIN EN 60811-404   Good, application-related testing
Bending radius (fixed)	5 x Outer diameter
Bending radius (dynamic)	10 x Outer diameter
No. of bending cycles (C-track)	10 Mio. @ 25 °C
Traversing distance (C-track)	10 m @ 25 °C   horizontal
Travel speed (C-track)	3 m/s @ 25 °C
No. of torsion cycles	2 Mio.
Torsion stress	± 180 °/m
Torsion speed	35 cycles/min

The information in this Product-PDF has been compiled with the utmost care. Liability for the correctness completeness and topicality of the information is restricted to gross negligence. Version: 2024-05-19