

M12 male 90° A-cod. / MSUD valve plug B-10mm

PUR 3x0.75 ye UL/CSA+drag ch. 0.3m

Form B (10 mm) - M12, male 90° 24 V AC ±20% / DC ±25% LED and suppression


Further cable lengths on request.

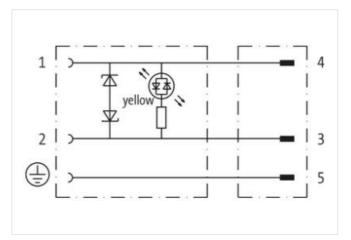
Plastic housings with good resistance against chemicals and oils.

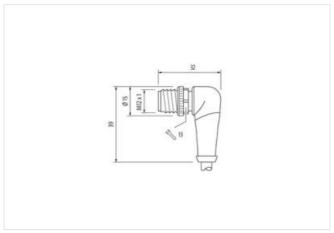
The resistance to aggressive media should be individually tested for your application. Further details on request.

Link to Product

Illustration







Product may differ from Image



Cable length	0,3 m
Side 1	
Tightening torque	0,4 Nm



Thread	M3
Degree of protection (EN IEC 60529)	IP66K, IP67
Side 2	
Tightening torque	0,6 Nm
Thread	M12 x 1
Degree of protection (EN IEC 60529)	IP66K, IP67
Commercial data	
ECLASS-6.0	27279218
ECLASS-6.1	27279218
ECLASS-7.0	27279218
ECLASS-8.0	27279218
ECLASS-9.0	27060312
ECLASS-10.1	27060312
ECLASS-11.1	27060312
ECLASS-12.0	27060312
ETIM-5.0	EC001855
customs tariff number	85444290
GTIN	4048879610032
Packaging unit	1
Electrical data	
Capacity CX	20 ms
Electrical data Supply	
Operating voltage AC	24 V
Operating voltage AC min.	19,2 V
Operating voltage AC max.	28,8 V
Operating voltage DC	24 V
Operating voltage DC min.	18 V
Operating voltage DC max.	30 V
Cut-off peak voltage max.	55 V
Current operating per contact max.	4 A
Current consumption max.	12 mA
Diagnostics	
Status indication LED	yellow
Device protection Electrical	
Additional condition protection degree	inserted, screwed
Rated surge voltage	0,8 kV
Mechanical data Material data	
Color housing	black
Material housing	Plastic
Mechanical data Mounting data	
Mounting method	inserted, screwed
Environmental characteristics Climatic	
Operating temperature min.	-25 °C
Operating temperature max.	85 °C
Additional condition temperature range	depending on cable quality
Important installation notes	
Note on strain relief	Protect the connectors by suitable measures from mechanical loads, e.g. by the usage of cable ties.
Note on bending radius	Attention: Observe the permissible bending radii when laying cables, as the IP protection class can be endangered by excessive bending forces.
Installation Cable	



stay connected

Cable Type 3 Printing color of wire insulation white (isolation black) Jacket Color yellow	
Jacket Color yellow	
·	
T 10 W 1	
Type of Certificate cURus	
Amount stranding 1	
Stranding 3 wires twisted	
wire arrangement black 1, black 2, green-yellow	
Cable weigth 56,1 g/m	
Material jacket PUR	
Shore hardness jacket 90 ± 5 Shore A	
Freedom from ingredients (jacket) lead-free, cadmium-free, CFC-free, halogen-free, silicone-free	
Outer-diameter (jacket) 5,9 mm	
Tolerance outer diameter (sheath) ± 5 %	
Material wire insulation PP	
Amount wires 3	
Outer diameter insulation 1,85 mm	_
Outer diameter tolerance core insulation ± 5 %	
Shore hardness wire insulation 70 ± 5 Shore D	_
Ingredient freeness wire insulation lead-free, cadmium-free, CFC-free, halogen-free, silicone-free	
Printing color of wire insulation white (isolation black)	_
Amount strands (wire) 42	
Diameter of single wires 0,15 mm	
Conductor crosssection (wire) 0,75 mm ²	
Material conductor wire Stranded copper wire, bare	
Conductor type (wire) strand class 6	
Traversing distance (C-track) 10 m @ 25 °C horizontal	
Nominal voltage AC max. 300 V	
Current load capacity (standard) to DIN VDE 0298-4	
Current load capacity min. wire 12 A	
Electrical resistance line constant wire 26 Ω/km @ 20 °C	
AC withstand voltage (wire - wire) 2,5 kV @ 60 s	
Power frequency withstand voltage (wire - jacket) 2,5 kV @ 60 s	
Min. operating temperature (static) -40 °C	
Max. operating temperature (fixed) 80 °C / 90 °C @ 10000 h Operation	
Operating temperature min. (dynamic) -25 °C	
Operating temperature max. (dynamic) 80 °C / 90 °C @ 10000 h Operation	
Flame resistance UL 1581 § 1100 FT2 UL 1581 § 1090 IEC 60332-2-2	
chemical resistance Good, application-related testing	
Gasoline resistance Good, application-related testing	
Oil resistance Good, application-related testing DIN EN 60811-404	
Bending radius (fixed) 5 x Outer diameter	
Bending radius (dynamic) 10 x Outer diameter	
Travel speed (C-track) 10 Mio. @ 25 °C	
No. of torsion cycles 2 Mio.	
Torsion stress ± 180 °/m	