

## M12 male 0° A-cod. / MSUD valve plug B-10mm

PVC 3x0.75 bk 4m

Form B (10 mm) - M12, male straight 24 V AC ±20% / DC ±25% LED and suppression

Further cable lengths on request.

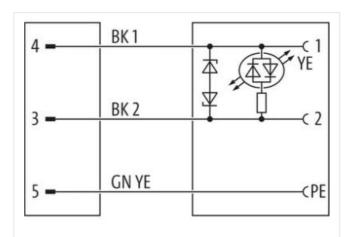
Plastic housings with good resistance against chemicals and oils.

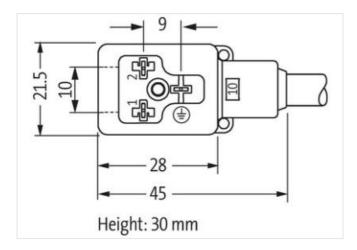
The resistance to aggressive media should be individually tested for your application. Further details on request.

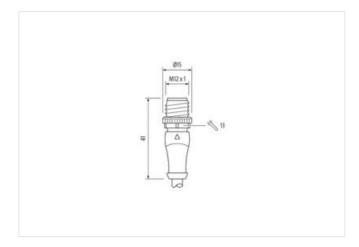
## **Link to Product**

## Illustration



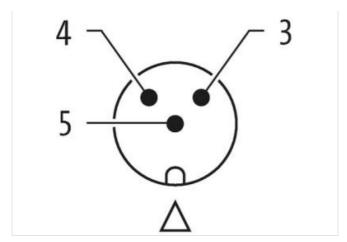


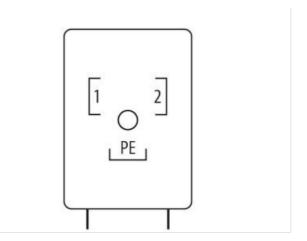






stay connected





Product may differ from Image







Cable length	4 m
Side 1	
Tightening torque	0,6 Nm
Family construction form	M12
Thread	M12 x 1
suitable for corrugated tube (internal Ø)	10 mm
Coding	A
No. of poles	3
Width across flats	SW13
Degree of protection (EN IEC 60529)	IP67
Side 2	
Tightening torque	0,4 Nm
Family construction form	MSUD B
Thread	M3
No. of poles	3
Degree of protection (EN IEC 60529)	IP67
Commercial data	
ECLASS-6.0	27279218
	27279218 27279218
ECLASS-6.0	
ECLASS-6.0 ECLASS-6.1	27279218
ECLASS-6.0 ECLASS-6.1 ECLASS-7.0	27279218 27279218
ECLASS-6.0 ECLASS-6.1 ECLASS-7.0 ECLASS-8.0	27279218 27279218 27279218
ECLASS-6.0 ECLASS-6.1 ECLASS-7.0 ECLASS-8.0 ECLASS-9.0	27279218 27279218 27279218 27060312
ECLASS-6.0 ECLASS-6.1 ECLASS-7.0 ECLASS-8.0 ECLASS-9.0 ECLASS-10.1	27279218 27279218 27279218 27060312 27060312
ECLASS-6.0 ECLASS-6.1 ECLASS-7.0 ECLASS-8.0 ECLASS-9.0 ECLASS-10.1 ECLASS-11.1	27279218 27279218 27279218 27060312 27060312 27060312
ECLASS-6.0  ECLASS-6.1  ECLASS-7.0  ECLASS-8.0  ECLASS-9.0  ECLASS-10.1  ECLASS-11.1  ECLASS-12.0  ETIM-5.0  customs tariff number	27279218 27279218 27279218 27060312 27060312 27060312 27060312
ECLASS-6.0  ECLASS-6.1  ECLASS-7.0  ECLASS-8.0  ECLASS-9.0  ECLASS-10.1  ECLASS-11.1  ECLASS-12.0  ETIM-5.0  customs tariff number  GTIN	27279218 27279218 27279218 27060312 27060312 27060312 27060312 27060312 EC001855
ECLASS-6.0  ECLASS-6.1  ECLASS-7.0  ECLASS-8.0  ECLASS-9.0  ECLASS-10.1  ECLASS-11.1  ECLASS-12.0  ETIM-5.0  customs tariff number	27279218 27279218 27279218 27060312 27060312 27060312 27060312 EC001855 85444290
ECLASS-6.0  ECLASS-6.1  ECLASS-7.0  ECLASS-8.0  ECLASS-9.0  ECLASS-10.1  ECLASS-11.1  ECLASS-12.0  ETIM-5.0  customs tariff number  GTIN	27279218 27279218 27279218 27060312 27060312 27060312 27060312 EC001855 85444290 4048879460712
ECLASS-6.0  ECLASS-6.1  ECLASS-7.0  ECLASS-8.0  ECLASS-9.0  ECLASS-10.1  ECLASS-11.1  ECLASS-12.0  ETIM-5.0  customs tariff number  GTIN  Packaging unit	27279218 27279218 27279218 27060312 27060312 27060312 27060312 EC001855 85444290 4048879460712



stay connected

Operating voltage AC	24 V
Operating voltage AC min.	19.2 V
Operating voltage AC max.	28.8 V
Operating voltage DC	24 V
Operating voltage DC min.	18 V
Operating voltage DC max.	30 V
Cut-off peak voltage max.	55 V
Current operating per contact max.	4 A
Diagnostics	
Status indication LED	yellow
Device protection   Electrical	
Additional condition protection degree	inserted, screwed
Rated surge voltage	0,8 kV
Material group (IEC 60664-1)	T T T T T T T T T T T T T T T T T T T
Additional suppressor	Z-Diode
Mechanical data   Material data	
Coating locking	Nickeled
Locking screw coating	verzinkt
Color housing	black
Material housing	Plastic
Locking material	Zinc die-casting
Mechanical data   Mounting data	
Mounting method	inserted, screwed
Environmental characteristics   Climatic	
Operating temperature min.	-25 °C
Operating temperature max.	85 °C
Additional condition temperature range	depending on cable quality
Important installation notes	- Francisco de Constitución de
Note on strain relief	Protect the connectors by suitable measures from mechanical loads, e.g. by the usage of cable ties.
Note on bending radius	Attention: Observe the permissible bending radii when laying cables, as the IP protection class can be endangered by excessive bending forces.
Conformity	
Product standard	DIN EN 61076-2-101 (M12), DIN EN 175301-803 (MSUD)
Installation   Cable	
Cable identification	616
Cable Type	1
Printing color of wire insulation	white (isolation black)
Jacket Color	black
Amount stranding	1
Stranding	3 wires twisted
wire arrangement	black 1, black 2, green-yellow
Cable weigth	61,6 g/m
Material jacket	PVC
Shore hardness jacket	80 ± 5 Shore A
Freedom from ingredients (jacket)	lead-free, cadmium-free, CFC-free, silicone-free
Outer-diameter (jacket)	5,9 mm
Tolerance outer diameter (sheath)	±5%
Material wire insulation	PVC
Amount wires	3
Outer diameter insulation	1,8 mm
Outer diameter tolerance core insulation	±5%

The information in this Product-PDF has been compiled with the utmost care. Liability for the correctness completeness and topicality of the information is restricted to gross negligence. Version: 2024-05-19



Shore hardness wire insulation	43 ± 5 Shore D
Material properties wire insulation	good machinability
Ingredient freeness wire insulation	lead-free, cadmium-free, CFC-free, silicone-free
Printing color of wire insulation	white (isolation black)
Amount strands (wire)	24
Diameter of single wires	0,2 mm
Conductor crosssection (wire)	0,75 mm <sup>2</sup>
Material conductor wire	Stranded copper wire, bare
Conductor type (wire)	Strand class 5
Max. rated voltage (conductor - conductor)	500 V
Max. rated voltage (conductor - ground)	300 V
Current load capacity (standard)	to DIN VDE 0298-4
Current load capacity min. wire	12 A
Electrical resistance line constant wire	26 Ω/km @ 20 °C
AC withstand voltage (wire - wire)	3 kV @ 60 s
Power frequency withstand voltage (wire - jacket)	3 kV @ 60 s
Min. operating temperature (static)	-30 °C
Max. operating temperature (fixed)	70 °C
Operating temperature min. (dynamic)	-5 °C
Operating temperature max. (dynamic)	70 °C
UV resistance	DIN EN ISO 4892-2 A
Flame resistance	UL 1581 § 1100 FT2   IEC 60332-2-2   UL 1581 § 1090
chemical resistance	Good, application-related testing
Gasoline resistance	Good, application-related testing
Oil resistance	Good, application-related testing   DIN EN 60811-404
Bending radius (fixed)	5 x Outer diameter
Bending radius (dynamic)	10 x Outer diameter