

M12 male 0° A-cod. / MSUD valve plug BI-11mm

PUR 3x0.75 bk UL/CSA 12m

MSUD

Form BI (11 mm) - M12, male straight 24 V AC $\pm 20\%$ / DC $\pm 25\%$

LED and suppression

Further cable lengths on request.

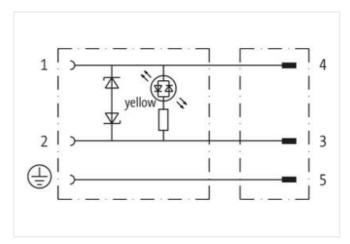
Plastic housings with good resistance against chemicals and oils.

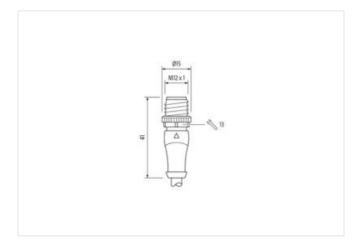
The resistance to aggressive media should be individually tested for your application. Further details on request.

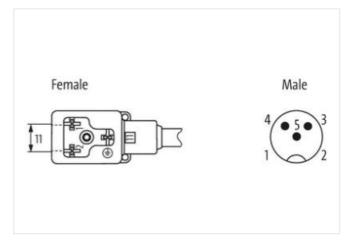
Link to Product

Illustration











stay connected



Product may differ from Image



Cable length	12 m
Side 1	
Tightening torque	0,4 Nm
Family construction form	MSUD
Thread	M3
No. of poles	3
Degree of protection (EN IEC 60529)	IP67
Side 2	
Tightening torque	0,6 Nm
Family construction form	M12
Thread	M12 x 1
suitable for corrugated tube (internal \emptyset)	10 mm
Coding	A
No. of poles	3
Width across flats	SW13
Degree of protection (EN IEC 60529)	IP67
Commercial data	
ECLASS-6.0	27279218
ECLASS-6.1	27279218
ECLASS-7.0	27279218
ECLASS-8.0	27279218
ECLASS-9.0	27060312
ECLASS-10.1	27060312
ECLASS-11.1	27060312
ECLASS-12.0	27060312
ETIM-5.0	EC001855
customs tariff number	85444290
GTIN	4048879832403
Packaging unit	1
Electrical data	
Capacity CX	20 ms
Electrical data Supply	



stay connected

Operating voltage AC	24 V
Operating voltage AC min.	19,2 V
Operating voltage AC max.	28,8 V
Operating voltage DC	24 V
Operating voltage DC min.	18 V
Operating voltage DC max.	30 V
Cut-off peak voltage max.	55 V
Current operating per contact max.	4 A
Diagnostics	
Status indication LED	yellow
Device protection Electrical	
Additional condition protection degree	inserted, screwed
Pollution Degree	3
Rated surge voltage	0,8 kV
Mechanical data Material data	
Color housing	black
Material housing	Plastic
Mechanical data Mounting data	
Mounting method	inserted, screwed
Environmental characteristics Climatic	
	05.00
Operating temperature min.	-25 °C
Operating temperature max.	85 °C
Additional condition temperature range	depending on cable quality
Important installation notes	
Note on strain relief	Protect the connectors by suitable measures from mechanical loads, e.g. by the usage of cable ties.
Note on bending radius	Attention: Observe the permissible bending radii when laying cables, as the IP protection class can be endangered by excessive bending forces.
Conformity	
Product standard	DIN EN 61076-2-101 (M12); DIN EN 175301-803 (Ventilstecker)
Installation Cable	
Cable identification	626
Cable Type	2
Printing color of wire insulation	white (isolation black)
Jacket Color	black
i ype di Certincale	cURus
Type of Certificate Amount stranding	cURus 1
Amount stranding Stranding	
Amount stranding	1
Amount stranding Stranding	1 3 wires twisted
Amount stranding Stranding wire arrangement	1 3 wires twisted black 1, black 2, green-yellow
Amount stranding Stranding wire arrangement Traversing distance (C-track)	1 3 wires twisted black 1, black 2, green-yellow 5 m @ 25 °C horizontal
Amount stranding Stranding wire arrangement Traversing distance (C-track) Cable weigth	1 3 wires twisted black 1, black 2, green-yellow 5 m @ 25 °C horizontal 55,33 g/m
Amount stranding Stranding wire arrangement Traversing distance (C-track) Cable weigth Material jacket	1 3 wires twisted black 1, black 2, green-yellow 5 m @ 25 °C horizontal 55,33 g/m PUR
Amount stranding Stranding wire arrangement Traversing distance (C-track) Cable weigth Material jacket Shore hardness jacket	1 3 wires twisted black 1, black 2, green-yellow 5 m @ 25 °C horizontal 55,33 g/m PUR 85 ± 5 Shore A
Amount stranding Stranding wire arrangement Traversing distance (C-track) Cable weigth Material jacket Shore hardness jacket Freedom from ingredients (jacket)	1 3 wires twisted black 1, black 2, green-yellow 5 m @ 25 °C horizontal 55,33 g/m PUR 85 ± 5 Shore A lead-free, cadmium-free, CFC-free, silicone-free
Amount stranding Stranding wire arrangement Traversing distance (C-track) Cable weigth Material jacket Shore hardness jacket Freedom from ingredients (jacket) Outer-diameter (jacket)	1 3 wires twisted black 1, black 2, green-yellow 5 m @ 25 °C horizontal 55,33 g/m PUR 85 ± 5 Shore A lead-free, cadmium-free, CFC-free, silicone-free 5,9 mm
Amount stranding Stranding wire arrangement Traversing distance (C-track) Cable weigth Material jacket Shore hardness jacket Freedom from ingredients (jacket) Outer-diameter (jacket) Tolerance outer diameter (sheath)	1 3 wires twisted black 1, black 2, green-yellow 5 m @ 25 °C horizontal 55,33 g/m PUR 85 ± 5 Shore A lead-free, cadmium-free, CFC-free, silicone-free 5,9 mm ± 5 %
Amount stranding Stranding wire arrangement Traversing distance (C-track) Cable weigth Material jacket Shore hardness jacket Freedom from ingredients (jacket) Outer-diameter (jacket) Tolerance outer diameter (sheath) Material inner jacket	1 3 wires twisted black 1, black 2, green-yellow 5 m @ 25 °C horizontal 55,33 g/m PUR 85 ± 5 Shore A lead-free, cadmium-free, CFC-free, silicone-free 5,9 mm ± 5 % PVC
Amount stranding Stranding wire arrangement Traversing distance (C-track) Cable weigth Material jacket Shore hardness jacket Freedom from ingredients (jacket) Outer-diameter (jacket) Tolerance outer diameter (sheath) Material inner jacket Material wire insulation	1 3 wires twisted black 1, black 2, green-yellow 5 m @ 25 °C horizontal 55,33 g/m PUR 85 ± 5 Shore A lead-free, cadmium-free, CFC-free, silicone-free 5,9 mm ± 5 % PVC PVC
Amount stranding Stranding wire arrangement Traversing distance (C-track) Cable weigth Material jacket Shore hardness jacket Freedom from ingredients (jacket) Outer-diameter (jacket) Tolerance outer diameter (sheath) Material inner jacket Material wire insulation Amount wires	1 3 wires twisted black 1, black 2, green-yellow 5 m @ 25 °C horizontal 55,33 g/m PUR 85 ± 5 Shore A lead-free, cadmium-free, CFC-free, silicone-free 5,9 mm ± 5 % PVC PVC 3
Amount stranding Stranding wire arrangement Traversing distance (C-track) Cable weigth Material jacket Shore hardness jacket Freedom from ingredients (jacket) Outer-diameter (jacket) Tolerance outer diameter (sheath) Material inner jacket Material wire insulation Amount wires Outer diameter insulation	1 3 wires twisted black 1, black 2, green-yellow 5 m @ 25 °C horizontal 55,33 g/m PUR 85 ± 5 Shore A lead-free, cadmium-free, CFC-free, silicone-free 5,9 mm ± 5 % PVC PVC PVC 3 1,8 mm

The information in this Product-PDF has been compiled with the utmost care. Liability for the correctness completeness and topicality of the information is restricted to gross negligence. Version: 2024-05-13



Ingredient freeness wire insulation	lead-free, cadmium-free, CFC-free, silicone-free
Printing color of wire insulation	white (isolation black)
Amount strands (wire)	42
Diameter of single wires	0,15 mm
Conductor crosssection (wire)	0,75 mm²
Material conductor wire	Stranded copper wire, bare
Conductor type (wire)	strand class 6
Nominal voltage AC max.	300 V
Current load capacity (standard)	to DIN VDE 0298-4
Current load capacity min. wire	12 A
Electrical resistance line constant wire	26 Ω/km @ 20 °C
AC withstand voltage (wire - wire)	2 kV @ 60 s
Power frequency withstand voltage (wire - jacket)	2 kV @ 60 s
Min. operating temperature (static)	-30 °C
Max. operating temperature (fixed)	80 °C
Operating temperature min. (dynamic)	-5 °C
Operating temperature max. (dynamic)	80 °C
chemical resistance	Good, application-related testing
Gasoline resistance	Good, application-related testing
Oil resistance	DIN EN 60811-404
Bending radius (fixed)	10 x Outer diameter
Bending radius (dynamic)	15 x Outer diameter
Travel speed (C-track)	2 Mio. @ 25 °C