

M12 male 0° A-cod. / MSUD valve plug A-18mm

PUR 3x0.75 bk UL/CSA+drag ch. 2.2m

Form A (18 mm) – M12, male straight 24 V AC ±20% / DC ±25% LED and suppression Bridged PE A-coded

Further cable lengths on request.

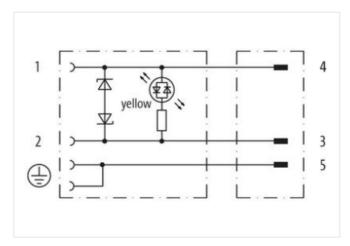
Plastic housings with good resistance against chemicals and oils.

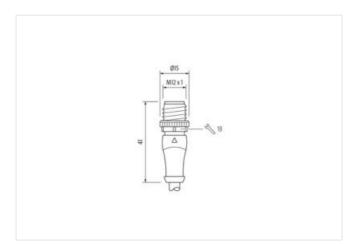
The resistance to aggressive media should be individually tested for your application. Further details on request.

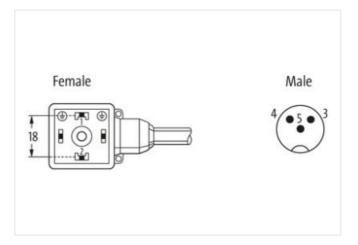
Link to Product

Illustration









stay connected



Product may differ from Image









Cable length	2,2 m
Side 1	
Tightening torque	0,4 Nm
Family construction form	M12
Thread	M3
suitable for corrugated tube (internal Ø)	10 mm
Material	PUR
Width across flats	SW13
Degree of protection (EN IEC 60529)	IP67
Side 2	
Tightening torque	0,6 Nm
Thread	M12 x 1
Material	PBT
Degree of protection (EN IEC 60529)	IP67
Commercial data	
ECLASS-6.0	27279218
ECLASS-7.0	27279218
ECLASS-8.0	27279218
ECLASS-9.0	27060311
ECLASS-10.1	27060312
ECLASS-11.1	27060312
ECLASS-12.0	27060312
ETIM-5.0	EC001855
customs tariff number	85444290
GTIN	4048879694667
Packaging unit	1
Electrical data	
Capacity CX	20 ms
Electrical data Supply	
Operating voltage AC	24 V
Operating voltage AC min.	19,2 V
Operating voltage AC max.	28,8 V

The information in this Product-PDF has been compiled with the utmost care. Liability for the correctness completeness and topicality of the information is restricted to gross negligence. Version: 2024-04-18



stay connected

Operating voltage DC min. 18 V Operating voltage DC max. 30 V Cut-off peak voltage max. 55 V Current operating per contact max. 4 A Current consumption max. 15 mA Diagnostics Status indication LED yellow Device protection Electrical Additional condition protection degree inserted, screwed Pollution Degree 3 Rated surge voltage max I Mechanical data Material data Coating locking Nickeled Color housing black Material gasket PUR Material pasket PUR Material housing Plastic Locking material Zinc die-casting Mechanical data Mounting data Mounting method inserted, screwed Environmental characteristics Climatic Operating temperature max. 85 °C Additional condition temperature range depending on cable quality	
Operating voltage DC max. 30 V Cut-off peak voltage max. 55 V Current operating per contact max. 4 A Current operating per contact max. 15 mA Diagnostics Status indication LED yellow Device protection Electrical Additional condition protection degree inserted, screwed Pollution Degree 3 Rated surge voltage 0,8 kV Material group (IEC 60664-1) I Mechanical data Material data Coating locking Nickeled Color housing black Material gasket PUR Material housing Plastic Locking material Zinc die-casting Mechanical data Mounting data Mounting method inserted, screwed Environmental characteristics Climatic Operating temperature max. 85 °C Operating temperature max.	
Cut-off peak voltage max. 55 V Current operating per contact max. 4 A Current consumption max. 15 mA Diagnostics Status indication LED yellow Device protection Electrical Additional condition protection degree inserted, screwed Pollution Degree 3 Rated surge voltage 0,8 kV Material group (IEC 60664-1) I Mechanical data Material data Coating locking Nickeled Color housing black Material gasket PUR Material housing Plastic Locking material Zinc die-casting Mechanical data Mounting data Mounting method inserted, screwed Environmental characteristics Climatic Operating temperature min25 °C Operating temperature max. 85 °C	
Current operating per contact max. 4 A Current consumption max. 15 mA Diagnostics Status indication LED yellow Device protection Electrical Additional condition protection degree inserted, screwed Pollution Degree 3 Rated surge voltage 0,8 kV Material group (IEC 60664-1) I Mechanical data Material data Coating locking Nickeled Color housing black Material gasket PUR Material housing Plastic Locking material Zinc die-casting Mechanical data Mounting data Mounting method inserted, screwed Environmental characteristics Climatic Operating temperature min25 °C Operating temperature max. 85 °C	
Current consumption max. 15 mA Diagnostics Status indication LED yellow Device protection Electrical Additional condition protection degree inserted, screwed Pollution Degree 3 Rated surge voltage 0,8 kV Material group (IEC 60664-1) I Mechanical data Material data Coating locking Nickeled Color housing black Material gasket PUR Material housing Plastic Locking material Zinc die-casting Mechanical data Mounting data Mounting method inserted, screwed Environmental characteristics Climatic Operating temperature min25 °C Operating temperature max. 85 °C	
Status indication LED yellow Device protection Electrical Additional condition protection degree inserted, screwed Pollution Degree 3 Rated surge voltage 0,8 kV Material group (IEC 60664-1) I Mechanical data Material data Coating locking Nickeled Color housing black Material gasket PUR Material housing Plastic Locking material Zinc die-casting Mechanical data Mounting data Mounting method inserted, screwed Environmental characteristics Climatic Operating temperature min25 °C Operating temperature max. 85 °C	
Status indication LED yellow Device protection Electrical Additional condition protection degree inserted, screwed Pollution Degree 3 Rated surge voltage 0,8 kV Material group (IEC 60664-1) I Mechanical data Material data Coating locking Nickeled Color housing black Material gasket PUR Material housing Plastic Locking material Zinc die-casting Mechanical data Mounting data Mounting method inserted, screwed Environmental characteristics Climatic Operating temperature min25 °C Operating temperature max. 85 °C	
Device protection Electrical Additional condition protection degree inserted, screwed Pollution Degree 3 Rated surge voltage 0,8 kV Material group (IEC 60664-1) I Mechanical data Material data Coating locking Nickeled Color housing black Material gasket PUR Material housing Plastic Locking material Zinc die-casting Mechanical data Mounting data Mounting method inserted, screwed Environmental characteristics Climatic Operating temperature min25 °C Operating temperature max. 85 °C	
Additional condition protection degree inserted, screwed Pollution Degree 3 Rated surge voltage 0,8 kV Material group (IEC 60664-1) I Mechanical data Material data Coating locking Nickeled Color housing black Material gasket PUR Material housing Plastic Locking material Zinc die-casting Mechanical data Mounting data Mounting method inserted, screwed Environmental characteristics Climatic Operating temperature min25 °C Operating temperature max. 85 °C	
Pollution Degree 3 Rated surge voltage 0,8 kV Material group (IEC 60664-1) I Mechanical data Material data Coating locking Nickeled Color housing black Material gasket PUR Material housing Plastic Locking material Zinc die-casting Mechanical data Mounting data Mounting method inserted, screwed Environmental characteristics Climatic Operating temperature min25 °C Operating temperature max. 85 °C	
Rated surge voltage 0,8 kV Material group (IEC 60664-1) I Mechanical data Material data Coating locking Nickeled Color housing black Material gasket PUR Material housing Plastic Locking material Zinc die-casting Mechanical data Mounting data Mounting method inserted, screwed Environmental characteristics Climatic Operating temperature min25 °C Operating temperature max. 85 °C	
Material group (IEC 60664-1) Mechanical data Material data Coating locking Nickeled Color housing black Material gasket PUR Material housing Plastic Locking material Zinc die-casting Mechanical data Mounting data Mounting method inserted, screwed Environmental characteristics Climatic Operating temperature min. -25 °C Operating temperature max. 85 °C	
Mechanical data Material data Coating locking Nickeled Color housing black Material gasket PUR Material housing Plastic Locking material Zinc die-casting Mechanical data Mounting data Mounting method inserted, screwed Environmental characteristics Climatic Operating temperature min25 °C Operating temperature max. 85 °C	
Coating locking Nickeled Color housing black Material gasket PUR Material housing Plastic Locking material Zinc die-casting Mechanical data Mounting data Mounting method inserted, screwed Environmental characteristics Climatic Operating temperature min25 °C Operating temperature max. 85 °C	
Color housing black Material gasket PUR Material housing Plastic Locking material Zinc die-casting Mechanical data Mounting data Mounting method inserted, screwed Environmental characteristics Climatic Operating temperature min25 °C Operating temperature max. 85 °C	
Color housing black Material gasket PUR Material housing Plastic Locking material Zinc die-casting Mechanical data Mounting data Mounting method inserted, screwed Environmental characteristics Climatic Operating temperature min25 °C Operating temperature max. 85 °C	
Material gasket PUR Material housing Plastic Locking material Zinc die-casting Mechanical data Mounting data Mounting method inserted, screwed Environmental characteristics Climatic Operating temperature min25 °C Operating temperature max. 85 °C	
Material housing Plastic Locking material Zinc die-casting Mechanical data Mounting data Mounting method inserted, screwed Environmental characteristics Climatic Operating temperature min25 °C Operating temperature max. 85 °C	
Locking material Mechanical data Mounting data Mounting method inserted, screwed Environmental characteristics Climatic Operating temperature min25 °C Operating temperature max. 85 °C	
Mechanical data Mounting data Mounting method inserted, screwed Environmental characteristics Climatic Operating temperature min25 °C Operating temperature max. 85 °C	
Mounting method inserted, screwed Environmental characteristics Climatic Operating temperature min25 °C Operating temperature max. 85 °C	
Environmental characteristics Climatic Operating temperature min25 °C Operating temperature max. 85 °C	
Operating temperature min25 °C Operating temperature max. 85 °C	
Operating temperature max. 85 °C	
Additional condition temperature range — depending on capie quality	
Installation Cable	
Cable identification 636	
Cable Type 3	
Printing color of wire insulation white (isolation black)	
Jacket Color black	
Type of Certificate cURus	
Amount stranding 1	
Stranding 3 wires twisted	
wire arrangement black 1, black 2, green-yellow	
No. of bending cycles (C-track) 10 Mio. @ 25 °C	
Cable weigth 56,1 g/m	
Material jacket PUR	
Shore hardness jacket 90 ± 5 Shore A	
Freedom from ingredients (jacket) lead-free, cadmium-free, CFC-free, halogen-free	
Outer-diameter (jacket) 5,9 mm	
Tolerance outer diameter (sheath) ± 5 %	
Material wire insulation PP	
Material wire insulation PP Amount wires 3	
Material wire insulationPPAmount wires3Outer diameter insulation1,85 mm	
Material wire insulation PP Amount wires 3 Outer diameter insulation 1,85 mm Outer diameter tolerance core insulation ± 5 %	
Material wire insulation PP Amount wires 3 Outer diameter insulation 1,85 mm Outer diameter tolerance core insulation ± 5 % Shore hardness wire insulation 70 ± 5 Shore D	
Material wire insulation PP Amount wires 3 Outer diameter insulation 1,85 mm Outer diameter tolerance core insulation ± 5 % Shore hardness wire insulation 70 ± 5 Shore D Ingredient freeness wire insulation lead-free, cadmium-free, CFC-free, halogen-free, silicone-free	
Material wire insulation PP Amount wires 3 Outer diameter insulation 1,85 mm Outer diameter tolerance core insulation ± 5 % Shore hardness wire insulation 70 ± 5 Shore D Ingredient freeness wire insulation lead-free, cadmium-free, CFC-free, halogen-free, silicone-free Printing color of wire insulation white (isolation black)	
Material wire insulation PP Amount wires 3 Outer diameter insulation 1,85 mm Outer diameter tolerance core insulation ± 5 % Shore hardness wire insulation 70 ± 5 Shore D Ingredient freeness wire insulation lead-free, cadmium-free, CFC-free, halogen-free, silicone-free Printing color of wire insulation white (isolation black) Amount strands (wire) 42	
Material wire insulation PP Amount wires 3 Outer diameter insulation 1,85 mm Outer diameter tolerance core insulation ± 5 % Shore hardness wire insulation 70 ± 5 Shore D Ingredient freeness wire insulation lead-free, cadmium-free, CFC-free, halogen-free, silicone-free Printing color of wire insulation white (isolation black) Amount strands (wire) 42 Diameter of single wires 0,15 mm	
Material wire insulation PP Amount wires 3 Outer diameter insulation 1,85 mm Outer diameter tolerance core insulation ± 5 % Shore hardness wire insulation 70 ± 5 Shore D Ingredient freeness wire insulation lead-free, cadmium-free, CFC-free, halogen-free, silicone-free Printing color of wire insulation white (isolation black) Amount strands (wire) 42	



Conductor type (wire)	strand class 6
Traversing distance (C-track)	10 m @ 25 °C horizontal
Current load capacity (standard)	to DIN VDE 0298-4
Current load capacity min. wire	12 A
Electrical resistance line constant wire	26 Ω/km @ 20 °C
Nominal voltage power AC max.	300 V
Power frequency withstand voltage power (wire - jacket)	2,5 kV @ 60 s
AC withstand voltage power (wire - wire)	2,5 kV @ 60 s
Min. operating temperature (static)	-40 °C
Max. operating temperature (fixed)	80 °C / 90 °C @ 10000 h Operation
Operating temperature min. (dynamic)	-25 °C
Operating temperature max. (dynamic)	80 °C / 90 °C @ 10000 h Operation
UV resistance	DIN EN ISO 4892-2 A
Flame resistance	IEC 60332-2-2 UL 1581 § 1100 FT2 UL 1581 § 1090
chemical resistance	Good, application-related testing
Gasoline resistance	Good, application-related testing
Oil resistance	Good, application-related testing DIN EN 60811-404
Bending radius (fixed)	5 x Outer diameter
Bending radius (dynamic)	10 x Outer diameter
No. of torsion cycles	2 Mio.
Torsion speed	35 cycles/min
Torsion stress	± 180 °/m