

## M12 male 0° A-cod. / MSUD valve plug A-18mm

PVC 3x0.75 gy 1.5m

Form A (18 mm) – M12, male straight 24 V AC ±20% / DC ±25% LED and suppression Bridged PE A-coded


Further cable lengths on request.

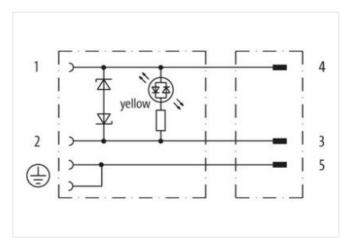
Plastic housings with good resistance against chemicals and oils.

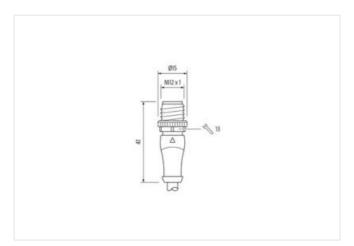
The resistance to aggressive media should be individually tested for your application. Further details on request.

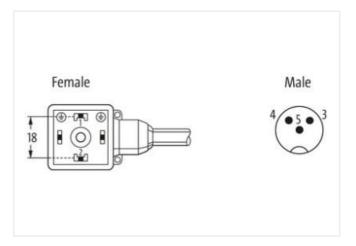
## **Link to Product**

## Illustration



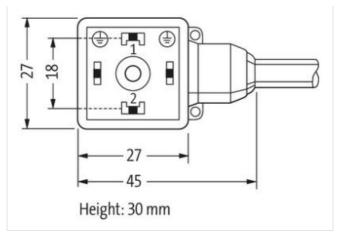








stay connected



Product may differ from Image







| Cable length                              | 1,5 m         |
|---|---------------|
| Side 1                                    |               |
| Tightening torque                         | 0,4 Nm        |
| Family construction form                  | M12           |
| Thread                                    | M3            |
| suitable for corrugated tube (internal Ø) | 10 mm         |
| Material                                  | PUR           |
| Width across flats                        | SW13          |
| Degree of protection (EN IEC 60529)       | IP67          |
| Side 2                                    |               |
| Tightening torque                         | 0,6 Nm        |
| Thread                                    | M12 x 1       |
| Material                                  | PBT           |
| Degree of protection (EN IEC 60529)       | IP67          |
| Commercial data                           |               |
| ECLASS-6.0                                | 27279218      |
| ECLASS-7.0                                | 27279218      |
| ECLASS-8.0                                | 27279218      |
| ECLASS-9.0                                | 27060311      |
| ECLASS-10.1                               | 27060312      |
| ECLASS-11.1                               | 27060312      |
| ECLASS-12.0                               | 27060312      |
| ETIM-5.0                                  | EC001855      |
| customs tariff number                     | 85444290      |
| GTIN                                      | 4048879152709 |
| Packaging unit                            | 1             |
| Electrical data                           |               |
| Capacity CX                               | 20 ms         |
| Electrical data   Supply                  |               |
| Operating voltage AC                      | 24 V          |
| Operating voltage AC min.                 | 19,2 V        |
| Operating voltage AC max.                 | 28,8 V        |

The information in this Product-PDF has been compiled with the utmost care. Liability for the correctness completeness and topicality of the information is restricted to gross negligence. Version: 2024-04-18



stay connected

| Operating voltage DC  | 24 V   |
|---|--|
| Operating voltage DC min.   | 18 V   |
| Operating voltage DC max.   | 30 V   |
| Cut-off peak voltage max.   | 55 V   |
| Current operating per contact max.  | 4 A  |
| Current consumption max.  | 15 mA  |
|   | 1011111  |
| Diagnostics   |  |
| Status indication LED   | yellow   |
| Device protection   Electrical  |  |
| Additional condition protection degree  | inserted, screwed  |
| Pollution Degree  | 3  |
| Rated surge voltage   | 0,8 kV   |
| Material group (IEC 60664-1)  | I  |
| Mechanical data   Material data   |  |
| Coating locking   | Nickeled   |
| Color housing   | black  |
| Material gasket   | PUR  |
| Material housing  | Plastic  |
| Locking material  | Zinc die-casting   |
| Mechanical data   Mounting data   |  |
|   | inported paramed   |
| Mounting method   | inserted, screwed  |
| Environmental characteristics   Climatic  | 05.00  |
| Operating temperature min.  | -25 °C   |
| Operating temperature max.  | 85 °C  |
| Additional condition temperature range  | depending on cable quality   |
| Installation   Cable  |  |
| Cable identification  | 216  |
| Coble Type  |  |
| Cable Type  | 1  |
| Printing color of wire insulation   | 1 white (isolation black)  |
|   | •  |
| Printing color of wire insulation  Jacket Color  Amount stranding   | white (isolation black)  |
| Printing color of wire insulation  Jacket Color  Amount stranding  Stranding  | white (isolation black) gray 1 3 wires twisted   |
| Printing color of wire insulation  Jacket Color  Amount stranding   | white (isolation black) gray 1   |
| Printing color of wire insulation  Jacket Color  Amount stranding  Stranding  wire arrangement  Cable weigth  | white (isolation black) gray 1 3 wires twisted black 1, black 2, green-yellow 63,8 g/m   |
| Printing color of wire insulation  Jacket Color  Amount stranding  Stranding  wire arrangement  Cable weigth  Material jacket   | white (isolation black) gray  1 3 wires twisted black 1, black 2, green-yellow 63,8 g/m PVC  |
| Printing color of wire insulation  Jacket Color  Amount stranding  Stranding  wire arrangement  Cable weigth  Material jacket  Shore hardness jacket  | white (isolation black) gray  1 3 wires twisted black 1, black 2, green-yellow 63,8 g/m PVC 80 ± 5 Shore A   |
| Printing color of wire insulation  Jacket Color  Amount stranding  Stranding  wire arrangement  Cable weigth  Material jacket  Shore hardness jacket  Freedom from ingredients (jacket)   | white (isolation black) gray  1 3 wires twisted black 1, black 2, green-yellow 63,8 g/m PVC 80 ± 5 Shore A lead-free, cadmium-free, CFC-free, silicone-free  |
| Printing color of wire insulation Jacket Color Amount stranding Stranding wire arrangement Cable weigth Material jacket Shore hardness jacket Freedom from ingredients (jacket) Outer-diameter (jacket)   | white (isolation black)  gray  1  3 wires twisted  black 1, black 2, green-yellow  63,8 g/m  PVC  80 ± 5 Shore A  lead-free, cadmium-free, CFC-free, silicone-free  5,9 mm   |
| Printing color of wire insulation  Jacket Color  Amount stranding  Stranding  wire arrangement  Cable weigth  Material jacket  Shore hardness jacket  Freedom from ingredients (jacket)  Outer-diameter (jacket)  Tolerance outer diameter (sheath)   | white (isolation black)  gray  1  3 wires twisted  black 1, black 2, green-yellow  63,8 g/m  PVC  80 ± 5 Shore A  lead-free, cadmium-free, CFC-free, silicone-free  5,9 mm  ± 5 %  |
| Printing color of wire insulation  Jacket Color  Amount stranding  Stranding  wire arrangement  Cable weigth  Material jacket  Shore hardness jacket  Freedom from ingredients (jacket)  Outer-diameter (jacket)  Tolerance outer diameter (sheath)  Material wire insulation   | white (isolation black) gray  1 3 wires twisted black 1, black 2, green-yellow 63,8 g/m PVC 80 ± 5 Shore A lead-free, cadmium-free, CFC-free, silicone-free 5,9 mm ± 5 % PVC   |
| Printing color of wire insulation Jacket Color Amount stranding Stranding wire arrangement Cable weigth Material jacket Shore hardness jacket Freedom from ingredients (jacket) Outer-diameter (jacket) Tolerance outer diameter (sheath) Material wire insulation Amount wires   | white (isolation black)  gray  1 3 wires twisted  black 1, black 2, green-yellow  63,8 g/m  PVC  80 ± 5 Shore A  lead-free, cadmium-free, CFC-free, silicone-free  5,9 mm  ± 5 %  PVC  3   |
| Printing color of wire insulation Jacket Color Amount stranding Stranding wire arrangement Cable weigth Material jacket Shore hardness jacket Freedom from ingredients (jacket) Outer-diameter (jacket) Tolerance outer diameter (sheath) Material wire insulation Amount wires Outer diameter insulation   | white (isolation black)  gray  1  3 wires twisted  black 1, black 2, green-yellow  63,8 g/m  PVC  80 ± 5 Shore A  lead-free, cadmium-free, CFC-free, silicone-free  5,9 mm  ± 5 %  PVC  3  1,8 mm  |
| Printing color of wire insulation  Jacket Color  Amount stranding  Stranding  wire arrangement  Cable weigth  Material jacket  Shore hardness jacket  Freedom from ingredients (jacket)  Outer-diameter (jacket)  Tolerance outer diameter (sheath)  Material wire insulation  Amount wires  Outer diameter insulation  Outer diameter tolerance core insulation  | white (isolation black)  gray  1 3 wires twisted black 1, black 2, green-yellow  63,8 g/m  PVC  80 ± 5 Shore A  lead-free, cadmium-free, CFC-free, silicone-free  5,9 mm  ± 5 %  PVC  3 1,8 mm  ± 5 %  |
| Printing color of wire insulation  Jacket Color  Amount stranding  Stranding  wire arrangement  Cable weigth  Material jacket  Shore hardness jacket  Freedom from ingredients (jacket)  Outer-diameter (jacket)  Tolerance outer diameter (sheath)  Material wire insulation  Amount wires  Outer diameter insulation  Outer diameter tolerance core insulation  Shore hardness wire insulation  | white (isolation black)  gray  1 3 wires twisted  black 1, black 2, green-yellow  63,8 g/m  PVC  80 ± 5 Shore A  lead-free, cadmium-free, CFC-free, silicone-free  5,9 mm  ± 5 %  PVC  3 1,8 mm  ± 5 %  43 ± 5 Shore D   |
| Printing color of wire insulation  Jacket Color  Amount stranding  Stranding  wire arrangement  Cable weigth  Material jacket  Shore hardness jacket  Freedom from ingredients (jacket)  Outer-diameter (jacket)  Tolerance outer diameter (sheath)  Material wire insulation  Amount wires  Outer diameter insulation  Outer diameter tolerance core insulation  Shore hardness wire insulation  Material properties wire insulation   | white (isolation black)  gray  1 3 wires twisted  black 1, black 2, green-yellow  63,8 g/m  PVC  80 ± 5 Shore A  lead-free, cadmium-free, CFC-free, silicone-free  5,9 mm  ± 5 %  PVC  3  1,8 mm  ± 5 %  43 ± 5 Shore D  good machinability  |
| Printing color of wire insulation Jacket Color Amount stranding Stranding wire arrangement Cable weigth Material jacket Shore hardness jacket Freedom from ingredients (jacket) Outer-diameter (jacket) Tolerance outer diameter (sheath) Material wire insulation Amount wires Outer diameter insulation Outer diameter tolerance core insulation Shore hardness wire insulation Material properties wire insulation Ingredient freeness wire insulation   | white (isolation black) gray  1 3 wires twisted black 1, black 2, green-yellow 63,8 g/m PVC 80 ± 5 Shore A lead-free, cadmium-free, CFC-free, silicone-free 5,9 mm ± 5 % PVC 3 1,8 mm ± 5 % 43 ± 5 Shore D good machinability lead-free, cadmium-free, CFC-free, silicone-free   |
| Printing color of wire insulation  Jacket Color  Amount stranding  Stranding  wire arrangement  Cable weigth  Material jacket  Shore hardness jacket  Freedom from ingredients (jacket)  Outer-diameter (jacket)  Tolerance outer diameter (sheath)  Material wire insulation  Amount wires  Outer diameter insulation  Outer diameter tolerance core insulation  Shore hardness wire insulation  Material properties wire insulation  Ingredient freeness wire insulation  Printing color of wire insulation   | white (isolation black) gray  1 3 wires twisted black 1, black 2, green-yellow 63,8 g/m PVC 80 ± 5 Shore A lead-free, cadmium-free, CFC-free, silicone-free 5,9 mm ± 5 % PVC 3 1,8 mm ± 5 % 43 ± 5 Shore D good machinability lead-free, cadmium-free, CFC-free, silicone-free white (isolation black)                           |
| Printing color of wire insulation  Jacket Color  Amount stranding  Stranding  wire arrangement  Cable weigth  Material jacket  Shore hardness jacket  Freedom from ingredients (jacket)  Outer-diameter (jacket)  Tolerance outer diameter (sheath)  Material wire insulation  Amount wires  Outer diameter insulation  Outer diameter tolerance core insulation  Shore hardness wire insulation  Material properties wire insulation  Ingredient freeness wire insulation  Printing color of wire insulation  Amount strands (wire)  | white (isolation black) gray  1 3 wires twisted black 1, black 2, green-yellow 63,8 g/m PVC 80 ± 5 Shore A lead-free, cadmium-free, CFC-free, silicone-free 5,9 mm ± 5 % PVC 3 1,8 mm ± 5 % 43 ± 5 Shore D good machinability lead-free, cadmium-free, CFC-free, silicone-free white (isolation black) 24                        |
| Printing color of wire insulation  Jacket Color  Amount stranding  Stranding  wire arrangement  Cable weigth  Material jacket  Shore hardness jacket  Freedom from ingredients (jacket)  Outer-diameter (jacket)  Tolerance outer diameter (sheath)  Material wire insulation  Amount wires  Outer diameter insulation  Outer diameter tolerance core insulation  Shore hardness wire insulation  Material properties wire insulation  Ingredient freeness wire insulation  Printing color of wire insulation  Amount strands (wire)  Diameter of single wires                                | white (isolation black) gray  1 3 wires twisted black 1, black 2, green-yellow 63.8 g/m PVC 80 ± 5 Shore A lead-free, cadmium-free, CFC-free, silicone-free 5,9 mm ± 5 % PVC 3 1,8 mm ± 5 % 43 ± 5 Shore D good machinability lead-free, cadmium-free, CFC-free, silicone-free white (isolation black) 24 0,2 mm                 |
| Printing color of wire insulation  Jacket Color  Amount stranding  Stranding  wire arrangement  Cable weigth  Material jacket  Shore hardness jacket  Freedom from ingredients (jacket)  Outer-diameter (jacket)  Tolerance outer diameter (sheath)  Material wire insulation  Amount wires  Outer diameter insulation  Outer diameter tolerance core insulation  Shore hardness wire insulation  Material properties wire insulation  Ingredient freeness wire insulation  Printing color of wire insulation  Amount strands (wire)  Diameter of single wires  Conductor crosssection (wire) | white (isolation black)  gray  1 3 wires twisted  black 1, black 2, green-yellow 63,8 g/m  PVC  80 ± 5 Shore A  lead-free, cadmium-free, CFC-free, silicone-free 5,9 mm ± 5 %  PVC  3 1,8 mm ± 5 % 43 ± 5 Shore D good machinability lead-free, cadmium-free, CFC-free, silicone-free white (isolation black) 24 0,2 mm 0,75 mm² |
| Printing color of wire insulation  Jacket Color  Amount stranding  Stranding  wire arrangement  Cable weigth  Material jacket  Shore hardness jacket  Freedom from ingredients (jacket)  Outer-diameter (jacket)  Tolerance outer diameter (sheath)  Material wire insulation  Amount wires  Outer diameter insulation  Outer diameter tolerance core insulation  Shore hardness wire insulation  Material properties wire insulation  Ingredient freeness wire insulation  Printing color of wire insulation  Amount strands (wire)  Diameter of single wires                                | white (isolation black) gray  1 3 wires twisted black 1, black 2, green-yellow 63.8 g/m PVC 80 ± 5 Shore A lead-free, cadmium-free, CFC-free, silicone-free 5,9 mm ± 5 % PVC 3 1,8 mm ± 5 % 43 ± 5 Shore D good machinability lead-free, cadmium-free, CFC-free, silicone-free white (isolation black) 24 0,2 mm                 |



| Current load capacity (standard)                        | to DIN VDE 0298-4                                    |
|---|--|
| Current load capacity min. wire                         | 12 A   |
| Electrical resistance line constant wire                | 26 Ω/km @ 20 °C                                      |
| Max. rated voltage power (conductor - ground)           | 300 V  |
| Max. rated voltage power (conductor - conductor)        | 500 V  |
| Power frequency withstand voltage power (wire - jacket) | 3 kV @ 60 s  |
| AC withstand voltage power (wire - wire)                | 3 kV @ 60 s  |
| Min. operating temperature (static)                     | -30 °C   |
| Max. operating temperature (fixed)                      | 70 °C  |
| Operating temperature min. (dynamic)                    | -5 °C  |
| Operating temperature max. (dynamic)                    | 70 °C  |
| Flame resistance  | UL 1581 § 1090   IEC 60332-2-2   UL 1581 § 1100 FT2  |
| chemical resistance                                     | Good, application-related testing                    |
| Gasoline resistance                                     | Good, application-related testing                    |
| Oil resistance  | Good, application-related testing   DIN EN 60811-404 |
| Bending radius (fixed)                                  | 5 x Outer diameter                                   |
| Bending radius (dynamic)                                | 10 x Outer diameter                                  |