

## Y-Distributor M12 male / M8 female 0° A-cod.

PUR 3x0.25 gy UL/CSA 7m

## ⚠ NOTICE ⚠ PRODUCT IS DISCONTINUED. PLEASE HAVE A LOOK AT THE ALTERNATIVE PRODUCTS.

Y-connector M12 – M8, 4/3-pole Male straight – females straight

M12, A-coded

Art-No. 7005 - M12/M8 Lite - (plastic hexagonal screw) on request

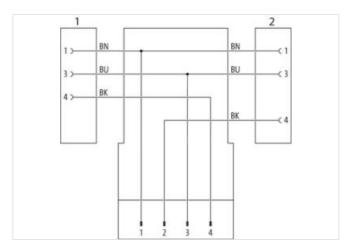
Plastic housings with good resistance against chemicals and oils.

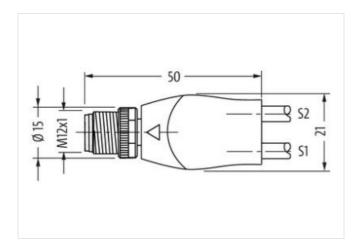
The resistance to aggressive media should be individually tested for your application. Further details on request. Further cable lengths on request.

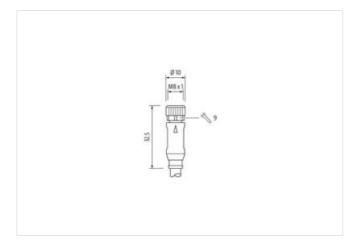
## **Link to Product**

## Illustration

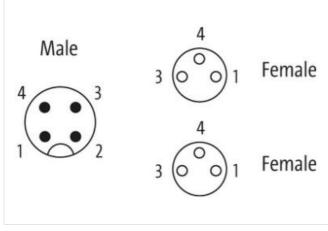












Product may differ from Image





| Cable length   | 7 m               |
|--|-------------------|
| Side 1   |                   |
| Tightening torque                                    | 0,6 Nm            |
| Mounting method                                      | inserted, screwed |
| Coating contact                                      | gold plated       |
| Family construction form                             | M12               |
| Thread   | M12 x 1           |
| suitable for corrugated tube (internal Ø)            | 10 mm             |
| Coding   | A                 |
| Material contact                                     | Copper alloy      |
| Material   | PUR               |
| No. of poles   | 4                 |
| Width across flats                                   | SW13              |
| Degree of protection (EN IEC 60529)                  | IP65, IP66K, IP67 |
| Side 2   |                   |
| Tightening torque                                    | 0,4 Nm            |
| Mounting method                                      | inserted, screwed |
| Coating contact                                      | gold plated       |
| Family construction form                             | M8                |
| Thread   | M8 x 1            |
| suitable for corrugated tube (internal $\emptyset$ ) | 6,5 mm            |
| Coding   | A                 |
| Material contact                                     | Copper alloy      |
| Material   | PUR               |
| No. of poles   | 3                 |
| Width across flats                                   | SW9               |
| Degree of protection (EN IEC 60529)                  | IP65, IP66K, IP67 |
| Side 3   |                   |
| Mounting method                                      | inserted, screwed |
| Family construction form                             | M8                |
| Coding   | A                 |
| No. of poles   | 3                 |

The information in this Product-PDF has been compiled with the utmost care. Liability for the correctness completeness and topicality of the information is restricted to gross negligence. Version: 2024-05-18



stay connected

| Commercial data                          |  |
|--|--|
| ECLASS-6.0                               | 27279218   |
| ECLASS-6.0                               | 27279218   |
| ECLASS-7.0                               | 27279218   |
| ECLASS-7.0                               | 27279218   |
| ECLASS-9.0                               | 27060313   |
| ECLASS-9.0<br>ECLASS-10.1                | 27060313   |
| ECLASS-11.1                              | 27060313   |
| ECLASS-12.0                              | 27060313   |
| ETIM-5.0                                 | EC001855   |
| customs tariff number                    | 85444290   |
| GTIN                                     | 4048879700900  |
| Packaging unit                           | 1  |
|  |  |
| Electrical data   Supply                 |  |
| Operating voltage AC max.                | 50 V   |
| Operating voltage DC max.                | 60 V   |
| Operating voltage AC (UL-listed)         | 30 V   |
| Operating voltage DC (UL-listed)         | 30 V   |
| Current operating per contact max.       | 4 A  |
| Diagnostics                              |  |
| Status indication LED                    | no   |
| Device protection   Electrical           |  |
| Additional condition protection degree   | inserted, screwed  |
| Pollution Degree                         | 3  |
| Rated surge voltage                      | 1,5 kV   |
| Material group (IEC 60664-1)             |  |
| Mechanical data   Material data          |  |
|  | Maded  |
| Coating locking                          | Nickeled   |
| Material gasket                          | FKM  |
| Locking material                         | Zinc die-casting   |
| Mechanical data   Mounting data          |  |
| Mounting method                          | inserted, screwed, Shaking protection                      |
| Environmental characteristics   Climatic |  |
| Operating temperature min.               | -25 °C   |
| Operating temperature max.               | 85 °C  |
| Additional condition temperature range   | depending on cable quality                                 |
| Conformity                               |  |
| Product standard                         | DIN EN 61076-2-101 (M12), DIN EN 61076-2-114 (M8)          |
| Installation   Cable                     | 2.1. 2.1. 3.1. 2. 101 (III.2), 2.11 E1 010/0 2 111 (III.0) |
|  | 000  |
| Cable identification                     | 220  |
| Cable Type                               | 2  |
| Jacket Color                             | gray   |
| Type of Certificate                      | cURus  |
| Amount stranding                         | 1  |
| Stranding                                | 3 wires twisted  |
| wire arrangement                         | brown, black, blue   |
| Cable weight                             | 26,62 g/m  |
| Material jacket                          | PUR  |
| Shore hardness jacket                    | 85 ± 5 Shore A   |
| Freedom from ingredients (jacket)        | lead-free, cadmium-free, CFC-free, silicone-free           |
| Outer-diameter (jacket)                  | 4,3 mm   |

The information in this Product-PDF has been compiled with the utmost care. Liability for the correctness completeness and topicality of the information is restricted to gross negligence. Version: 2024-05-18



| Tolerance outer diameter (sheath)                 | ±5%  |
|---|--|
| Material wire insulation                          | PVC  |
| Amount wires                                      | 3  |
| Outer diameter insulation                         | 1,25 mm  |
| Outer diameter tolerance core insulation          | ±5%  |
| Shore hardness wire insulation                    | 43 ± 5 Shore D                                       |
| Material properties wire insulation               | good machinability                                   |
| Ingredient freeness wire insulation               | lead-free, cadmium-free, CFC-free, silicone-free     |
| Amount strands (wire)                             | 32   |
| Diameter of single wires                          | 0,1 mm   |
| Conductor crosssection (wire)                     | 0,25 mm <sup>2</sup>                                 |
| Material conductor wire                           | Stranded copper wire, bare                           |
| Conductor type (wire)                             | strand class 6                                       |
| Traversing distance (C-track)                     | 5 m @ 25 °C   horizontal                             |
| Travel speed (C-track)                            | 2 Mio. @ 25 °C                                       |
| Nominal voltage AC max.                           | 300 V  |
| Current load capacity (standard)                  | to DIN VDE 0298-4                                    |
| Current load capacity min. wire                   | 4,5 A  |
| Electrical resistance line constant wire          | 79 Ω/km @ 20 °C                                      |
| AC withstand voltage (wire - wire)                | 2 kV @ 60 s  |
| Power frequency withstand voltage (wire - jacket) | 2 kV @ 60 s  |
| Min. operating temperature (static)               | -30 °C   |
| Max. operating temperature (fixed)                | 80 °C  |
| Operating temperature min. (dynamic)              | -5 °C  |
| Operating temperature max. (dynamic)              | 80 °C  |
| Flame resistance                                  | UL 1581 § 1090   IEC 60332-2-2   UL 1581 § 1100 FT2  |
| chemical resistance                               | Good, application-related testing                    |
| Gasoline resistance                               | Good, application-related testing                    |
| Oil resistance                                    | DIN EN 60811-404   Good, application-related testing |
| Bending radius (fixed)                            | 10 x Outer diameter                                  |
| Bending radius (dynamic)                          | 15 x Outer diameter                                  |