

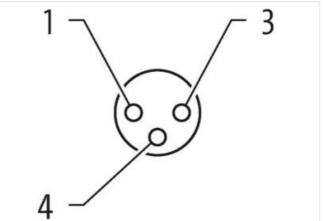
M12 male 0° / M8 female 90° A-cod. LED

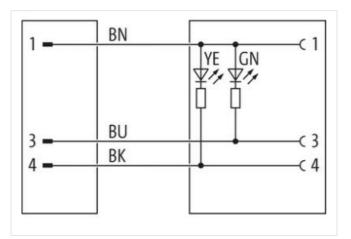
PUR 3x0.25 bk UL/CSA+drag ch. 2.6m

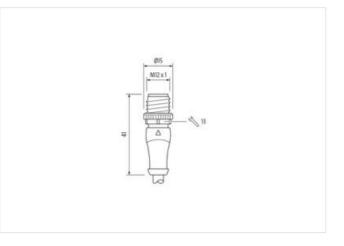
Male straight – female 90° M12 – M8, 3-pole LED (yellow/green) Plastic housings with good resistance against chemicals and oils. The resistance to aggressive media should be individually tested for your application. Further details on request. Further cable lengths on request.

Link to Product









The information in this Product-PDF has been compiled with the utmost care. Liability for the correctness completeness and topicality of the information is restricted to gross negligence. Version: 2024-04-26





Product may differ from Image



Cable length	2,6 m
Side 1	
Tightening torque	0,6 Nm
Mounting method	inserted, screwed
Coating contact	gold plated
Family construction form	M12
Thread	M12 x 1
suitable for corrugated tube (internal \emptyset)	10 mm
Material contact	Copper alloy
Material	PUR
No. of poles	3
Width across flats	SW13
Degree of protection (EN IEC 60529)	IP66K, IP67
Side 2	
Tightening torque	0,4 Nm
Mounting method	inserted, screwed
Coating contact	gold plated
Family construction form	M8
Thread	M8 x 1
suitable for corrugated tube (internal $Ø$)	6,5 mm
Material contact	Copper alloy
Material	PUR
No. of poles	3
Width across flats	SW9
Degree of protection (EN IEC 60529)	IP66K, IP67
Commercial data	
ECLASS-6.0	27279218
ECLASS-7.0	27279218
ECLASS-8.0	27279218
ECLASS-9.0	27060311
ECLASS-10.1	27060311
ECLASS-11.1	27060311

The information in this Product-PDF has been compiled with the utmost care. Liability for the correctness completeness and topicality of the information is restricted to gross negligence. Version: 2024-04-26



ECLASS-12.0	27060311	
ETIM-5.0	EC001855	
customs tariff number	85444290	
GTIN	4048879383844	
Packaging unit	1	
Electrical data Supply		
Operating voltage DC	24 V	
Operating voltage DC min.	18 V	
Operating voltage DC max.	30 V	
Operating voltage DC max. (UL-listed)	30 V	
Current operating per contact max.	4 A	
Current consumption max.	5 mA	
Diagnostics		
Status indication LED	green, yellow	
Device protection Electrical		
Additional condition protection degree	inserted, screwed	
Pollution Degree	3	
Rated surge voltage	0.8 kV	
Material group (IEC 60664-1)		
Mechanical data Material data		
Coating locking	Nickeled	
Coating of fitting	nickel plated	
Material gasket	FKM	
Locking material	Zinc die-casting	
Material screw connection	Zinc die-casting	
Mechanical data Mounting data	-	
Mounting method	inserted, screwed, Shaking protection	
Environmental characteristics Climatic		
Operating temperature min.	-25 °C	
Operating temperature max.	-25 °C	
Additional condition temperature range	depending on cable quality	
Conformity		
-		
Product standard	DIN EN 61076-2-101 (M12), DIN EN 61076-2-114 (M8)	
Installation Cable		
Cable identification	630	
Cable Type	3	
Jacket Color	black	
Type of Certificate	cURus	
Amount stranding	1 2 wires twisted	
Stranding	3 wires twisted brown, black, blue	
wire arrangement No. of bending cycles (C-track)	10 Mio. @ 25 °C	
Cable weigth	26,4 g/m	
Material jacket	PUR	
Shore hardness jacket	90 ± 5 Shore A	
Freedom from ingredients (jacket)	lead-free, cadmium-free, CFC-free, halogen-free, silicone-free	
Outer-diameter (jacket)	4,1 mm	
Tolerance outer diameter (sheath)	±5%	
Material wire insulation	PP	
Amount wires	3	
Outer diameter insulation	1,25 mm	
mation in this Product-PDF has been compiled with the utmost care.		

The information in this Product-PDF has been compiled with the utmost care. Liability for the correctness completeness and topicality of the information is restricted to gross negligence. Version: 2024-04-26



Outer diameter tolerance core insulation	± 5 %
Shore hardness wire insulation	70 ± 5 Shore D
Ingredient freeness wire insulation	lead-free, cadmium-free, CFC-free, halogen-free, silicone-free
Amount strands (wire)	32
Diameter of single wires	0,1 mm
Conductor crosssection (wire)	0,25 mm ²
Material conductor wire	Stranded copper wire, bare
Conductor type (wire)	strand class 6
Traversing distance (C-track)	10 m @ 25 °C horizontal
Current load capacity (standard)	to DIN VDE 0298-4
Current load capacity min. wire	4,5 A
Electrical resistance line constant wire	79 Ω/km @ 20 °C
Nominal voltage power AC max.	300 V
Power frequency withstand voltage power (wire - jacket)	2,5 kV @ 60 s
AC withstand voltage power (wire - wire)	2,5 kV @ 60 s
Min. operating temperature (static)	-40 °C
Max. operating temperature (fixed)	80 °C / 90 °C @ 10000 h Operation
Operating temperature min. (dynamic)	-25 °C
Operating temperature max. (dynamic)	80 °C / 90 °C @ 10000 h Operation
UV resistance	DIN EN ISO 4892-2 A
Flame resistance	UL 1581 § 1090 UL 1581 § 1100 FT2 IEC 60332-2-2
chemical resistance	Good, application-related testing
Gasoline resistance	Good, application-related testing
Oil resistance	Good, application-related testing DIN EN 60811-404
Bending radius (fixed)	5 x Outer diameter
Bending radius (dynamic)	10 x Outer diameter
No. of torsion cycles	2 Mio.
Torsion speed	35 cycles/min
Torsion stress	± 180 °/m

The information in this Product-PDF has been compiled with the utmost care. Liability for the correctness completeness and topicality of the information is restricted to gross negligence. Version: 2024-04-26