

M12 male 0° / M8 female 90° A-cod. LED

PUR 3x0.25 bk UL/CSA 1m

⚠ NOTICE ⚠ PRODUCT IS DISCONTINUED. PLEASE HAVE A LOOK AT THE ALTERNATIVE PRODUCTS.

Male straight – female 90° Zinc die casting, save-cover coated M12 – M8, 3-pole


LED (yellow/green)

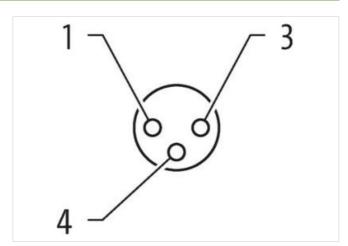
Plastic housings with good resistance against chemicals and oils.

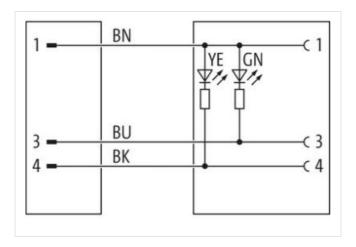
The resistance to aggressive media should be individually tested for your application. Further details on request. Further cable lengths on request.

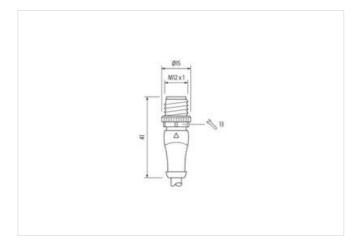
Link to Product

Illustration





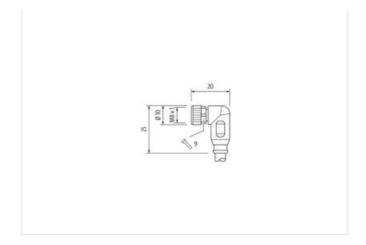






stay connected





Product may differ from Image





Cable length	1 m
Side 1	
Tightening torque	0,6 Nm
Mounting method	inserted, screwed
Coating contact	gold plated
Family construction form	M12
Thread	M12 x 1
suitable for corrugated tube (internal Ø)	10 mm
Material contact	Copper alloy
Material	PUR
No. of poles	3
Width across flats	SW13
Degree of protection (EN IEC 60529)	IP66K, IP67
Side 2	
Tightening torque	0,4 Nm
Mounting method	inserted, screwed
Coating contact	gold plated
Family construction form	M8
Thread	M8 x 1
suitable for corrugated tube (internal Ø)	6,5 mm
Material contact	Copper alloy
Material	PUR
No. of poles	3
Width across flats	SW9
Degree of protection (EN IEC 60529)	IP66K, IP67
Commercial data	
ECLASS-6.0	27279218
ECLASS-6.1	27279218
ECLASS-7.0	27279218
ECLASS-8.0	27279218
ECLASS-9.0	27060311
ECLASS-10.1	27060311



stay connected

ECLASS-11.1 27060311 ETIM-5.0 27060311 ETIM-5.0 EC01855 customs tariff number 85444290 GTIN 4048879159418 Packaging unit 1 Electrical data Supply Operating voltage DC 24 V Operating voltage DC max. 90 V Operating voltage DC max. 30 V Operating voltage DC max. (UL-listed) 30 V Current operating voltage DC max. 4 A Current consumption max. 5 mA Diagnostics Status indication LED green, yellow Device protection Electrical Additional condition protection degree inserted, screwed Pollution Degree 3 Rated surge voltage 0,8 kV Material group (IEC 60664-1) I Mechanical data Material data Coating locking nickel plated Material gasket FKM Locking material Zinc die-casting Material screw connection Zinc die-casting Mechanical data Mounting data Mounting method inserted, screwed, Shaking protection Environmental characteristics Climatic Operating temperature max. 85 °C Operating temperature max. 92 °C Operating temperature max. 93 °C Operat	
ETIM-5.0 EC001855 customs tariff number 85444290 GTIN 4048879159418 Packaging unit 1 Electrical data Suppty Operating voltage DC 24 V Operating voltage DC min. 18 V Operating voltage DC max. 30 V Operating voltage DC max. (UL-listed) 30 V Operating voltage Nax. (UL-listed) 30 V Operating fitting Nax. (UL-listed) 40 V Operating fitting Nax. (UL-listed) 40 V Operating voltage Nax. (UL-listed) 40 V Operating material Zinc die-casting Material screw connection Vax. (UL-listed) 40 V Operating memperature min25 °C Operating temperature max. 85 °C Operating temperature max. 65 °C Operating temperature max. 65 °C	
customs tariff number 85444290 GTIN 4048879159418 Packaging unit 1 Electrical data Supply Operating voltage DC 24 V Operating voltage DC max. (Derating voltage DC max. 30 V Operating voltage DC max. (UL-listed) 30 V Current operating per contact max. 4 A Current consumption max. 5 mA Diagnostics Status indication LED green, yellow Device protection Electrical Additional condition protection degree inserted, screwed Pollution Degree 3 Rated surge voltage 0, 3k V Material group (IEC 60664-1) I Mechanical data Material data Coating of fitting nickel plated Material gasket FKM Locking material Zinc die-casting Mechanical data Mounting data Mounting method inserted, screwed, Shaking protection Environmental characteristics Climatic Operating temperature min25 °C Operating temperature max. 85 °C Additional condition temperature range depending on cable quality	
GTIN 404879159418 Packaging unit 1 Electrical data Supply Operating voltage DC 24 V Operating voltage DC 30 V Operating voltage DC min. 18 V Operating voltage DC max. 30 V Operating voltage DC max. 4 A Operating voltage DC max. 4 A Current operating per contact max. 5 mA Diagnostics Status indication LED green, yellow Device protection Electrical Additional condition protection degree inserted, screwed Pollution Degree 3 Rated surge voltage 06664-1) I Mechanical data Material data Coating locking nickel plated Material gasket FKM Clocking material Zinc die-casting Material screw connection Zinc die-casting Mechanical data Mounting data Mounting method inserted, screwed, Shaking protection Environmental characteristics Climatic Coperating temperature min25 °C Operating temperature max. 85 °C Additional condition temperature range depending on cable quality	
Packaging unit 1 Electrical data Supply Operating voltage DC 24 V Operating voltage DC min. 18 V Operating voltage DC max. 30 V Operating voltage DC max. (UL-listed) 4 A Ourrent consumption max. 5 mA Diagnostics Status indication LED green, yellow Device protection Electrical Additional condition protection degree inserted, screwed Pollution Degree 3 Rated surge voltage 0,8 kV Material group (IEC 60664-1) I Mechanical data Material data Coating locking Nickeled Coating locking nickel plated Material gasket FKM Locking material Zinc die-casting Material screw connection Zinc die-casting Material screw connection Zinc die-casting Mechanical data Mounting data Mounting method inserted, screwed, Shaking protection Environmental characteristics Climatic Operating temperature min25 °C Operating temperature max. 85 °C Additional condition temperature range depending on cable quality	
Electrical data Supply Operating voltage DC 24 V Operating voltage DC max. 30 V Operating voltage DC max. 30 V Operating voltage DC max. (U.1-listed) 30 V Operating per contact max. 4 A Current consumption max. 5 mA Diagnostics Status indication LED green, yellow Device protection Electrical Additional condition protection degree inserted, screwed Pollution Degree 3 Rated surge voltage 0,8 kV Material group (IEC 60664-1) I Mechanical data Material data Coating locking nickel plated Material gasket FKM Locking material Zinc die-casting Mechanical data Mounting data Mounting method inserted, screwed, Shaking protection Environmental characteristics Climatic Operating temperature min25 °C Operating temperature max. 85 °C Additional condition temperature range depending on cable quality	
Operating voltage DC min. 18 V Operating voltage DC max. 30 V Operating voltage DC max. (UL-listed) 30 V Current operating per contact max. 4 A Current consumption max. 5 mA Diagnostics Status indication LED green, yellow Device protection Electrical Additional condition protection degree inserted, screwed Pollution Degree 3 Rated surge voltage 0,8 kV Material group (IEC 60664-1) I Mechanical data Material data Coating locking Nickeled Coating of fitting nickel plated Material gasket FKM Locking material 2 incide-casting Material screw connection 2 inserted, screwed, Shaking protection Mechanical data Mounting data Mounting method inserted, screwed, Shaking protection Environmental characteristics Climatic Operating temperature min25 °C Operating temperature max. 85 °C Additional condition temperature range depending on cable quality	
Operating voltage DC min. 18 V Operating voltage DC max. 30 V Operating voltage DC max. (UL-listed) 30 V Current operating per contact max. 4 A Current consumption max. 5 mA Diagnostics Status indication LED green, yellow Device protection Electrical Additional condition protection degree inserted, screwed Pollution Degree 3 Rated surge voltage 0,8 kV Material group (IEC 60664-1) I Mechanical data Material data Coating locking Nickeled Coating of fitting nickel plated Material gasket FKM Locking material Time die-casting Material screw connection Zinc die-casting Mechanical data Mounting data Mounting method inserted, screwed, Shaking protection Environmental characteristics Climatic Operating temperature min25 °C Operating temperature max. 85 °C Additional condition temperature range depending on cable quality	
Operating voltage DC max. 30 V Operating voltage DC max. (UL-listed) 30 V Current operating per contact max. 4 A Current operating per contact max. 5 mA Diagnostics Status indication LED green, yellow Device protection Electrical Additional condition protection degree inserted, screwed Pollution Degree 3 Rated surge voltage 0,8 kV Material group (IEC 60664-1) I Mechanical data Material data Coating locking Nickeled Coating locking nickel plated Material gasket FKM Locking material Zinc die-casting Material screw connection Zinc die-casting Mechanical data Mounting data Mounting method inserted, screwed, Shaking protection Environmental characteristics Climatic Operating temperature min25 °C Operating temperature max. 85 °C Additional condition temperature range depending on cable quality	
Operating voltage DC max. (UL-listed) 30 V Current operating per contact max. 4 A Current consumption max. 5 mA Diagnostics Status indication LED green, yellow Device protection Electrical Additional condition protection degree inserted, screwed Pollution Degree 3 Rated surge voltage 0,8 kV Material group (IEC 60664-1) I Mechanical data Material data Coating locking Nickeled Coating of fitting nickel plated Material gasket FKM Locking material Zinc die-casting Material screw connection Zinc die-casting Mechanical data Mounting data Mounting method inserted, screwed, Shaking protection Environmental characteristics Climatic Operating temperature min25 °C Operating temperature max. 85 °C Additional condition temperature range depending on cable quality	
Current operating per contact max. 4 A Current consumption max. 5 mA Diagnostics Status indication LED green, yellow Device protection Electrical Additional condition protection degree inserted, screwed Pollution Degree 3 Rated surge voltage 0,8 kV Material group (IEC 60664-1) I Mechanical data Material data Coating locking Nickeled Coating of fitting nickel plated Material gasket FKM Locking material Zinc die-casting Material screw connection Zinc die-casting Mechanical data Mounting data Mounting method inserted, screwed, Shaking protection Environmental characteristics Climatic Operating temperature min25 °C Operating temperature max. 85 °C Additional condition temperature range depending on cable quality	
Current consumption max. 5 mA Diagnostics Status indication LED green, yellow Device protection Electrical Additional condition protection degree inserted, screwed Pollution Degree 3 Rated surge voltage 0,8 kV Material group (IEC 60664-1) I Mechanical data Material data Coating locking Nickeled Coating of fitting nickel plated Material gasket FKM Locking material Zinc die-casting Material screw connection Zinc die-casting Mechanical data Mounting data Mounting method inserted, screwed, Shaking protection Environmental characteristics Climatic Operating temperature min25 °C Operating temperature max. 85 °C Additional condition temperature range depending on cable quality	
Status indication LED green, yellow Device protection Electrical Additional condition protection degree inserted, screwed Pollution Degree 3 Rated surge voltage 0,8 kV Material group (IEC 60664-1) I Mechanical data Material data Coating locking Nickeled Coating of fitting nickel plated Material gasket FKM Locking material Zinc die-casting Material screw connection Zinc die-casting Mechanical data Mounting data Mounting method inserted, screwed, Shaking protection Environmental characteristics Climatic Operating temperature min25 °C Operating temperature max. 85 °C Additional condition temperature range depending on cable quality	
Status indication LED green, yellow Device protection Electrical Additional condition protection degree inserted, screwed Pollution Degree 3 Rated surge voltage 0,8 kV Material group (IEC 60664-1) I Mechanical data Material data Coating locking Nickeled Coating of fitting nickel plated Material gasket FKM Locking material Zinc die-casting Material screw connection Zinc die-casting Mechanical data Mounting data Mounting method inserted, screwed, Shaking protection Environmental characteristics Climatic Operating temperature max. 85 °C Additional condition temperature range depending on cable quality	
Device protection Electrical Additional condition protection degree inserted, screwed Pollution Degree 3 Rated surge voltage 0,8 kV Material group (IEC 60664-1) I Mechanical data Material data Coating locking Nickeled Coating of fitting nickel plated Material gasket FKM Locking material Zinc die-casting Material screw connection Zinc die-casting Mechanical data Mounting data Mounting method inserted, screwed, Shaking protection Environmental characteristics Climatic Operating temperature min25 °C Operating temperature max. 85 °C Additional condition temperature range depending on cable quality	
Additional condition protection degree inserted, screwed Pollution Degree 3 Rated surge voltage 0,8 kV Material group (IEC 60664-1) I Mechanical data Material data Coating locking Nickeled Coating of fitting nickel plated Material gasket FKM Locking material Zinc die-casting Material screw connection Zinc die-casting Mechanical data Mounting data Mounting method inserted, screwed, Shaking protection Environmental characteristics Climatic Operating temperature min25 °C Operating temperature max. 85 °C Additional condition temperature range depending on cable quality	
Pollution Degree 3 Rated surge voltage 0,8 kV Material group (IEC 60664-1) I Mechanical data Material data Coating locking Nickeled Coating of fitting nickel plated Material gasket FKM Locking material Zinc die-casting Material screw connection Zinc die-casting Mechanical data Mounting data Mounting method inserted, screwed, Shaking protection Environmental characteristics Climatic Operating temperature min25 °C Operating temperature max. 85 °C Additional condition temperature range depending on cable quality	
Rated surge voltage 0,8 kV Material group (IEC 60664-1) I Mechanical data Material data Coating locking Nickeled Coating of fitting nickel plated Material gasket FKM Locking material Zinc die-casting Material screw connection Zinc die-casting Mechanical data Mounting data Mounting method inserted, screwed, Shaking protection Environmental characteristics Climatic Operating temperature min25 °C Additional condition temperature range depending on cable quality	
Material group (IEC 60664-1) Mechanical data Material data Coating locking Nickeled Coating of fitting nickel plated Material gasket FKM Locking material Zinc die-casting Material screw connection Zinc die-casting Mechanical data Mounting data Mounting method inserted, screwed, Shaking protection Environmental characteristics Climatic Operating temperature min25 °C Operating temperature max. 85 °C Additional condition temperature range depending on cable quality	
Mechanical data Material data Coating locking Nickeled Coating of fitting nickel plated Material gasket FKM Locking material Zinc die-casting Material screw connection Zinc die-casting Mechanical data Mounting data Mounting method inserted, screwed, Shaking protection Environmental characteristics Climatic Operating temperature min. -25 °C Operating temperature max. 85 °C Additional condition temperature range depending on cable quality	
Coating locking Nickeled Coating of fitting nickel plated Material gasket FKM Locking material Zinc die-casting Material screw connection Zinc die-casting Mechanical data Mounting data Mounting method inserted, screwed, Shaking protection Environmental characteristics Climatic Operating temperature min25 °C Operating temperature max. 85 °C Additional condition temperature range depending on cable quality	
Coating of fitting nickel plated Material gasket FKM Locking material Zinc die-casting Material screw connection Zinc die-casting Mechanical data Mounting data Mounting method inserted, screwed, Shaking protection Environmental characteristics Climatic Operating temperature min25 °C Operating temperature max. 85 °C Additional condition temperature range depending on cable quality	
Material gasket FKM Locking material Zinc die-casting Material screw connection Zinc die-casting Mechanical data Mounting data Mounting method inserted, screwed, Shaking protection Environmental characteristics Climatic Operating temperature min25 °C Operating temperature max. 85 °C Additional condition temperature range depending on cable quality	
Locking material Material screw connection Zinc die-casting Mechanical data Mounting data Mounting method inserted, screwed, Shaking protection Environmental characteristics Climatic Operating temperature min. -25 °C Operating temperature max. 85 °C Additional condition temperature range depending on cable quality	
Mechanical data Mounting data Mounting method inserted, screwed, Shaking protection Environmental characteristics Climatic Operating temperature min25 °C Operating temperature max. 85 °C Additional condition temperature range depending on cable quality	
Mounting method inserted, screwed, Shaking protection Environmental characteristics Climatic Operating temperature min25 °C Operating temperature max. 85 °C Additional condition temperature range depending on cable quality	
Environmental characteristics Climatic Operating temperature min. Operating temperature max. 85 °C Additional condition temperature range depending on cable quality	
Operating temperature min. -25 °C Operating temperature max. 85 °C Additional condition temperature range depending on cable quality	
Operating temperature max. 85 °C Additional condition temperature range depending on cable quality	
Additional condition temperature range depending on cable quality	
Conformity	
Product standard DIN EN 61076-2-101 (M12), DIN EN 61076-2-114 (M8)	
Installation Cable	
Cable identification 620	
Cable Type 2	
Jacket Color black	
Type of Certificate cURus	
Amount stranding 1	
Stranding 3 wires twisted	
wire arrangement brown, black, blue	
Traversing distance (C-track) 5 m @ 25 °C horizontal	
Travel speed (C-track) 2 Mio. @ 25 °C	
Cable weigth 26,62 g/m	
Material jacket PUR	
Shore hardness jacket 85 ± 5 Shore A	
Freedom from ingredients (jacket) lead-free, cadmium-free, CFC-free, silicone-free	
Outer-diameter (jacket) 4,3 mm	
Tolerance outer diameter (sheath) ± 5 %	
Material wire insulation PVC	



Amount wires	3
Outer diameter insulation	1,25 mm
Outer diameter tolerance core insulation	± 5 %
Shore hardness wire insulation	43 ± 5 Shore D
Material properties wire insulation	good machinability
Ingredient freeness wire insulation	lead-free, cadmium-free, CFC-free, silicone-free
Amount strands (wire)	32
Diameter of single wires	0,1 mm
Conductor crosssection (wire)	0,25 mm ²
Material conductor wire	Stranded copper wire, bare
Conductor type (wire)	strand class 6
Nominal voltage AC max.	300 V
Current load capacity (standard)	to DIN VDE 0298-4
Current load capacity min. wire	4,5 A
Electrical resistance line constant wire	79 Ω/km @ 20 °C
AC withstand voltage (wire - wire)	2 kV @ 60 s
Power frequency withstand voltage (wire - jacket)	2 kV @ 60 s
Min. operating temperature (static)	-30 °C
Max. operating temperature (fixed)	80 °C
Operating temperature min. (dynamic)	-5 °C
Operating temperature max. (dynamic)	80 °C
UV resistance	DIN EN ISO 4892-2 A
Flame resistance	IEC 60332-2-2 UL 1581 § 1100 FT2 UL 1581 § 1090
chemical resistance	Good, application-related testing
Gasoline resistance	Good, application-related testing
Oil resistance	DIN EN 60811-404 Good, application-related testing
Bending radius (fixed)	10 x Outer diameter
Bending radius (dynamic)	15 x Outer diameter