


## M12 male 0° / M8 female 90° A-cod.

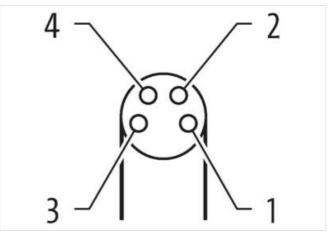
PUR 4x0.25 bk UL/CSA+drag ch. 3.5m

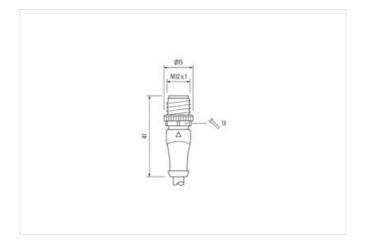
Male straight – female 90° M12 – M8, 4-pole Plastic housings with good resistance against chemicals and oils. The resistance to aggressive media should be individually tested for your application. Further details on request. Further cable lengths on request.

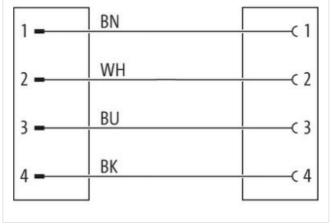
## Link to Product

## Illustration



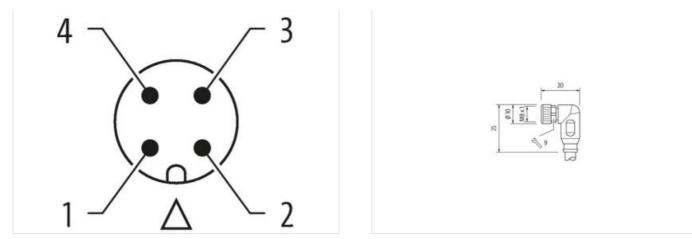






The information in this Product-PDF has been compiled with the utmost care. Liability for the correctness completeness and topicality of the information is restricted to gross negligence. Version: 2024-04-26





Product may differ from Image



Cable length	3,5 m
Side 1	
Tightening torque	0,6 Nm
Mounting method	inserted, screwed
Family construction form	M12
Thread	M12 x 1
suitable for corrugated tube (internal Ø)	10 mm
Cable outlet	straight
Coding	A
Material	PUR
No. of poles	4
Width across flats	SW13
Side 2	
Tightening torque	0,4 Nm
Mounting method	inserted, screwed
Family construction form	M8
Thread	M8 x 1
suitable for corrugated tube (internal Ø)	6,5 mm
Cable outlet	angled
Coding	A
Material	PUR
No. of poles	4
Width across flats	SW9
Commercial data	
ECLASS-6.0	27279218
ECLASS-7.0	27279218
ECLASS-8.0	27279218
ECLASS-9.0	27060311
ECLASS-10.1	27060311
ECLASS-11.1	27060311
ECLASS-12.0	27060311
ETIM-5.0	EC001855

The information in this Product-PDF has been compiled with the utmost care. Liability for the correctness completeness and topicality of the information is restricted to gross negligence. Version: 2024-04-26



customs tariff number	85444290
GTIN	4048879160155
Packaging unit	1
Electrical data   Supply	
Operating voltage AC max.	50 V
Operating voltage DC max.	60 V
Operating voltage AC (UL-listed)	30 V
Operating voltage DC (UL-listed)	30 V
Current operating per contact max.	4 A
Device protection   Electrical	
•	
Degree of protection (EN IEC 60529)	IP65, IP67, IP66K
Additional condition protection degree	inserted, screwed
Pollution Degree	3
Rated surge voltage	1,5 kV
Material group (IEC 60664-1)	
Mechanical data   Material data	
Coating locking	Nickeled
Coating of fitting	nickel plated
Color housing	black
Color contact carrier	green
Locking material	Zinc die-casting
Material screw connection	Zinc die-casting
Mechanical data   Mounting data	
Mounting method	inserted, screwed, Shaking protection
Environmental characteristics   Climatic	
Operating temperature min.	-25 °C
Operating temperature min. Operating temperature max.	-25 °C 85 °C
· · · ·	
Operating temperature max.	85 °C
Operating temperature max. Additional condition temperature range	85 °C
Operating temperature max. Additional condition temperature range Conformity Product standard	85 °C depending on cable quality
Operating temperature max. Additional condition temperature range Conformity Product standard Installation   Cable	85 °C depending on cable quality DIN EN 61076-2-101 (M12), DIN EN 61076-2-114 (M8)
Operating temperature max. Additional condition temperature range Conformity Product standard Installation   Cable Cable identification	85 °C depending on cable quality DIN EN 61076-2-101 (M12), DIN EN 61076-2-114 (M8) 631
Operating temperature max. Additional condition temperature range Conformity Product standard Installation   Cable Cable identification Cable Type	85 °C depending on cable quality DIN EN 61076-2-101 (M12), DIN EN 61076-2-114 (M8) 631 3
Operating temperature max. Additional condition temperature range Conformity Product standard Installation   Cable Cable identification Cable Type Jacket Color	85 °C   depending on cable quality   DIN EN 61076-2-101 (M12), DIN EN 61076-2-114 (M8)   631   3   black
Operating temperature max. Additional condition temperature range Conformity Product standard Installation   Cable Cable identification Cable Type Jacket Color Type of Certificate	85 °C   depending on cable quality   DIN EN 61076-2-101 (M12), DIN EN 61076-2-114 (M8)   631   3   black   cURus
Operating temperature max. Additional condition temperature range Conformity Product standard Installation   Cable Cable identification Cable Type Jacket Color Type of Certificate Amount stranding	85 °C   depending on cable quality   DIN EN 61076-2-101 (M12), DIN EN 61076-2-114 (M8)   631   3   black   cURus   1
Operating temperature max.   Additional condition temperature range   Conformity   Product standard   Installation   Cable   Cable identification   Cable Type   Jacket Color   Type of Certificate   Amount stranding   Stranding	85 °C depending on cable quality DIN EN 61076-2-101 (M12), DIN EN 61076-2-114 (M8) 631 631 3 black cURus 1 4 wires twisted
Operating temperature max.   Additional condition temperature range   Conformity   Product standard   Installation   Cable   Cable identification   Cable Type   Jacket Color   Type of Certificate   Amount stranding   Stranding   wire arrangement	85 °C   depending on cable quality   DIN EN 61076-2-101 (M12), DIN EN 61076-2-114 (M8)   631   631   3   black   cURus   1   4 wires twisted   brown, black, blue, white
Operating temperature max.   Additional condition temperature range   Conformity   Product standard   Installation   Cable   Cable identification   Cable Type   Jacket Color   Type of Certificate   Amount stranding   Stranding   wire arrangement   No. of bending cycles (C-track)	85 °C   depending on cable quality   DIN EN 61076-2-101 (M12), DIN EN 61076-2-114 (M8)   631   3   black   cURus   1   4 wires twisted   brown, black, blue, white   10 Mio. @ 25 °C
Operating temperature max.   Additional condition temperature range   Conformity   Product standard   Installation   Cable   Cable identification   Cable Type   Jacket Color   Type of Certificate   Amount stranding   Stranding   wire arrangement   No. of bending cycles (C-track)   Cable weigth	85 °C   depending on cable quality   DIN EN 61076-2-101 (M12), DIN EN 61076-2-114 (M8)   631   3   black   cURus   1   4 wires twisted   brown, black, blue, white   10 Mio. @ 25 °C   33 g/m
Operating temperature max.   Additional condition temperature range   Conformity   Product standard   Installation   Cable   Cable identification   Cable Type   Jacket Color   Type of Certificate   Amount stranding   Stranding   wire arrangement   No. of bending cycles (C-track)   Cable weigth   Material jacket	85 °C   depending on cable quality   DIN EN 61076-2-101 (M12), DIN EN 61076-2-114 (M8)   631   3   black   cURus   1   4 wires twisted   brown, black, blue, white   10 Mio. @ 25 °C   33 g/m   PUR
Operating temperature max.   Additional condition temperature range   Conformity   Product standard   Installation   Cable   Cable identification   Cable Type   Jacket Color   Type of Certificate   Amount stranding   Stranding   wire arrangement   No. of bending cycles (C-track)   Cable weigth   Material jacket   Shore hardness jacket	85 °C   depending on cable quality   DIN EN 61076-2-101 (M12), DIN EN 61076-2-114 (M8)   631   631   3   black   cURus   1   4 wires twisted   brown, black, blue, white   10 Mio. @ 25 °C   33 g/m   PUR   90 ± 5 Shore A
Operating temperature max.   Additional condition temperature range   Conformity   Product standard   Installation   Cable   Cable identification   Cable Type   Jacket Color   Type of Certificate   Amount stranding   Stranding   wire arrangement   No. of bending cycles (C-track)   Cable weigth   Material jacket   Shore hardness jacket   Freedom from ingredients (jacket)	85 °C   depending on cable quality   DIN EN 61076-2-101 (M12), DIN EN 61076-2-114 (M8)   631   3   black   cURus   1   4 wires twisted   brown, black, blue, white   10 Mio. @ 25 °C   33 g/m   PUR   90 ± 5 Shore A   lead-free, cadmium-free, CFC-free, halogen-free, silicone-free
Operating temperature max.   Additional condition temperature range   Conformity   Product standard   Installation   Cable   Cable identification   Cable identification   Cable Type   Jacket Color   Type of Certificate   Amount stranding   Stranding   wire arrangement   No. of bending cycles (C-track)   Cable weigth   Material jacket   Shore hardness jacket   Freedom from ingredients (jacket)   Outer-diameter (jacket)	85 °C   depending on cable quality   DIN EN 61076-2-101 (M12), DIN EN 61076-2-114 (M8)   631   3   black   cURus   1   4 wires twisted   brown, black, blue, white   10 Mio. @ 25 °C   33 g/m   PUR   90 ± 5 Shore A   lead-free, cadmium-free, CFC-free, halogen-free, silicone-free   4,5 mm
Operating temperature max.   Additional condition temperature range   Conformity   Product standard   Installation   Cable   Cable identification   Cable Type   Jacket Color   Type of Certificate   Amount stranding   Stranding   wire arrangement   No. of bending cycles (C-track)   Cable weigth   Material jacket   Shore hardness jacket   Freedom from ingredients (jacket)	85 °C   depending on cable quality   DIN EN 61076-2-101 (M12), DIN EN 61076-2-114 (M8)   631   3   black   cURus   1   4 wires twisted   brown, black, blue, white   10 Mio. @ 25 °C   33 g/m   PUR   90 ± 5 Shore A   lead-free, cadmium-free, CFC-free, halogen-free, silicone-free
Operating temperature max.   Additional condition temperature range   Conformity   Product standard   Installation   Cable   Cable identification   Cable identification   Cable Type   Jacket Color   Type of Certificate   Amount stranding   Stranding   wire arrangement   No. of bending cycles (C-track)   Cable weigth   Material jacket   Shore hardness jacket   Freedom from ingredients (jacket)   Outer-diameter (jacket)   Tolerance outer diameter (sheath)	85 °C   depending on cable quality   DIN EN 61076-2-101 (M12), DIN EN 61076-2-114 (M8)   631   3   black   cURus   1   4 wires twisted   brown, black, blue, white   10 Mio. @ 25 °C   33 g/m   PUR   90 ± 5 Shore A   lead-free, cadmium-free, CFC-free, halogen-free, silicone-free   4,5 mm   ± 5 %
Operating temperature max.   Additional condition temperature range   Conformity   Product standard   Installation   Cable   Cable identification   Cable Identification   Cable Type   Jacket Color   Type of Certificate   Amount stranding   Stranding   wire arrangement   No. of bending cycles (C-track)   Cable weigth   Material jacket   Shore hardness jacket   Freedom from ingredients (jacket)   Outer-diameter (jacket)   Tolerance outer diameter (sheath)   Material wire insulation   Amount wires	85 °C   depending on cable quality   DIN EN 61076-2-101 (M12), DIN EN 61076-2-114 (M8)   631   3   black   cURus   1   4 wires twisted   brown, black, blue, white   10 Mio. @ 25 °C   33 g/m   PUR   90 ± 5 Shore A   lead-free, cadmium-free, CFC-free, halogen-free, silicone-free   4,5 mm   ± 5 %   PP   4
Operating temperature max.   Additional condition temperature range   Conformity   Product standard   Installation   Cable   Cable identification   Cable Type   Jacket Color   Type of Certificate   Amount stranding   Stranding   wire arrangement   No. of bending cycles (C-track)   Cable weigth   Material jacket   Shore hardness jacket   Freedom from ingredients (jacket)   Outer-diameter (jacket)   Tolerance outer diameter (sheath)   Material wire insulation	85 °C   depending on cable quality   DIN EN 61076-2-101 (M12), DIN EN 61076-2-114 (M8)   631   3   black   cURus   1   4 wires twisted   brown, black, blue, white   10 Mio. @ 25 °C   33 g/m   PUR   90 ± 5 Shore A   lead-free, cadmium-free, CFC-free, halogen-free, silicone-free   4,5 mm   ± 5 %   PP   4   1,25 mm
Operating temperature max.   Additional condition temperature range   Conformity   Product standard   Installation   Cable   Cable identification   Cable Identification   Cable Type   Jacket Color   Type of Certificate   Amount stranding   Stranding   wire arrangement   No. of bending cycles (C-track)   Cable weigth   Material jacket   Shore hardness jacket   Freedom from ingredients (jacket)   Outer-diameter (jacket)   Tolerance outer diameter (sheath)   Material wire insulation   Amount wires   Outer diameter insulation	85 °C   depending on cable quality   DIN EN 61076-2-101 (M12), DIN EN 61076-2-114 (M8)   631   3   black   cURus   1   4 wires twisted   brown, black, blue, white   10 Mio. @ 25 °C   33 g/m   PUR   90 ± 5 Shore A   lead-free, cadmium-free, CFC-free, halogen-free, silicone-free   4,5 mm   ± 5 %   PP   4   1,25 mm   ± 5 %
Operating temperature max.   Additional condition temperature range   Conformity   Product standard   Installation   Cable   Cable identification   Cable Type   Jacket Color   Type of Certificate   Amount stranding   Stranding   wire arrangement   No. of bending cycles (C-track)   Cable weigth   Material jacket   Shore hardness jacket   Freedom from ingredients (jacket)   Outer-diameter (jacket)   Tolerance outer diameter (sheath)   Material wire insulation   Amount wires   Outer diameter insulation   Outer diameter tolerance core insulation	85 °C   depending on cable quality   DIN EN 61076-2-101 (M12), DIN EN 61076-2-114 (M8)   631   3   black   cURus   1   4 wires twisted   brown, black, blue, white   10 Mio. @ 25 °C   33 g/m   PUR   90 ± 5 Shore A   lead-free, cadmium-free, CFC-free, halogen-free, silicone-free   4,5 mm   ± 5 %   PP   4   1,25 mm

The information in this Product-PDF has been compiled with the utmost care. Liability for the correctness completeness and topicality of the information is restricted to gross negligence. Version: 2024-04-26



Amount strands (wire)	32
Diameter of single wires	0,1 mm
Conductor crosssection (wire)	0,25 mm <sup>2</sup>
Material conductor wire	Stranded copper wire, bare
Conductor type (wire)	strand class 6
Traversing distance (C-track)	10 m @ 25 °C   horizontal
Current load capacity (standard)	to DIN VDE 0298-4
Current load capacity min. wire	3,6 A
Electrical resistance line constant wire	79 Ω/km @ 20 °C
Nominal voltage power AC max.	300 V
Power frequency withstand voltage power (wire - jacket)	2,5 kV @ 60 s
AC withstand voltage power (wire - wire)	2,5 kV @ 60 s
Min. operating temperature (static)	-40 °C
Max. operating temperature (fixed)	80 °C / 90 °C @ 10000 h Operation
Operating temperature min. (dynamic)	-25 °C
Operating temperature max. (dynamic)	80 °C / 90 °C @ 10000 h Operation
UV resistance	DIN EN ISO 4892-2 A
Flame resistance	UL 1581 § 1090   UL 1581 § 1100 FT2   IEC 60332-2-2
chemical resistance	Good, application-related testing
Gasoline resistance	Good, application-related testing
Oil resistance	Good, application-related testing   DIN EN 60811-404
Bending radius (fixed)	5 x Outer diameter
Bending radius (dynamic)	10 x Outer diameter
No. of torsion cycles	2 Mio.
Torsion speed	35 cycles/min
Torsion stress	± 180 °/m

The information in this Product-PDF has been compiled with the utmost care. Liability for the correctness completeness and topicality of the information is restricted to gross negligence. Version: 2024-04-26