

## M12 male 0° / M8 female 90° A-cod.

PUR 4x0.25 gy UL/CSA 2m

## ⚠ NOTICE ⚠ PRODUCT IS DISCONTINUED. PLEASE HAVE A LOOK AT THE ALTERNATIVE PRODUCTS.

Male straight - female 90°


M12 - M8, 4-pole

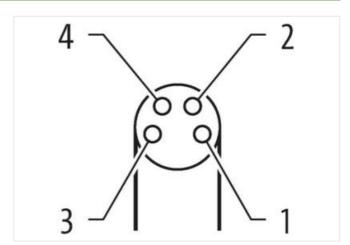
Plastic housings with good resistance against chemicals and oils.

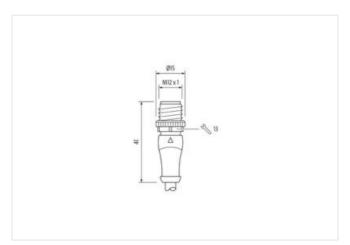
The resistance to aggressive media should be individually tested for your application. Further details on request. Further cable lengths on request.

## **Link to Product**

## Illustration



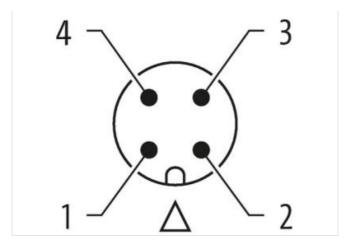


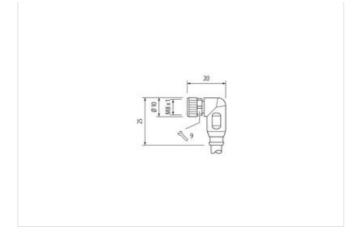






stay connected

















Cable length	2 m
Side 1	
Tightening torque	0,6 Nm
Mounting method	inserted, screwed
Family construction form	M12
Thread	M12 x 1
suitable for corrugated tube (internal Ø)	10 mm
Cable outlet	straight
Coding	A
Material	PUR
No. of poles	4
Width across flats	SW13
Side 2	
Tightening torque	0,4 Nm
Mounting method	inserted, screwed
Family construction form	M8
Thread	M8 x 1
suitable for corrugated tube (internal Ø)	6,5 mm
Cable outlet	angled
Coding	A
Material	PUR
No. of poles	4
Width across flats	SW9
Commercial data	
ECLASS-6.0	27279218
ECLASS-6.1	27279218
ECLASS-7.0	27279218
ECLASS-8.0	27279218
ECLASS-9.0	27060311
ECLASS-10.1	27060311
ECLASS-11.1	27060311
ECLASS-12.0	27060311



stay connected

ETIM-5.0	EC001855
customs tariff number	85444290
GTIN	4048879160506
Packaging unit	1
Electrical data   Supply	
	50 V
Operating voltage AC max.	
Operating voltage DC max.  Operating voltage AC (UL-listed)	60 V 30 V
	**
Operating voltage DC (UL-listed)  Current operating per contact max.	30 V
	4 A
Device protection   Electrical	
Degree of protection (EN IEC 60529)	IP65, IP67, IP66K
Additional condition protection degree	inserted, screwed
Pollution Degree	3
Rated surge voltage	1,5 kV
Material group (IEC 60664-1)	
Mechanical data   Material data	
Coating locking	Nickeled
Coating of fitting	nickel plated
Color housing	black
Color contact carrier	green
Locking material	Zinc die-casting
Material screw connection	Zinc die-casting
Mechanical data   Mounting data	
Mounting method	inserted, screwed, Shaking protection
Environmental characteristics   Climatic	
Operating temperature min.	-25 °C
Operating temperature max.	85 °C
Operating temperature max.  Additional condition temperature range	
Operating temperature max.	85 °C depending on cable quality
Operating temperature max.  Additional condition temperature range  Conformity  Product standard	85 °C
Operating temperature max.  Additional condition temperature range  Conformity  Product standard  Installation   Cable	85 °C depending on cable quality  DIN EN 61076-2-101 (M12), DIN EN 61076-2-114 (M8)
Operating temperature max.  Additional condition temperature range  Conformity  Product standard  Installation   Cable  Cable identification	85 °C  depending on cable quality  DIN EN 61076-2-101 (M12), DIN EN 61076-2-114 (M8)  221
Operating temperature max.  Additional condition temperature range  Conformity  Product standard  Installation   Cable  Cable identification  Cable Type	85 °C depending on cable quality  DIN EN 61076-2-101 (M12), DIN EN 61076-2-114 (M8)  221 2
Operating temperature max.  Additional condition temperature range  Conformity  Product standard  Installation   Cable  Cable identification  Cable Type  Jacket Color	85 °C  depending on cable quality  DIN EN 61076-2-101 (M12), DIN EN 61076-2-114 (M8)  221 2 gray
Operating temperature max.  Additional condition temperature range  Conformity  Product standard  Installation   Cable  Cable identification  Cable Type  Jacket Color  Type of Certificate	85 °C depending on cable quality  DIN EN 61076-2-101 (M12), DIN EN 61076-2-114 (M8)  221 2 gray cURus
Operating temperature max.  Additional condition temperature range  Conformity  Product standard  Installation   Cable  Cable identification  Cable Type  Jacket Color  Type of Certificate  Amount stranding	85 °C  depending on cable quality  DIN EN 61076-2-101 (M12), DIN EN 61076-2-114 (M8)  221 2 gray cURus 1
Operating temperature max.  Additional condition temperature range  Conformity  Product standard  Installation   Cable  Cable identification  Cable Type  Jacket Color  Type of Certificate  Amount stranding  Stranding	85 °C  depending on cable quality  DIN EN 61076-2-101 (M12), DIN EN 61076-2-114 (M8)  221 2 gray cURus 1 4 wires twisted
Operating temperature max.  Additional condition temperature range  Conformity  Product standard  Installation   Cable  Cable identification  Cable Type  Jacket Color  Type of Certificate  Amount stranding  Stranding  wire arrangement	85 °C  depending on cable quality  DIN EN 61076-2-101 (M12), DIN EN 61076-2-114 (M8)  221 2 gray cURus 1 4 wires twisted brown, black, blue, white
Operating temperature max.  Additional condition temperature range  Conformity  Product standard  Installation   Cable  Cable identification  Cable Type  Jacket Color  Type of Certificate  Amount stranding  Stranding  wire arrangement  No. of bending cycles (C-track)	85 °C  depending on cable quality  DIN EN 61076-2-101 (M12), DIN EN 61076-2-114 (M8)  221 2 gray cURus 1 4 wires twisted brown, black, blue, white 2 Mio. @ 25 °C
Operating temperature max.  Additional condition temperature range  Conformity  Product standard  Installation   Cable  Cable identification  Cable Type  Jacket Color  Type of Certificate  Amount stranding  Stranding  wire arrangement  No. of bending cycles (C-track)  Cable weigth	85 °C  depending on cable quality  DIN EN 61076-2-101 (M12), DIN EN 61076-2-114 (M8)  221 2 gray cURus 1 4 wires twisted brown, black, blue, white
Operating temperature max.  Additional condition temperature range  Conformity  Product standard  Installation   Cable  Cable identification  Cable Type  Jacket Color  Type of Certificate  Amount stranding  Stranding  wire arrangement  No. of bending cycles (C-track)  Cable weigth  Material jacket	85 °C depending on cable quality  DIN EN 61076-2-101 (M12), DIN EN 61076-2-114 (M8)  221 2 gray cURus 1 4 wires twisted brown, black, blue, white 2 Mio. @ 25 °C 32,01 g/m PUR
Operating temperature max.  Additional condition temperature range  Conformity  Product standard  Installation   Cable  Cable identification  Cable Type  Jacket Color  Type of Certificate  Amount stranding  Stranding  wire arrangement  No. of bending cycles (C-track)  Cable weigth  Material jacket  Shore hardness jacket	85 °C  depending on cable quality  DIN EN 61076-2-101 (M12), DIN EN 61076-2-114 (M8)  221 2 gray cURus 1 4 wires twisted brown, black, blue, white 2 Mio. @ 25 °C 32,01 g/m
Operating temperature max.  Additional condition temperature range  Conformity  Product standard  Installation   Cable  Cable identification  Cable Type  Jacket Color  Type of Certificate  Amount stranding  Stranding  wire arrangement  No. of bending cycles (C-track)  Cable weigth  Material jacket  Shore hardness jacket  Freedom from ingredients (jacket)	85 °C  depending on cable quality  DIN EN 61076-2-101 (M12), DIN EN 61076-2-114 (M8)  221  2  gray  cURus  1  4 wires twisted  brown, black, blue, white  2 Mio. @ 25 °C  32,01 g/m  PUR  85 ± 5 Shore A  lead-free, cadmium-free, CFC-free, silicone-free
Operating temperature max.  Additional condition temperature range  Conformity  Product standard  Installation   Cable  Cable identification  Cable Type  Jacket Color  Type of Certificate  Amount stranding  Stranding  wire arrangement  No. of bending cycles (C-track)  Cable weigth  Material jacket  Shore hardness jacket  Freedom from ingredients (jacket)  Outer-diameter (jacket)	85 °C  depending on cable quality  DIN EN 61076-2-101 (M12), DIN EN 61076-2-114 (M8)  221 2 gray cURus 1 4 wires twisted brown, black, blue, white 2 Mio. @ 25 °C 32,01 g/m PUR 85 ± 5 Shore A lead-free, cadmium-free, CFC-free, silicone-free 4,6 mm
Operating temperature max.  Additional condition temperature range  Conformity  Product standard  Installation   Cable  Cable identification  Cable Type  Jacket Color  Type of Certificate  Amount stranding  Stranding  wire arrangement  No. of bending cycles (C-track)  Cable weigth  Material jacket  Shore hardness jacket  Freedom from ingredients (jacket)  Outer-diameter (jacket)  Tolerance outer diameter (sheath)	85 °C depending on cable quality  DIN EN 61076-2-101 (M12), DIN EN 61076-2-114 (M8)  221 2 gray cURus 1 4 wires twisted brown, black, blue, white 2 Mio. @ 25 °C 32,01 g/m PUR 85 ± 5 Shore A lead-free, cadmium-free, CFC-free, silicone-free 4,6 mm ± 5 %
Operating temperature max.  Additional condition temperature range  Conformity  Product standard  Installation   Cable  Cable identification  Cable Type  Jacket Color  Type of Certificate  Amount stranding  Stranding  wire arrangement  No. of bending cycles (C-track)  Cable weigth  Material jacket  Shore hardness jacket  Freedom from ingredients (jacket)  Outer-diameter (jacket)  Tolerance outer diameter (sheath)  Material wire insulation	85 °C depending on cable quality  DIN EN 61076-2-101 (M12), DIN EN 61076-2-114 (M8)  221 2 gray cURus 1 4 wires twisted brown, black, blue, white 2 Mio. @ 25 °C 32,01 g/m PUR 85 ± 5 Shore A lead-free, cadmium-free, CFC-free, silicone-free 4,6 mm ± 5 % PVC
Operating temperature max.  Additional condition temperature range  Conformity  Product standard  Installation   Cable  Cable identification  Cable Type  Jacket Color  Type of Certificate  Amount stranding  Stranding  wire arrangement  No. of bending cycles (C-track)  Cable weigth  Material jacket  Shore hardness jacket  Freedom from ingredients (jacket)  Outer-diameter (jacket)  Tolerance outer diameter (sheath)  Material wire insulation  Amount wires	85 °C depending on cable quality  DIN EN 61076-2-101 (M12), DIN EN 61076-2-114 (M8)  221 2 gray cURus 1 4 wires twisted brown, black, blue, white 2 Mio. @ 25 °C 32,01 g/m PUR  85 ± 5 Shore A lead-free, cadmium-free, CFC-free, silicone-free 4,6 mm ± 5 % PVC 4
Operating temperature max.  Additional condition temperature range  Conformity  Product standard  Installation   Cable  Cable identification  Cable Type  Jacket Color  Type of Certificate  Amount stranding  Stranding  wire arrangement  No. of bending cycles (C-track)  Cable weigth  Material jacket  Shore hardness jacket  Freedom from ingredients (jacket)  Outer-diameter (jacket)  Tolerance outer diameter (sheath)  Material wire insulation  Amount wires  Outer diameter insulation	85 °C depending on cable quality  DIN EN 61076-2-101 (M12), DIN EN 61076-2-114 (M8)  221 2 gray cURus 1 4 wires twisted brown, black, blue, white 2 Mio. @ 25 °C 32,01 g/m PUR 85 ± 5 Shore A lead-free, cadmium-free, CFC-free, silicone-free 4,6 mm ± 5 % PVC 4 1,25 mm
Operating temperature max.  Additional condition temperature range  Conformity  Product standard  Installation   Cable  Cable identification  Cable Type  Jacket Color  Type of Certificate  Amount stranding  Stranding  wire arrangement  No. of bending cycles (C-track)  Cable weigth  Material jacket  Shore hardness jacket  Freedom from ingredients (jacket)  Outer-diameter (jacket)  Tolerance outer diameter (sheath)  Material wire insulation  Amount wires	85 °C depending on cable quality  DIN EN 61076-2-101 (M12), DIN EN 61076-2-114 (M8)  221 2 gray cURus 1 4 wires twisted brown, black, blue, white 2 Mio. @ 25 °C 32,01 g/m PUR  85 ± 5 Shore A lead-free, cadmium-free, CFC-free, silicone-free 4,6 mm ± 5 % PVC 4



Material properties wire insulation	good machinability
Ingredient freeness wire insulation	lead-free, cadmium-free, CFC-free, silicone-free
Amount strands (wire)	32
Diameter of single wires	0,1 mm
Conductor crosssection (wire)	0,25 mm <sup>2</sup>
Material conductor wire	Stranded copper wire, bare
Conductor type (wire)	strand class 6
Traversing distance (C-track)	5 m @ 25 °C   horizontal
Current load capacity (standard)	to DIN VDE 0298-4
Current load capacity min. wire	3,6 A
Electrical resistance line constant wire	79 Ω/km @ 20 °C
Nominal voltage power AC max.	300 V
Power frequency withstand voltage power (wire - jacket)	2 kV @ 60 s
AC withstand voltage power (wire - wire)	2 kV @ 60 s
Min. operating temperature (static)	-30 °C
Max. operating temperature (fixed)	80 °C
Operating temperature min. (dynamic)	-5 °C
Operating temperature max. (dynamic)	80 °C
Flame resistance	IEC 60332-2-2   UL 1581 § 1090   UL 1581 § 1100 FT2
chemical resistance	Good, application-related testing
Gasoline resistance	Good, application-related testing
Oil resistance	Good, application-related testing   DIN EN 60811-404
Bending radius (fixed)	10 x Outer diameter
Bending radius (dynamic)	15 x Outer diameter