

## M12 male 0° / M8 female 90° A-cod.

PUR 4x0.25 ye UL/CSA+drag ch. 13m

Male straight - female 90°

M12 - M8, 4-pole

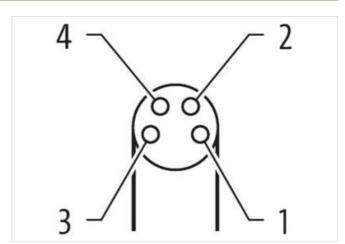
Plastic housings with good resistance against chemicals and oils.

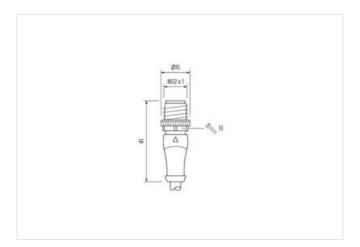
The resistance to aggressive media should be individually tested for your application. Further details on request. Further cable lengths on request.

## **Link to Product**

## Illustration



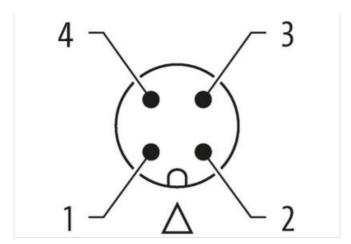








stay connected





Product may differ from Image











Cable length	13 m
Side 1	
Tightening torque	0,6 Nm
Mounting method	inserted, screwed
Family construction form	M12
Thread	M12 x 1
suitable for corrugated tube (internal Ø)	10 mm
Cable outlet	straight
Coding	A
Material	PUR
No. of poles	4
Width across flats	SW13
Side 2	
Tightening torque	0,4 Nm
Mounting method	inserted, screwed
Family construction form	M8
Thread	M8 x 1
suitable for corrugated tube (internal Ø)	6,5 mm
Cable outlet	angled
Coding	A
Material	PUR
No. of poles	4
Width across flats	SW9
Commercial data	
ECLASS-6.0	27279218
ECLASS-7.0	27279218
ECLASS-8.0	27279218
ECLASS-9.0	27060311
ECLASS-10.1	27060311
ECLASS-11.1	27060311
ECLASS-12.0	27060311
ETIM-5.0	EC001855



stay connected

customs tariff number	85444290
GTIN	4048879160674
Packaging unit	1
Electrical data   Supply	
Operating voltage AC max.	50 V
Operating voltage DC max.	60 V
Operating voltage AC (UL-listed)	30 V
Operating voltage DC (UL-listed)	30 V
Current operating per contact max.	4 A
Device protection   Electrical	
	IDEE IDEZ IDEEK
Degree of protection (EN IEC 60529)  Additional condition protection degree	IP65, IP67, IP66K
Pollution Degree	inserted, screwed 3
Rated surge voltage	1,5 kV
Material group (IEC 60664-1)	1,5 KV
	<u>'</u>
Mechanical data   Material data	
Coating locking	Nickeled
Coating of fitting	nickel plated
Color housing	black
Color contact carrier	green
Locking material	Zinc die-casting
Material screw connection	Zinc die-casting
Mechanical data   Mounting data	
Mounting method	inserted, screwed, Shaking protection
Environmental characteristics   Climatic	
Operating temperature min.	-25 °C
Operating temperature max.	85 °C
Additional condition temperature range	depending on cable quality
Conformity	
Product standard	DIN EN 61076-2-101 (M12), DIN EN 61076-2-114 (M8)
Installation   Cable	
•	004
Cable identification	031
Cable Type	0
Jacket Color	3 vallow
Jacket Color  Type of Certificate	yellow
Type of Certificate	yellow cURus
Type of Certificate  Amount stranding	yellow cURus 1
Type of Certificate  Amount stranding  Stranding	yellow cURus 1 4 wires twisted
Type of Certificate  Amount stranding  Stranding  wire arrangement	yellow cURus 1 4 wires twisted brown, black, blue, white
Type of Certificate  Amount stranding  Stranding  wire arrangement  No. of bending cycles (C-track)	yellow cURus 1 4 wires twisted brown, black, blue, white 10 Mio. @ 25 °C
Type of Certificate  Amount stranding  Stranding  wire arrangement  No. of bending cycles (C-track)  Cable weigth	yellow cURus  1 4 wires twisted brown, black, blue, white 10 Mio. @ 25 °C 33 g/m
Type of Certificate  Amount stranding  Stranding wire arrangement  No. of bending cycles (C-track)  Cable weigth  Material jacket	yellow cURus 1 4 wires twisted brown, black, blue, white 10 Mio. @ 25 °C 33 g/m PUR
Type of Certificate  Amount stranding  Stranding  wire arrangement  No. of bending cycles (C-track)  Cable weigth  Material jacket  Shore hardness jacket	yellow  cURus  1  4 wires twisted  brown, black, blue, white  10 Mio. @ 25 °C  33 g/m  PUR  90 ± 5 Shore A
Type of Certificate  Amount stranding  Stranding  wire arrangement  No. of bending cycles (C-track)  Cable weigth  Material jacket  Shore hardness jacket  Freedom from ingredients (jacket)	yellow cURus  1 4 wires twisted brown, black, blue, white 10 Mio. @ 25 °C 33 g/m PUR 90 ± 5 Shore A lead-free, cadmium-free, CFC-free, halogen-free, silicone-free
Type of Certificate  Amount stranding  Stranding  wire arrangement  No. of bending cycles (C-track)  Cable weigth  Material jacket  Shore hardness jacket  Freedom from ingredients (jacket)  Outer-diameter (jacket)	yellow  cURus  1  4 wires twisted  brown, black, blue, white  10 Mio. @ 25 °C  33 g/m  PUR  90 ± 5 Shore A
Type of Certificate  Amount stranding  Stranding  wire arrangement  No. of bending cycles (C-track)  Cable weigth  Material jacket  Shore hardness jacket  Freedom from ingredients (jacket)	yellow cURus  1 4 wires twisted brown, black, blue, white 10 Mio. @ 25 °C 33 g/m PUR 90 ± 5 Shore A lead-free, cadmium-free, CFC-free, halogen-free, silicone-free 4,5 mm
Type of Certificate  Amount stranding  Stranding wire arrangement  No. of bending cycles (C-track)  Cable weigth  Material jacket  Shore hardness jacket  Freedom from ingredients (jacket)  Outer-diameter (jacket)  Tolerance outer diameter (sheath)	yellow cURus  1 4 wires twisted brown, black, blue, white 10 Mio. @ 25 °C 33 g/m PUR 90 ± 5 Shore A lead-free, cadmium-free, CFC-free, halogen-free, silicone-free 4,5 mm ± 5 %
Type of Certificate  Amount stranding  Stranding wire arrangement  No. of bending cycles (C-track)  Cable weigth  Material jacket  Shore hardness jacket  Freedom from ingredients (jacket)  Outer-diameter (jacket)  Tolerance outer diameter (sheath)  Material wire insulation	yellow cURus  1 4 wires twisted brown, black, blue, white  10 Mio. @ 25 °C  33 g/m PUR 90 ± 5 Shore A lead-free, cadmium-free, CFC-free, halogen-free 4,5 mm ± 5 % PP
Type of Certificate  Amount stranding  Stranding  wire arrangement  No. of bending cycles (C-track)  Cable weigth  Material jacket  Shore hardness jacket  Freedom from ingredients (jacket)  Outer-diameter (jacket)  Tolerance outer diameter (sheath)  Material wire insulation  Amount wires  Outer diameter insulation	yellow cURus  1 4 wires twisted brown, black, blue, white 10 Mio. @ 25 °C 33 g/m PUR 90 ± 5 Shore A lead-free, cadmium-free, CFC-free, halogen-free, silicone-free 4,5 mm ± 5 % PP 4 1,25 mm
Type of Certificate  Amount stranding  Stranding  wire arrangement  No. of bending cycles (C-track)  Cable weigth  Material jacket  Shore hardness jacket  Freedom from ingredients (jacket)  Outer-diameter (jacket)  Tolerance outer diameter (sheath)  Material wire insulation  Amount wires	yellow cURus  1 4 wires twisted brown, black, blue, white  10 Mio. @ 25 °C  33 g/m PUR 90 ± 5 Shore A lead-free, cadmium-free, CFC-free, halogen-free 4,5 mm ± 5 % PP



Amount strands (wire)	32
Diameter of single wires	0,1 mm
Conductor crosssection (wire)	0,25 mm²
Material conductor wire	Stranded copper wire, bare
Conductor type (wire)	strand class 6
Traversing distance (C-track)	10 m @ 25 °C   horizontal
Current load capacity (standard)	to DIN VDE 0298-4
Current load capacity min. wire	3,6 A
Electrical resistance line constant wire	79 Ω/km @ 20 °C
Nominal voltage power AC max.	300 V
Power frequency withstand voltage power (wire - jacket)	2,5 kV @ 60 s
AC withstand voltage power (wire - wire)	2,5 kV @ 60 s
Min. operating temperature (static)	-40 °C
Max. operating temperature (fixed)	80 °C / 90 °C @ 10000 h Operation
Operating temperature min. (dynamic)	-25 °C
Operating temperature max. (dynamic)	80 °C / 90 °C @ 10000 h Operation
Flame resistance	UL 1581 § 1100 FT2   IEC 60332-2-2   UL 1581 § 1090
chemical resistance	Good, application-related testing
Gasoline resistance	Good, application-related testing
Oil resistance	Good, application-related testing   DIN EN 60811-404
Bending radius (fixed)	5 x Outer diameter
Bending radius (dynamic)	10 x Outer diameter
No. of torsion cycles	2 Mio.
Torsion speed	35 cycles/min
Torsion stress	± 180 °/m