


## M12 male 0° / M8 female 90° A-cod.

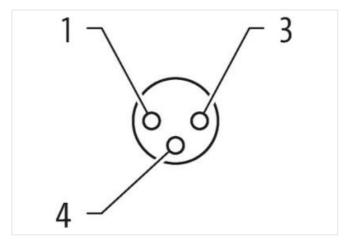
PUR 3x0.25 gy UL/CSA+drag ch. 0.3m

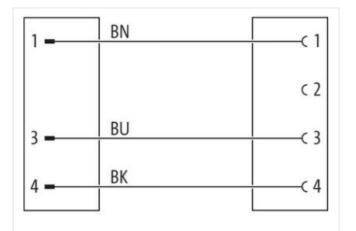
Male straight – female 90° M12 – M8, 3-pole Art-No. 7005 - M12/M8 Lite - (plastic hexagonal screw) on request with cable sleeves Plastic housings with good resistance against chemicals and oils. The resistance to aggressive media should be individually tested for your application. Further details on request. Further cable lengths on request.

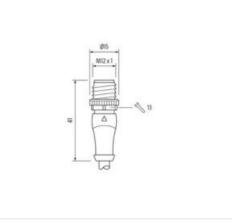
## Link to Product





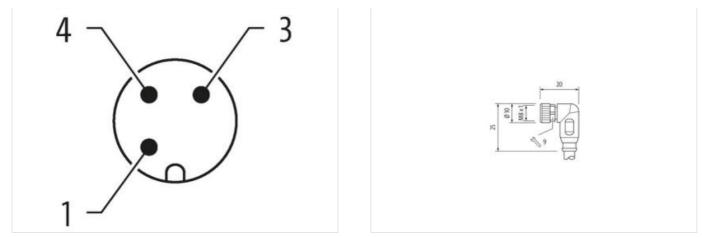






The information in this Product-PDF has been compiled with the utmost care. Liability for the correctness completeness and topicality of the information is restricted to gross negligence. Version: 2024-05-06





Product may differ from Image



Cable length	0,3 m
Side 1	
Tightening torque	0,6 Nm
Mounting method	inserted, screwed
Coating contact	gold plated
Family construction form	M12
Thread	M12 x 1
suitable for corrugated tube (internal Ø)	10 mm
Coding	A
Material	PUR
No. of poles	3
Width across flats	SW13
Degree of protection (EN IEC 60529)	IP67
Side 2	
Tightening torque	0,4 Nm
Mounting method	inserted, screwed
Coating contact	gold plated
Family construction form	M8
Thread	M8 x 1
suitable for corrugated tube (internal $\emptyset$ )	6,5 mm
Coding	A
Material	PUR
No. of poles	3
Width across flats	SW9
Degree of protection (EN IEC 60529)	IP67
Commercial data	
ECLASS-6.0	27279218
ECLASS-7.0	27279218
ECLASS-8.0	27279218
ECLASS-9.0	27060311
ECLASS-10.1	27060311
ECLASS-11.1	27060311

The information in this Product-PDF has been compiled with the utmost care. Liability for the correctness completeness and topicality of the information is restricted to gross negligence. Version: 2024-05-06



ECLASS-12.0	27060311
ETIM-5.0	EC001855
customs tariff number	85444290
GTIN	4048879161282
Packaging unit	1
Electrical data   Supply	
	50.1
Operating voltage AC max. Operating voltage DC max.	50 V
Operating voltage AC (UL-listed)	60 V
	30 V
Operating voltage DC (UL-listed)	30 V 4 A
Current operating per contact max.	4 A
Device protection   Electrical	
Additional condition protection degree	inserted, screwed
Pollution Degree	3
Rated surge voltage	1,5 kV
Material group (IEC 60664-1)	I
Mechanical data   Material data	
Coating housing	Copper alloy
Coating locking	Nickeled
Coating of fitting	nickel plated
Material gasket	FKM
Locking material	Zinc die-casting
Material screw connection	Zinc die-casting
Mechanical data   Mounting data	
Mounting method	inserted, screwed, Shaking protection
-	
Environmental characteristics   Climatic	
Operating temperature min.	-25 °C
Operating temperature max.	85 °C
Additional condition temperature range	depending on cable quality
Additional condition temperature range Important installation notes	depending on cable quality
1	Protect the connectors by suitable measures from mechanical loads, e.g. by the usage of cable ties.
Important installation notes	
Important installation notes Note on strain relief	Protect the connectors by suitable measures from mechanical loads, e.g. by the usage of cable ties. Attention: Observe the permissible bending radii when laying cables, as the IP protection class can be
Important installation notes Note on strain relief Note on bending radius	Protect the connectors by suitable measures from mechanical loads, e.g. by the usage of cable ties. Attention: Observe the permissible bending radii when laying cables, as the IP protection class can be
Important installation notes Note on strain relief Note on bending radius Conformity	Protect the connectors by suitable measures from mechanical loads, e.g. by the usage of cable ties. <b>Attention:</b> Observe the permissible bending radii when laying cables, as the IP protection class can be endangered by excessive bending forces.
Important installation notes Note on strain relief Note on bending radius Conformity Product standard	Protect the connectors by suitable measures from mechanical loads, e.g. by the usage of cable ties. <b>Attention:</b> Observe the permissible bending radii when laying cables, as the IP protection class can be endangered by excessive bending forces.
Important installation notes         Note on strain relief         Note on bending radius         Conformity         Product standard         Installation   Cable         Cable identification	Protect the connectors by suitable measures from mechanical loads, e.g. by the usage of cable ties. Attention: Observe the permissible bending radii when laying cables, as the IP protection class can be endangered by excessive bending forces. DIN EN 61076-2-101 (M12), DIN EN 61076-2-114 (M8)
Important installation notes Note on strain relief Note on bending radius Conformity Product standard Installation   Cable	Protect the connectors by suitable measures from mechanical loads, e.g. by the usage of cable ties. Attention: Observe the permissible bending radii when laying cables, as the IP protection class can be endangered by excessive bending forces. DIN EN 61076-2-101 (M12), DIN EN 61076-2-114 (M8) 230 3
Important installation notes         Note on strain relief         Note on bending radius         Conformity         Product standard         Installation   Cable         Cable identification         Cable Type	Protect the connectors by suitable measures from mechanical loads, e.g. by the usage of cable ties. Attention: Observe the permissible bending radii when laying cables, as the IP protection class can be endangered by excessive bending forces. DIN EN 61076-2-101 (M12), DIN EN 61076-2-114 (M8) 230
Important installation notes         Note on strain relief         Note on bending radius         Conformity         Product standard         Installation   Cable         Cable identification         Cable Type         Jacket Color	Protect the connectors by suitable measures from mechanical loads, e.g. by the usage of cable ties. Attention: Observe the permissible bending radii when laying cables, as the IP protection class can be endangered by excessive bending forces. DIN EN 61076-2-101 (M12), DIN EN 61076-2-114 (M8) 230 3 gray
Important installation notes         Note on strain relief         Note on bending radius         Conformity         Product standard         Installation   Cable         Cable identification         Cable Type         Jacket Color         Type of Certificate	Protect the connectors by suitable measures from mechanical loads, e.g. by the usage of cable ties.         Attention: Observe the permissible bending radii when laying cables, as the IP protection class can be endangered by excessive bending forces.         DIN EN 61076-2-101 (M12), DIN EN 61076-2-114 (M8)         230         3         gray         cURus
Important installation notes         Note on strain relief         Note on bending radius         Conformity         Product standard         Installation   Cable         Cable identification         Cable Type         Jacket Color         Type of Certificate         Amount stranding         Stranding	Protect the connectors by suitable measures from mechanical loads, e.g. by the usage of cable ties.          Attention: Observe the permissible bending radii when laying cables, as the IP protection class can be endangered by excessive bending forces.         DIN EN 61076-2-101 (M12), DIN EN 61076-2-114 (M8)         230         3         gray         cURus         1
Important installation notes         Note on strain relief         Note on bending radius         Conformity         Product standard         Installation   Cable         Cable identification         Cable Type         Jacket Color         Type of Certificate         Amount stranding         Stranding         wire arrangement	Protect the connectors by suitable measures from mechanical loads, e.g. by the usage of cable ties.         Attention: Observe the permissible bending radii when laying cables, as the IP protection class can be endangered by excessive bending forces.         DIN EN 61076-2-101 (M12), DIN EN 61076-2-114 (M8)         230         3         gray         cURus         1         3 wires twisted         brown, black, blue
Important installation notes         Note on strain relief         Note on bending radius         Conformity         Product standard         Installation   Cable         Cable identification         Cable Type         Jacket Color         Type of Certificate         Amount stranding         Stranding         wire arrangement         Traversing distance (C-track)	Protect the connectors by suitable measures from mechanical loads, e.g. by the usage of cable ties.         Attention: Observe the permissible bending radii when laying cables, as the IP protection class can be endangered by excessive bending forces.         DIN EN 61076-2-101 (M12), DIN EN 61076-2-114 (M8)         230         3         gray         cURus         1         3 wires twisted         brown, black, blue         10 m @ 25 °C   horizontal
Important installation notes         Note on strain relief         Note on bending radius         Conformity         Product standard         Installation   Cable         Cable identification         Cable Type         Jacket Color         Type of Certificate         Amount stranding         Stranding         wire arrangement         Traversing distance (C-track)         Cable weigth	Protect the connectors by suitable measures from mechanical loads, e.g. by the usage of cable ties.         Attention: Observe the permissible bending radii when laying cables, as the IP protection class can be endangered by excessive bending forces.         DIN EN 61076-2-101 (M12), DIN EN 61076-2-114 (M8)         230         3         gray         cURus         1         3 wires twisted         brown, black, blue
Important installation notes         Note on strain relief         Note on bending radius         Conformity         Product standard         Installation   Cable         Cable identification         Cable Type         Jacket Color         Type of Certificate         Amount stranding         Stranding         wire arrangement         Traversing distance (C-track)         Cable weigth         Material jacket	Protect the connectors by suitable measures from mechanical loads, e.g. by the usage of cable ties.         Attention: Observe the permissible bending radii when laying cables, as the IP protection class can be endangered by excessive bending forces.         DIN EN 61076-2-101 (M12), DIN EN 61076-2-114 (M8)         230         3         gray         cURus         1         3 wires twisted         brown, black, blue         10 m @ 25 °C   horizontal         26,4 g/m         PUR
Important installation notes         Note on strain relief         Note on bending radius         Conformity         Product standard         Installation   Cable         Cable identification         Cable Type         Jacket Color         Type of Certificate         Amount stranding         Stranding         wire arrangement         Traversing distance (C-track)         Cable weigth         Material jacket         Shore hardness jacket	Protect the connectors by suitable measures from mechanical loads, e.g. by the usage of cable ties.         Attention: Observe the permissible bending radii when laying cables, as the IP protection class can be endangered by excessive bending forces.         DIN EN 61076-2-101 (M12), DIN EN 61076-2-114 (M8)         230         3         gray         cURus         1         3 wires twisted         brown, black, blue         10 m @ 25 °C   horizontal         26,4 g/m         PUR         90 ± 5 Shore A
Important installation notes         Note on strain relief         Note on bending radius         Conformity         Product standard         Installation   Cable         Cable identification         Cable Type         Jacket Color         Type of Certificate         Amount stranding         Stranding         wire arrangement         Traversing distance (C-track)         Cable weigth         Material jacket         Shore hardness jacket         Freedom from ingredients (jacket)	Protect the connectors by suitable measures from mechanical loads, e.g. by the usage of cable ties.         Attention: Observe the permissible bending radii when laying cables, as the IP protection class can be endangered by excessive bending forces.         DIN EN 61076-2-101 (M12), DIN EN 61076-2-114 (M8)         230         3         gray         cURus         1         3 wires twisted         brown, black, blue         10 m @ 25 °C   horizontal         26,4 g/m         PUR         90 ± 5 Shore A         lead-free, cadmium-free, CFC-free, halogen-free, silicone-free
Important installation notes         Note on strain relief         Note on bending radius         Conformity         Product standard         Installation   Cable         Cable identification         Cable Type         Jacket Color         Type of Certificate         Amount stranding         Stranding         wire arrangement         Traversing distance (C-track)         Cable weigth         Material jacket         Shore hardness jacket	Protect the connectors by suitable measures from mechanical loads, e.g. by the usage of cable ties.         Attention: Observe the permissible bending radii when laying cables, as the IP protection class can be endangered by excessive bending forces.         DIN EN 61076-2-101 (M12), DIN EN 61076-2-114 (M8)         230         3         gray         cURus         1         3 wires twisted         brown, black, blue         10 m @ 25 °C   horizontal         26,4 g/m         PUR         90 ± 5 Shore A

The information in this Product-PDF has been compiled with the utmost care. Liability for the correctness completeness and topicality of the information is restricted to gross negligence. Version: 2024-05-06



Amount wires	3
Outer diameter insulation	1,25 mm
Outer diameter tolerance core insulation	±5%
Shore hardness wire insulation	70 ± 5 Shore D
Ingredient freeness wire insulation	lead-free, cadmium-free, CFC-free, halogen-free, silicone-free
Amount strands (wire)	32
Diameter of single wires	0,1 mm
Conductor crosssection (wire)	0,25 mm <sup>2</sup>
Material conductor wire	Stranded copper wire, bare
Conductor type (wire)	strand class 6
Nominal voltage AC max.	300 V
Current load capacity (standard)	to DIN VDE 0298-4
Current load capacity min. wire	4,5 A
Electrical resistance line constant wire	79 Ω/km @ 20 °C
AC withstand voltage (wire - wire)	2,5 kV @ 60 s
Power frequency withstand voltage (wire - jacket)	2,5 kV @ 60 s
Min. operating temperature (static)	-40 °C
Max. operating temperature (fixed)	80 °C / 90 °C @ 10000 h Operation
Operating temperature min. (dynamic)	-25 °C
Operating temperature max. (dynamic)	80 °C / 90 °C @ 10000 h Operation
Flame resistance	IEC 60332-2-2   UL 1581 § 1090   UL 1581 § 1100 FT2
chemical resistance	Good, application-related testing
Gasoline resistance	Good, application-related testing
Oil resistance	Good, application-related testing   DIN EN 60811-404
Bending radius (fixed)	5 x Outer diameter
Bending radius (dynamic)	10 x Outer diameter
Travel speed (C-track)	10 Mio. @ 25 °C
No. of torsion cycles	2 Mio.
Torsion stress	± 180 °/m
Torsion speed	35 cycles/min

The information in this Product-PDF has been compiled with the utmost care. Liability for the correctness completeness and topicality of the information is restricted to gross negligence. Version: 2024-05-06