


M12 male 0° / M8 female 0° A-cod.

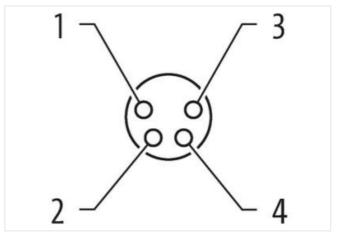
PUR 4x0.25 gy UL/CSA+drag ch. 3.5m

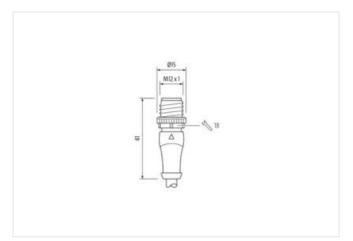
Male straight – female straight M12 – M8, 4-pole Art-No. 7005 - M12/M8 Lite - (plastic hexagonal screw) on request with cable sleeves Plastic housings with good resistance against chemicals and oils. The resistance to aggressive media should be individually tested for your application. Further details on request. Further cable lengths on request.

Link to Product



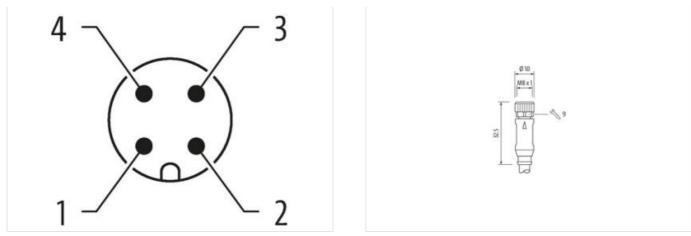












Product may differ from Image



| Cable length | 3,5 m |
|---|-------------------|
| Side 1 | |
| Tightening torque | 0,6 Nm |
| Mounting method | inserted, screwed |
| Family construction form | M12 |
| Thread | M12 x 1 |
| suitable for corrugated tube (internal Ø) | 10 mm |
| Coding | А |
| Material contact | Copper alloy |
| Material | PUR |
| No. of poles | 4 |
| Width across flats | SW13 |
| Degree of protection (EN IEC 60529) | IP65, IP66K, IP67 |
| Side 2 | |
| Tightening torque | 0,4 Nm |
| Mounting method | inserted, screwed |
| Family construction form | M8 |
| Thread | M8 x 1 |
| suitable for corrugated tube (internal Ø) | 6,5 mm |
| Coding | А |
| Material contact | Copper alloy |
| Material | PUR |
| No. of poles | 4 |
| Width across flats | SW9 |
| Degree of protection (EN IEC 60529) | IP65, IP66K, IP67 |
| Commercial data | |
| ECLASS-6.0 | 27279218 |
| ECLASS-7.0 | 27279218 |
| ECLASS-8.0 | 27279218 |
| ECLASS-9.0 | 27060311 |
| ECLASS-10.1 | 27060311 |
| ECLASS-11.1 | 27060311 |
| | |

The information in this Product-PDF has been compiled with the utmost care. Liability for the correctness completeness and topicality of the information is restricted to gross negligence. Version: 2024-04-23



| ECLASS-12.0 | 27060311 | | |
|--|--|--|--|
| ETIM-5.0 | EC001855 | | |
| customs tariff number | 85444290 | | |
| GTIN | 4048879668118 | | |
| Packaging unit | 1 | | |
| Electrical data Supply | | | |
| Operating voltage AC max. | 50 V | | |
| Operating voltage DC max. | 50 V 60 V | | |
| Operating voltage AC (UL-listed) | 30 V | | |
| Operating voltage DC (UL-listed) | 30 V | | |
| Current operating per contact max. | 30 V 4 A | | |
| | ŦŇ | | |
| Diagnostics | | | |
| Status indication LED | no | | |
| Device protection Electrical | | | |
| Additional condition protection degree | inserted, screwed | | |
| Pollution Degree | 3 | | |
| Rated surge voltage | 1,5 kV | | |
| Material group (IEC 60664-1) | I | | |
| Mechanical data Material data | | | |
| Coating locking | Nickeled | | |
| Coating of fitting | nickel plated | | |
| Material gasket | FKM | | |
| Locking material | Zinc die-casting | | |
| Material screw connection | Zinc die-casting | | |
| Mechanical data Mounting data | | | |
| Mounting method | inserted, screwed, Shaking protection | | |
| Environmental characteristics Climatic | | | |
| Operating temperature min. | -25 °C | | |
| Operating temperature max. | 85 °C | | |
| Additional condition temperature range | depending on cable quality | | |
| Conformity | | | |
| Product standard | DIN EN 61076-2-101 (M12), DIN EN 61076-2-114 (M8) | | |
| Installation Cable | | | |
| Cable identification | 231 | | |
| Cable Type | 3 | | |
| Jacket Color | gray | | |
| Type of Certificate | cURus | | |
| Amount stranding | 1 | | |
| Stranding | 4 wires twisted | | |
| wire arrangement | brown, black, blue, white | | |
| No. of bending cycles (C-track) | 10 Mio. @ 25 °C | | |
| Cable weigth | 33 g/m | | |
| Material jacket | PUR | | |
| Shore hardness jacket | 90 ± 5 Shore A | | |
| Freedom from ingredients (jacket) | lead-free, cadmium-free, CFC-free, halogen-free, silicone-free | | |
| Outer-diameter (jacket) | 4,5 mm | | |
| Tolerance outer diameter (sheath) | ± 5 % | | |
| Material wire insulation | PP | | |
| Amount wires | 4 | | |
| Outer diameter insulation | 1,25 mm | | |
| Outer diameter tolerance core insulation | ±5% | | |
| | | | |

The information in this Product-PDF has been compiled with the utmost care. Liability for the correctness completeness and topicality of the information is restricted to gross negligence. Version: 2024-04-23



| Shore hardness wire insulation | 70 ± 5 Shore D | |
|--|--|--|
| Ingredient freeness wire insulation | lead-free, cadmium-free, CFC-free, halogen-free, silicone-free | |
| Amount strands (wire) | 32 | |
| Diameter of single wires | 0,1 mm | |
| Conductor crosssection (wire) | 0,25 mm ² | |
| Material conductor wire | Stranded copper wire, bare | |
| Conductor type (wire) | strand class 6 | |
| Traversing distance (C-track) | 10 m @ 25 °C horizontal | |
| Current load capacity (standard) | to DIN VDE 0298-4 | |
| Current load capacity min. wire | 3,6 A | |
| Electrical resistance line constant wire | 79 Ω/km @ 20 °C | |
| Nominal voltage power AC max. | 300 V | |
| Power frequency withstand voltage power (wire - jacket) | 2,5 kV @ 60 s | |
| AC withstand voltage power (wire - wire) | 2,5 kV @ 60 s | |
| Min. operating temperature (static) | -40 °C | |
| Max. operating temperature (fixed) | 80 °C / 90 °C @ 10000 h Operation | |
| Operating temperature min. (dynamic) | -25 °C | |
| Operating temperature max. (dynamic) | 80 °C / 90 °C @ 10000 h Operation | |
| Flame resistance | IEC 60332-2-2 UL 1581 § 1090 UL 1581 § 1100 FT2 | |
| chemical resistance | Good, application-related testing | |
| Gasoline resistance | Good, application-related testing | |
| Oil resistance | Good, application-related testing DIN EN 60811-404 | |
| Bending radius (fixed) | 5 x Outer diameter | |
| Bending radius (dynamic) | 10 x Outer diameter | |
| No. of torsion cycles | 2 Mio. | |
| Torsion speed | 35 cycles/min | |
| Torsion stress | ± 180 °/m | |

The information in this Product-PDF has been compiled with the utmost care. Liability for the correctness completeness and topicality of the information is restricted to gross negligence. Version: 2024-04-23