

M12 male 0° / M8 female 0° A-cod.

PUR 4x0.25 ye UL/CSA+robot+drag ch. 4m


Male straight – female straight
Zinc die casting, save-cover coated
M12 – M8, 4-pole
Art-No. 7005 - M12/M8 Lite - (plastic hexagonal screw) on request
with cable sleeves

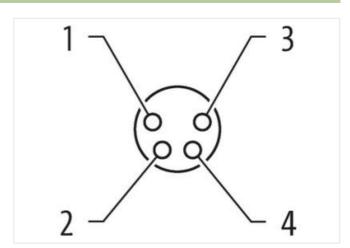
Plastic housings with good resistance against chemicals and oils.

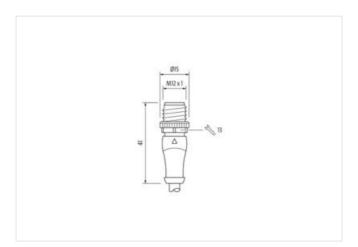
The resistance to aggressive media should be individually tested for your application. Further details on request. Further cable lengths on request.

Link to Product

Illustration



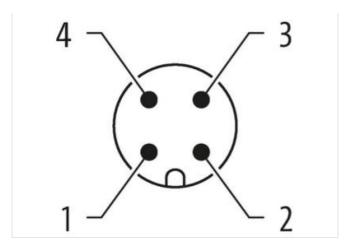


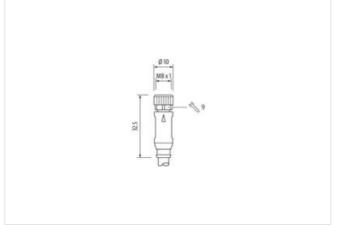






stay connected





Product may differ from Image











Cable length	4 m
Side 1	
Tightening torque	0,6 Nm
Mounting method	inserted, screwed
Family construction form	M12
Thread	M12 x 1
suitable for corrugated tube (internal Ø)	10 mm
Coding	A
Material contact	Copper alloy
Material	PUR
No. of poles	4
Width across flats	SW13
Degree of protection (EN IEC 60529)	IP65, IP66K, IP67
Side 2	
Tightening torque	0,4 Nm
Mounting method	inserted, screwed
Family construction form	M8
Thread	M8 x 1
suitable for corrugated tube (internal \emptyset)	6,5 mm
Coding	A
Material contact	Copper alloy
Material	PUR
No. of poles	4
Width across flats	SW9
Degree of protection (EN IEC 60529)	IP65, IP66K, IP67
Commercial data	
ECLASS-6.0	27279218
ECLASS-7.0	27279218
ECLASS-8.0	27279218
ECLASS-9.0	27060311
ECLASS-10.1	27060311
ECLASS-11.1	

The information in this Product-PDF has been compiled with the utmost care. Liability for the correctness completeness and topicality of the information is restricted to gross negligence. Version: 2024-05-02



stay connected

ECLASS-12.0	27060311
ETIM-5.0	EC001855
customs tariff number	85444290
GTIN	4048879409827
Packaging unit	1
Electrical data Supply	·
	50.7
Operating voltage AC max.	50 V
Operating voltage DC max.	60 V
Operating voltage AC (UL-listed) Operating voltage DC (UL-listed)	30 V
Current operating per contact max.	30 V 4 A

Diagnostics	
Status indication LED	no
Device protection Electrical	
Additional condition protection degree	inserted, screwed
Pollution Degree	3
Rated surge voltage	1,5 kV
Material group (IEC 60664-1)	I
Mechanical data Material data	
Coating locking	safe-cover coated
Coating of fitting	nickel plated
Material gasket	FKM
Locking material	Zinc die-casting
Material screw connection	Zinc die-casting
Mechanical data Mounting data	
Mounting method	inserted, screwed, Shaking protection
Environmental characteristics Climatic	e e
Operating temperature min.	-25 °C
Operating temperature max.	85 °C
Additional condition temperature range	depending on cable quality
Important installation notes	
•	
Note on strain relief	Direct of the connectors by quitable managers from machanical loads, a.g. by the years of cable ties
	Protect the connectors by suitable measures from mechanical loads, e.g. by the usage of cable ties.
Note on bending radius	Protect the connectors by suitable measures from mechanical loads, e.g. by the usage of cable ties. Attention: Observe the permissible bending radii when laying cables, as the IP protection class can be endangered by excessive bending forces.
Note on bending radius Conformity	Attention: Observe the permissible bending radii when laying cables, as the IP protection class can be
	Attention: Observe the permissible bending radii when laying cables, as the IP protection class can be
Conformity	Attention: Observe the permissible bending radii when laying cables, as the IP protection class can be endangered by excessive bending forces.
Conformity Product standard	Attention: Observe the permissible bending radii when laying cables, as the IP protection class can be endangered by excessive bending forces.
Conformity Product standard Installation Cable	Attention: Observe the permissible bending radii when laying cables, as the IP protection class can be endangered by excessive bending forces. DIN EN 61076-2-101 (M12), DIN EN 61076-2-114 (M8)
Conformity Product standard Installation Cable Cable identification	Attention: Observe the permissible bending radii when laying cables, as the IP protection class can be endangered by excessive bending forces. DIN EN 61076-2-101 (M12), DIN EN 61076-2-114 (M8)
Conformity Product standard Installation Cable Cable identification Cable Type	Attention: Observe the permissible bending radii when laying cables, as the IP protection class can be endangered by excessive bending forces. DIN EN 61076-2-101 (M12), DIN EN 61076-2-114 (M8) 051
Conformity Product standard Installation Cable Cable identification Cable Type Jacket Color	Attention: Observe the permissible bending radii when laying cables, as the IP protection class can be endangered by excessive bending forces. DIN EN 61076-2-101 (M12), DIN EN 61076-2-114 (M8) 051 5 yellow
Conformity Product standard Installation Cable Cable identification Cable Type Jacket Color Type of Certificate	Attention: Observe the permissible bending radii when laying cables, as the IP protection class can be endangered by excessive bending forces. DIN EN 61076-2-101 (M12), DIN EN 61076-2-114 (M8) 051 5 yellow cURus
Conformity Product standard Installation Cable Cable identification Cable Type Jacket Color Type of Certificate Amount stranding	Attention: Observe the permissible bending radii when laying cables, as the IP protection class can be endangered by excessive bending forces. DIN EN 61076-2-101 (M12), DIN EN 61076-2-114 (M8) 051 5 yellow cURus 1
Conformity Product standard Installation Cable Cable identification Cable Type Jacket Color Type of Certificate Amount stranding Stranding	Attention: Observe the permissible bending radii when laying cables, as the IP protection class can be endangered by excessive bending forces. DIN EN 61076-2-101 (M12), DIN EN 61076-2-114 (M8) 051 5 yellow cURus 1 4 wires twisted
Conformity Product standard Installation Cable Cable identification Cable Type Jacket Color Type of Certificate Amount stranding Stranding wire arrangement	Attention: Observe the permissible bending radii when laying cables, as the IP protection class can be endangered by excessive bending forces. DIN EN 61076-2-101 (M12), DIN EN 61076-2-114 (M8) 051 5 yellow cURus 1 4 wires twisted brown, black, blue, white
Conformity Product standard Installation Cable Cable identification Cable Type Jacket Color Type of Certificate Amount stranding Stranding wire arrangement Cable weigth	Attention: Observe the permissible bending radii when laying cables, as the IP protection class can be endangered by excessive bending forces. DIN EN 61076-2-101 (M12), DIN EN 61076-2-114 (M8) 051 5 yellow cURus 1 4 wires twisted brown, black, blue, white 31,9 g/m
Conformity Product standard Installation Cable Cable identification Cable Type Jacket Color Type of Certificate Amount stranding Stranding wire arrangement Cable weigth Material jacket	Attention: Observe the permissible bending radii when laying cables, as the IP protection class can be endangered by excessive bending forces. DIN EN 61076-2-101 (M12), DIN EN 61076-2-114 (M8) 051 5 yellow cURus 1 4 wires twisted brown, black, blue, white 31,9 g/m PUR
Conformity Product standard Installation Cable Cable identification Cable Type Jacket Color Type of Certificate Amount stranding Stranding wire arrangement Cable weigth Material jacket Shore hardness jacket	Attention: Observe the permissible bending radii when laying cables, as the IP protection class can be endangered by excessive bending forces. DIN EN 61076-2-101 (M12), DIN EN 61076-2-114 (M8) 051 5 yellow cURus 1 4 wires twisted brown, black, blue, white 31,9 g/m PUR 58 ± 3 Shore D
Conformity Product standard Installation Cable Cable identification Cable Type Jacket Color Type of Certificate Amount stranding Stranding wire arrangement Cable weigth Material jacket Shore hardness jacket Freedom from ingredients (jacket)	Attention: Observe the permissible bending radii when laying cables, as the IP protection class can be endangered by excessive bending forces. DIN EN 61076-2-101 (M12), DIN EN 61076-2-114 (M8) 051 5 yellow cURus 1 4 wires twisted brown, black, blue, white 31,9 g/m PUR 58 ± 3 Shore D lead-free, cadmium-free, CFC-free, halogen-free, silicone-free



Amount wires	4
Outer diameter insulation	1,25 mm
Outer diameter tolerance core insulation	±5%
Shore hardness wire insulation	74 ± 3 Shore D
Ingredient freeness wire insulation	lead-free, cadmium-free, CFC-free, halogen-free, silicone-free
Amount strands (wire)	32
Diameter of single wires	0,1 mm
Conductor crosssection (wire)	0,25 mm ²
Material conductor wire	Stranded copper wire, bare
Conductor type (wire)	strand class 6
Traversing distance (C-track)	5 m @ 25 °C horizontal
Nominal voltage AC max.	300 V
Current load capacity (standard)	to DIN VDE 0298-4
Current load capacity min. wire	3,6 A
Electrical resistance line constant wire	79 Ω/km @ 20 °C
AC withstand voltage (wire - wire)	2,5 kV @ 60 s
Power frequency withstand voltage (wire - jacket)	2,5 kV @ 60 s
Min. operating temperature (static)	-40 °C
Max. operating temperature (fixed)	80 °C / 90 °C @ 10000 h Operation
Operating temperature min. (dynamic)	-25 °C
Operating temperature max. (dynamic)	80 °C / 90 °C @ 10000 h Operation
Flame resistance	IEC 60332-2-2 UL 1581 § 1090 UL 1581 § 1100 FT2
chemical resistance	Good, application-related testing
Gasoline resistance	Good, application-related testing
Oil resistance	Good, application-related testing DIN EN 60811-404
Bending radius (fixed)	5 x Outer diameter
Bending radius (dynamic)	10 x Outer diameter
No. of bending cycles (C-track)	10 Mio. @ 25 °C
No. of torsion cycles	1 Mio.
Torsion speed	35 cycles/min
Torsion stress	± 360 °/m