


M12 male 0° / M8 female 0° A-cod.

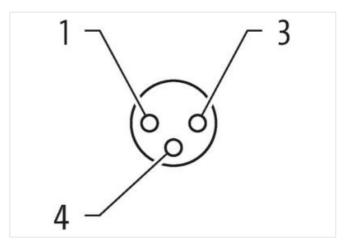
PUR 3x0.25 bk UL/CSA+robot+drag ch. 4.5m

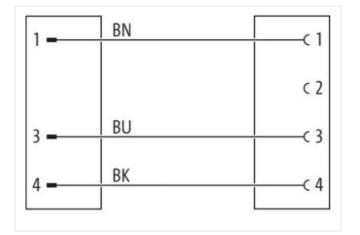
Male straight – female straight Zinc die casting, save-cover coated M12 – M8, 3-pole Art-No. 7005 - M12 Lite - (plastic hexagonal screw) on request Art-No. 7005 - M8 Lite - (plastic hexagonal screw) on request Plastic housings with good resistance against chemicals and oils. The resistance to aggressive media should be individually tested for your application. Further details on request. Further cable lengths on request.

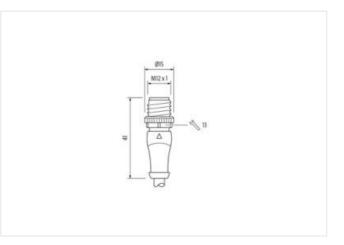
Link to Product

Illustration



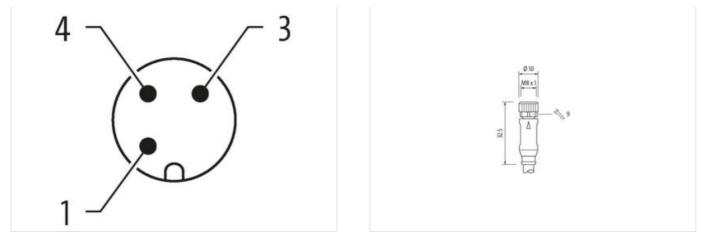






The information in this Product-PDF has been compiled with the utmost care. Liability for the correctness completeness and topicality of the information is restricted to gross negligence. Version: 2024-05-04





Product may differ from Image



Cable length	4,5 m
Side 1	
Tightening torque	0,6 Nm
Mounting method	inserted, screwed
Family construction form	M12
Thread	M12 x 1
suitable for corrugated tube (internal Ø)	10 mm
Coding	A
Material	PUR
Width across flats	SW13
Degree of protection (EN IEC 60529)	IP65, IP66K, IP67
Side 2	
Tightening torque	0,4 Nm
Mounting method	inserted, screwed
Family construction form	M8
Thread	M8 x 1
suitable for corrugated tube (internal $Ø$)	6,5 mm
Coding	A
Material	PUR
Width across flats	SW9
Commercial data	
ECLASS-6.0	27279218
ECLASS-7.0	27279218
ECLASS-8.0	27279218
ECLASS-9.0	27060311
ECLASS-10.1	27060311
ECLASS-11.1	27060311
ECLASS-12.0	27060311
ETIM-5.0	EC001855
customs tariff number	85444290
GTIN	4048879310741
Packaging unit	1

The information in this Product-PDF has been compiled with the utmost care. Liability for the correctness completeness and topicality of the information is restricted to gross negligence. Version: 2024-05-04



Electrical data | Supply

Electrical data Supply	
Operating voltage AC max.	50 V
Operating voltage DC max.	60 V
Operating voltage AC (UL-listed)	30 V
Operating voltage DC (UL-listed)	30 V
Current operating per contact max.	4 A
Device protection Electrical	
Additional condition protection degree	inserted, screwed
Pollution Degree	3
Rated surge voltage	1,5 kV
Material group (IEC 60664-1)	
Mechanical data Material data	
Coating locking	safe-cover coated
Coating of fitting	nickel plated
Material gasket	FKM
Locking material	Zinc die-casting
Material screw connection	Zinc die-casting
Mechanical data Mounting data	
Mounting method	inserted, screwed, Shaking protection
Environmental characteristics Climatic	
Operating temperature min.	-25 °C
Operating temperature max.	85 °C
Additional condition temperature range	depending on cable quality
Important installation notes	
Note on strain relief	Protect the connectors by suitable measures from mechanical loads, e.g. by the usage of cable ties.
Note on bending radius	Attention: Observe the permissible bending radii when laying cables, as the IP protection class can be
	endangered by excessive bending forces.
Conformity	endangered by excessive bending forces.
-	endangered by excessive bending forces. DIN EN 61076-2-101 (M12), DIN EN 61076-2-114 (M8)
Conformity	
Conformity Product standard	
Conformity Product standard Installation Cable	DIN EN 61076-2-101 (M12), DIN EN 61076-2-114 (M8)
Conformity Product standard Installation Cable Cable identification	DIN EN 61076-2-101 (M12), DIN EN 61076-2-114 (M8) 650
Conformity Product standard Installation Cable Cable identification Cable Type	DIN EN 61076-2-101 (M12), DIN EN 61076-2-114 (M8) 650 5
Conformity Product standard Installation Cable Cable identification Cable Type Jacket Color	DIN EN 61076-2-101 (M12), DIN EN 61076-2-114 (M8) 650 5 black
Conformity Product standard Installation Cable Cable identification Cable Type Jacket Color Type of Certificate	DIN EN 61076-2-101 (M12), DIN EN 61076-2-114 (M8) 650 5 black cURus
Conformity Product standard Installation Cable Cable identification Cable Type Jacket Color Type of Certificate Amount stranding	DIN EN 61076-2-101 (M12), DIN EN 61076-2-114 (M8) 650 5 black cURus 1
Conformity Product standard Installation Cable Cable identification Cable Type Jacket Color Type of Certificate Amount stranding Stranding	DIN EN 61076-2-101 (M12), DIN EN 61076-2-114 (M8) 650 5 black cURus 1 3 wires twisted
Conformity Product standard Installation Cable Cable identification Cable Type Jacket Color Type of Certificate Amount stranding Stranding wire arrangement Traversing distance (C-track)	DIN EN 61076-2-101 (M12), DIN EN 61076-2-114 (M8) 650 5 black cURus 1 3 wires twisted brown, black, blue
Conformity Product standard Installation Cable Cable identification Cable Type Jacket Color Type of Certificate Amount stranding Stranding wire arrangement	DIN EN 61076-2-101 (M12), DIN EN 61076-2-114 (M8) 650 5 black cURus 1 3 wires twisted brown, black, blue 5 m @ 25 °C horizontal
Conformity Product standard Installation Cable Cable identification Cable Type Jacket Color Type of Certificate Amount stranding Stranding wire arrangement Traversing distance (C-track) Cable weigth Material jacket	DIN EN 61076-2-101 (M12), DIN EN 61076-2-114 (M8) 650 5 black cURus 1 3 wires twisted brown, black, blue 5 m @ 25 °C horizontal 26,4 g/m
Conformity Product standard Installation Cable Cable identification Cable Type Jacket Color Type of Certificate Amount stranding Stranding wire arrangement Traversing distance (C-track) Cable weigth Material jacket Shore hardness jacket	DIN EN 61076-2-101 (M12), DIN EN 61076-2-114 (M8) 650 5 black cURus 1 3 wires twisted brown, black, blue 5 m @ 25 °C horizontal 26,4 g/m PUR
Conformity Product standard Installation Cable Cable identification Cable Type Jacket Color Type of Certificate Amount stranding Stranding wire arrangement Traversing distance (C-track) Cable weigth	DIN EN 61076-2-101 (M12), DIN EN 61076-2-114 (M8) 650 5 black cURus 1 3 wires twisted brown, black, blue 5 m @ 25 °C horizontal 26,4 g/m PUR 58 ± 3 Shore D
Conformity Product standard Installation Cable Cable identification Cable Type Jacket Color Type of Certificate Amount stranding Stranding wire arrangement Traversing distance (C-track) Cable weigth Material jacket Shore hardness jacket Freedom from ingredients (jacket) Outer-diameter (jacket)	DIN EN 61076-2-101 (M12), DIN EN 61076-2-114 (M8) 650 5 black cURus 1 3 wires twisted brown, black, blue 5 m @ 25 °C horizontal 26,4 g/m PUR 58 ± 3 Shore D lead-free, cadmium-free, CFC-free, halogen-free, silicone-free
Conformity Product standard Installation Cable Cable identification Cable Type Jacket Color Type of Certificate Amount stranding Stranding wire arrangement Traversing distance (C-track) Cable weigth Material jacket Shore hardness jacket Freedom from ingredients (jacket) Outer-diameter (jacket) Tolerance outer diameter (sheath)	DIN EN 61076-2-101 (M12), DIN EN 61076-2-114 (M8) 650 5 black cURus 1 3 wires twisted brown, black, blue 5 m @ 25 °C horizontal 26,4 g/m PUR 58 ± 3 Shore D lead-free, cadmium-free, CFC-free, halogen-free, silicone-free 4,3 mm
Conformity Product standard Installation Cable Cable identification Cable Type Jacket Color Type of Certificate Amount stranding Stranding wire arrangement Traversing distance (C-track) Cable weigth Material jacket Shore hardness jacket Freedom from ingredients (jacket) Outer-diameter (jacket) Tolerance outer diameter (sheath) Material wire insulation	DIN EN 61076-2-101 (M12), DIN EN 61076-2-114 (M8) 650 5 black cURus 1 3 wires twisted brown, black, blue 5 m @ 25 °C horizontal 26,4 g/m PUR 58 ± 3 Shore D lead-free, cadmium-free, CFC-free, halogen-free, silicone-free 4,3 mm ± 5 %
Conformity Product standard Installation Cable Cable identification Cable Type Jacket Color Type of Certificate Amount stranding Stranding wire arrangement Traversing distance (C-track) Cable weigth Material jacket Shore hardness jacket Freedom from ingredients (jacket)	DIN EN 61076-2-101 (M12), DIN EN 61076-2-114 (M8) 650 5 black cURus 1 3 wires twisted brown, black, blue 5 m @ 25 °C horizontal 26,4 g/m PUR 58 ± 3 Shore D lead-free, cadmium-free, CFC-free, halogen-free, silicone-free 4,3 mm ± 5 % PP
Conformity Product standard Installation Cable Cable identification Cable Type Jacket Color Type of Certificate Amount stranding Stranding wire arrangement Traversing distance (C-track) Cable weigth Material jacket Shore hardness jacket Freedom from ingredients (jacket) Outer-diameter (jacket) Tolerance outer diameter (sheath) Material wire insulation Amount wires	DIN EN 61076-2-101 (M12), DIN EN 61076-2-114 (M8) 650 5 black cURus 1 3 wires twisted brown, black, blue 5 m @ 25 °C horizontal 26,4 g/m PUR 58 ± 3 Shore D lead-free, cadmium-free, CFC-free, halogen-free, silicone-free 4,3 mm ± 5 % PP 3
Conformity Product standard Installation Cable Cable identification Cable Type Jacket Color Type of Certificate Amount stranding Stranding wire arrangement Traversing distance (C-track) Cable weigth Material jacket Shore hardness jacket Freedom from ingredients (jacket) Outer-diameter (jacket) Tolerance outer diameter (sheath) Material wire insulation Amount wires Outer diameter insulation	DIN EN 61076-2-101 (M12), DIN EN 61076-2-114 (M8) 650 5 black cURus 1 3 wires twisted brown, black, blue 5 m @ 25 °C horizontal 26,4 g/m PUR 58 ± 3 Shore D lead-free, cadmium-free, CFC-free, halogen-free, silicone-free 4,3 mm ± 5 % PP 3 1,25 mm
Conformity Product standard Installation Cable Cable identification Cable Type Jacket Color Type of Certificate Amount stranding Stranding wire arrangement Traversing distance (C-track) Cable weigth Material jacket Shore hardness jacket Freedom from ingredients (jacket) Outer-diameter (jacket) Tolerance outer diameter (sheath) Material wire insulation Amount wires Outer diameter insulation Outer diameter tolerance core insulation	DIN EN 61076-2-101 (M12), DIN EN 61076-2-114 (M8) 650 5 black cURus 1 3 wires twisted brown, black, blue 5 m @ 25 °C horizontal 26,4 g/m PUR 58 ± 3 Shore D lead-free, cadmium-free, CFC-free, halogen-free, silicone-free 4,3 mm ± 5 % PP 3 1,25 mm ± 5 %
Conformity Product standard Installation Cable Cable identification Cable Type Jacket Color Type of Certificate Amount stranding Stranding wire arrangement Traversing distance (C-track) Cable weigth Material jacket Shore hardness jacket Freedom from ingredients (jacket) Outer-diameter (jacket) Tolerance outer diameter (sheath) Material wire insulation Amount wires Outer diameter insulation Amount wires Outer diameter tolerance core insulation Shore hardness wire insulation	DIN EN 61076-2-101 (M12), DIN EN 61076-2-114 (M8) 650 5 black cURus 1 3 wires twisted brown, black, blue 5 m @ 25 °C horizontal 26,4 g/m PUR 58 ± 3 Shore D lead-free, cadmium-free, CFC-free, halogen-free, silicone-free 4,3 mm ± 5 % PP 3 1.25 mm ± 5 % 74 ± 3 Shore D

The information in this Product-PDF has been compiled with the utmost care. Liability for the correctness completeness and topicality of the information is restricted to gross negligence. Version: 2024-05-04



Conductor crosssection (wire)	0,25 mm²
Material conductor wire	Stranded copper wire, bare
Conductor type (wire)	strand class 6
Nominal voltage AC max.	300 V
Current load capacity (standard)	to DIN VDE 0298-4
Current load capacity min. wire	4,5 A
Electrical resistance line constant wire	79 Ω/km @ 20 °C
AC withstand voltage (wire - wire)	2,5 kV @ 60 s
Power frequency withstand voltage (wire - jacket)	2,5 kV @ 60 s
Min. operating temperature (static)	-40 °C
Max. operating temperature (fixed)	80 °C / 90 °C @ 10000 h Operation
Operating temperature min. (dynamic)	-25 °C
Operating temperature max. (dynamic)	80 °C / 90 °C @ 10000 h Operation
UV resistance	DIN EN ISO 4892-2 A
Flame resistance	IEC 60332-2-2 UL 1581 § 1100 FT2 UL 1581 § 1090
chemical resistance	Good, application-related testing
Gasoline resistance	Good, application-related testing
Oil resistance	DIN EN 60811-404 Good, application-related testing
Bending radius (fixed)	5 x Outer diameter
Bending radius (dynamic)	10 x Outer diameter
Travel speed (C-track)	10 Mio. @ 25 °C
No. of torsion cycles	1 Mio.
Torsion stress	± 360 °/m
Torsion speed	35 cycles/min

The information in this Product-PDF has been compiled with the utmost care. Liability for the correctness completeness and topicality of the information is restricted to gross negligence. Version: 2024-05-04