


M12 male 0° / M8 female 0° A-cod.

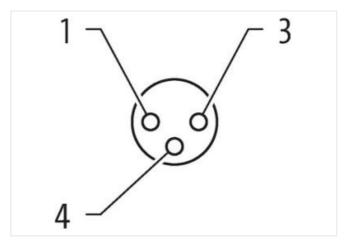
PUR 3x0.25 ye UL/CSA+drag ch. 1m

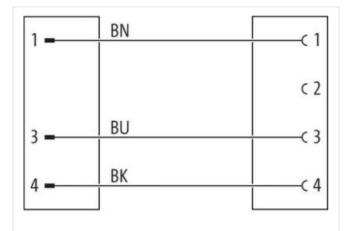
Male straight – female straight M12 – M8, 3-pole Art-No. 7005 - M12 Lite - (plastic hexagonal screw) on request Art-No. 7005 - M8 Lite - (plastic hexagonal screw) on request Plastic housings with good resistance against chemicals and oils. The resistance to aggressive media should be individually tested for your application. Further details on request. Further cable lengths on request.

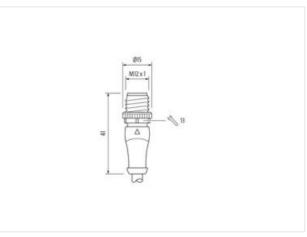
Link to Product

Illustration



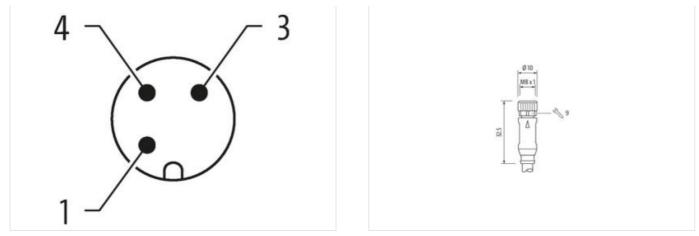






The information in this Product-PDF has been compiled with the utmost care. Liability for the correctness completeness and topicality of the information is restricted to gross negligence. Version: 2024-05-06





Product may differ from Image



Cable length	1 m
Side 1	
Tightening torque	0,6 Nm
Mounting method	inserted, screwed
Family construction form	M12
Thread	M12 x 1
suitable for corrugated tube (internal $Ø$)	10 mm
Coding	A
Material	PUR
Width across flats	SW13
Degree of protection (EN IEC 60529)	IP65, IP66K, IP67
Side 2	
Tightening torque	0,4 Nm
Mounting method	inserted, screwed
Family construction form	M8
Thread	M8 x 1
suitable for corrugated tube (internal \emptyset)	6,5 mm
Coding	A
Material	PUR
Width across flats	SW9
Commercial data	
ECLASS-6.0	27279218
ECLASS-7.0	27279218
ECLASS-8.0	27279218
ECLASS-9.0	27060311
ECLASS-10.1	27060311
ECLASS-11.1	27060311
ECLASS-12.0	27060311
ETIM-5.0	EC001855
customs tariff number	85444290
GTIN	4048879164115
Packaging unit	1

The information in this Product-PDF has been compiled with the utmost care. Liability for the correctness completeness and topicality of the information is restricted to gross negligence. Version: 2024-05-06



Electrical data | Supply

Electrical data Supply	
Operating voltage AC max.	50 V
Operating voltage DC max.	60 V
Operating voltage AC (UL-listed)	30 V
Operating voltage DC (UL-listed)	30 V
Current operating per contact max.	4 A
Device protection Electrical	
Additional condition protection degree	inserted, screwed
Pollution Degree	3
Rated surge voltage	1,5 kV
Material group (IEC 60664-1)	
Mechanical data Material data	
Coating locking	Nickeled
Coating of fitting	nickel plated
Material gasket	FKM
Locking material	Zinc die-casting
Material screw connection	Zinc die-casting
Mechanical data Mounting data	•
Mounting method	inserted, screwed, Shaking protection
Environmental characteristics Climatic	
	-25 °C
Operating temperature min. Operating temperature max.	-25 °C
Additional condition temperature range	depending on cable quality
Important installation notes	
Note on strain relief	Protect the connectors by suitable measures from mechanical loads, e.g. by the usage of cable ties.
	Attenden Observer des severals dels besedes seden se de la des sedens se des ID severals des severals de s
Note on bending radius	Attention: Observe the permissible bending radii when laying cables, as the IP protection class can be endangered by excessive bending forces.
Note on bending radius Conformity	
-	
Conformity	endangered by excessive bending forces.
Conformity Product standard	endangered by excessive bending forces.
Conformity Product standard Installation Cable Cable identification	endangered by excessive bending forces. DIN EN 61076-2-101 (M12), DIN EN 61076-2-114 (M8)
Conformity Product standard Installation Cable Cable identification	endangered by excessive bending forces. DIN EN 61076-2-101 (M12), DIN EN 61076-2-114 (M8) 030
Conformity Product standard Installation Cable Cable identification Cable Type	endangered by excessive bending forces. DIN EN 61076-2-101 (M12), DIN EN 61076-2-114 (M8) 030 3
Conformity Product standard Installation Cable Cable identification Cable Type Jacket Color	endangered by excessive bending forces. DIN EN 61076-2-101 (M12), DIN EN 61076-2-114 (M8) 030 3 yellow
Conformity Product standard Installation Cable Cable identification Cable Type Jacket Color Type of Certificate Amount stranding	endangered by excessive bending forces. DIN EN 61076-2-101 (M12), DIN EN 61076-2-114 (M8) 030 3 yellow cURus
Conformity Product standard Installation Cable Cable identification Cable Type Jacket Color Type of Certificate	endangered by excessive bending forces. DIN EN 61076-2-101 (M12), DIN EN 61076-2-114 (M8) 030 3 yellow cURus 1
Conformity Product standard Installation Cable Cable identification Cable Type Jacket Color Type of Certificate Amount stranding Stranding wire arrangement	endangered by excessive bending forces. DIN EN 61076-2-101 (M12), DIN EN 61076-2-114 (M8) 030 3 yellow cURus 1 3 wires twisted
Conformity Product standard Installation Cable Cable identification Cable Type Jacket Color Type of Certificate Amount stranding Stranding wire arrangement	endangered by excessive bending forces. DIN EN 61076-2-101 (M12), DIN EN 61076-2-114 (M8) 030 3 yellow cURus 1 3 wires twisted brown, black, blue
Conformity Product standard Installation Cable Cable identification Cable Type Jacket Color Type of Certificate Amount stranding Stranding wire arrangement Traversing distance (C-track) Cable weigth	endangered by excessive bending forces. DIN EN 61076-2-101 (M12), DIN EN 61076-2-114 (M8) 030 3 yellow cURus 1 3 wires twisted brown, black, blue 10 m @ 25 °C horizontal
Conformity Product standard Installation Cable Cable identification Cable Type Jacket Color Type of Certificate Amount stranding Stranding wire arrangement Traversing distance (C-track) Cable weigth Material jacket	endangered by excessive bending forces. DIN EN 61076-2-101 (M12), DIN EN 61076-2-114 (M8) 030 3 yellow cURus 1 3 wires twisted brown, black, blue 10 m @ 25 °C horizontal 26,4 g/m
Conformity Product standard Installation Cable Cable identification Cable Type Jacket Color Type of Certificate Amount stranding Stranding wire arrangement Traversing distance (C-track) Cable weigth Material jacket Shore hardness jacket	endangered by excessive bending forces. DIN EN 61076-2-101 (M12), DIN EN 61076-2-114 (M8) 030 3 yellow cURus 1 3 wires twisted brown, black, blue 10 m @ 25 °C horizontal 26,4 g/m PUR
Conformity Product standard Installation Cable Cable identification Cable Type Jacket Color Type of Certificate Amount stranding Stranding wire arrangement Traversing distance (C-track) Cable weigth Material jacket Shore hardness jacket Freedom from ingredients (jacket)	endangered by excessive bending forces. DIN EN 61076-2-101 (M12), DIN EN 61076-2-114 (M8) 030 3 yellow cURus 1 3 wires twisted brown, black, blue 10 m @ 25 °C horizontal 26,4 g/m PUR 90 ± 5 Shore A
Conformity Product standard Installation Cable Cable identification Cable Type Jacket Color Type of Certificate Amount stranding Stranding wire arrangement Traversing distance (C-track) Cable weigth Material jacket Shore hardness jacket Freedom from ingredients (jacket) Outer-diameter (jacket)	endangered by excessive bending forces. DIN EN 61076-2-101 (M12), DIN EN 61076-2-114 (M8) 030 3 yellow cURus 1 3 wires twisted brown, black, blue 10 m @ 25 °C horizontal 26,4 g/m PUR 90 ± 5 Shore A lead-free, cadmium-free, CFC-free, halogen-free, silicone-free
Conformity Product standard Installation Cable Cable identification Cable Type Jacket Color Type of Certificate Amount stranding Stranding wire arrangement Traversing distance (C-track) Cable weigth Material jacket Shore hardness jacket Freedom from ingredients (jacket) Outer-diameter (jacket) Tolerance outer diameter (sheath)	endangered by excessive bending forces. DIN EN 61076-2-101 (M12), DIN EN 61076-2-114 (M8) 030 3 yellow cURus 1 3 wires twisted brown, black, blue 10 m @ 25 °C horizontal 26,4 g/m PUR 90 ± 5 Shore A lead-free, cadmium-free, CFC-free, halogen-free, silicone-free 4,1 mm
Conformity Product standard Installation Cable Cable identification Cable Type Jacket Color Type of Certificate Amount stranding Stranding wire arrangement Traversing distance (C-track) Cable weigth Material jacket Shore hardness jacket Freedom from ingredients (jacket) Outer-diameter (jacket) Tolerance outer diameter (sheath) Material wire insulation	endangered by excessive bending forces. DIN EN 61076-2-101 (M12), DIN EN 61076-2-114 (M8) 030 3 yellow cURus 1 3 wires twisted brown, black, blue 10 m @ 25 °C horizontal 26,4 g/m PUR 90 ± 5 Shore A lead-free, cadmium-free, CFC-free, halogen-free, silicone-free 4,1 mm ± 5 %
Conformity Product standard Installation Cable Cable identification Cable Type Jacket Color Type of Certificate Amount stranding Stranding wire arrangement Traversing distance (C-track)	endangered by excessive bending forces. DIN EN 61076-2-101 (M12), DIN EN 61076-2-114 (M8) 030 3 yellow cURus 1 3 wires twisted brown, black, blue 10 m @ 25 °C horizontal 26,4 g/m PUR 90 ± 5 Shore A lead-free, cadmium-free, CFC-free, halogen-free, silicone-free 4,1 mm ± 5 % PP
Conformity Product standard Installation Cable Cable identification Cable Type Jacket Color Type of Certificate Amount stranding Stranding wire arrangement Traversing distance (C-track) Cable weigth Material jacket Shore hardness jacket Freedom from ingredients (jacket) Outer-diameter (jacket) Tolerance outer diameter (sheath) Material wire insulation Amount wires	endangered by excessive bending forces. DIN EN 61076-2-101 (M12), DIN EN 61076-2-114 (M8) 030 3 yellow cURus 1 3 wires twisted brown, black, blue 10 m @ 25 °C horizontal 26,4 g/m PUR 90 ± 5 Shore A lead-free, cadmium-free, CFC-free, halogen-free, silicone-free 4,1 mm ± 5 % PP 3
Conformity Product standard Installation Cable Cable identification Cable Type Jacket Color Type of Certificate Amount stranding Stranding wire arrangement Traversing distance (C-track) Cable weigth Material jacket Shore hardness jacket Freedom from ingredients (jacket) Outer-diameter (jacket) Tolerance outer diameter (sheath) Material wire insulation Amount wires Outer diameter insulation	endangered by excessive bending forces. DIN EN 61076-2-101 (M12), DIN EN 61076-2-114 (M8) 030 3 yellow cURus 1 3 wires twisted brown, black, blue 10 m @ 25 °C horizontal 26,4 g/m PUR 90 ± 5 Shore A lead-free, cadmium-free, CFC-free, halogen-free, silicone-free 4,1 mm ± 5 % PP 3 1,25 mm
Conformity Product standard Installation Cable Cable identification Cable Type Jacket Color Type of Certificate Amount stranding Stranding wire arrangement Traversing distance (C-track) Cable weigth Material jacket Shore hardness jacket Freedom from ingredients (jacket) Outer-diameter (jacket) Tolerance outer diameter (sheath) Material wire insulation Amount wires Outer diameter insulation Outer diameter tolerance core insulation	endangered by excessive bending forces. DIN EN 61076-2-101 (M12), DIN EN 61076-2-114 (M8) 030 3 yellow cURus 1 3 wires twisted brown, black, blue 10 m @ 25 °C horizontal 26,4 g/m PUR 90 ± 5 Shore A lead-free, cadmium-free, CFC-free, halogen-free, silicone-free 4,1 mm ± 5 % PP 3 1,25 mm ± 5 %
Conformity Product standard Installation Cable Cable identification Cable Type Jacket Color Type of Certificate Amount stranding Stranding wire arrangement Traversing distance (C-track) Cable weigth Material jacket Shore hardness jacket Freedom from ingredients (jacket) Outer-diameter (jacket) Tolerance outer diameter (sheath) Material wire insulation Amount wires Outer diameter insulation Amount wires Outer diameter tolerance core insulation Shore hardness wire insulation	endangered by excessive bending forces. DIN EN 61076-2-101 (M12), DIN EN 61076-2-114 (M8) 030 3 yellow cURus 1 3 wires twisted brown, black, blue 10 m @ 25 °C horizontal 26,4 g/m PUR 90 ± 5 Shore A lead-free, cadmium-free, CFC-free, halogen-free, silicone-free 4,1 mm ± 5 % PP 3 1,25 mm ± 5 % 70 ± 5 Shore D

The information in this Product-PDF has been compiled with the utmost care. Liability for the correctness completeness and topicality of the information is restricted to gross negligence. Version: 2024-05-06



Conductor crosssection (wire)	0,25 mm ²
Material conductor wire	Stranded copper wire, bare
Conductor type (wire)	strand class 6
Nominal voltage AC max.	300 V
Current load capacity (standard)	to DIN VDE 0298-4
Current load capacity min. wire	4,5 A
Electrical resistance line constant wire	79 Ω/km @ 20 °C
AC withstand voltage (wire - wire)	2,5 kV @ 60 s
Power frequency withstand voltage (wire - jacket)	2,5 kV @ 60 s
Min. operating temperature (static)	-40 °C
Max. operating temperature (fixed)	80 °C / 90 °C @ 10000 h Operation
Operating temperature min. (dynamic)	-25 °C
Operating temperature max. (dynamic)	80 °C / 90 °C @ 10000 h Operation
Flame resistance	IEC 60332-2-2 UL 1581 § 1100 FT2 UL 1581 § 1090
chemical resistance	Good, application-related testing
Gasoline resistance	Good, application-related testing
Oil resistance	Good, application-related testing DIN EN 60811-404
Bending radius (fixed)	5 x Outer diameter
Bending radius (dynamic)	10 x Outer diameter
Travel speed (C-track)	10 Mio. @ 25 °C
No. of torsion cycles	2 Mio.
Torsion stress	± 180 °/m
Torsion speed	35 cycles/min

The information in this Product-PDF has been compiled with the utmost care. Liability for the correctness completeness and topicality of the information is restricted to gross negligence. Version: 2024-05-06