

M12 male 0° / M12 female 0° A-cod. shielded

PUR 5x0.34 shielded gy 0.4m


Male straight – female straight M12 – M12, 5-pole A-coded shielded

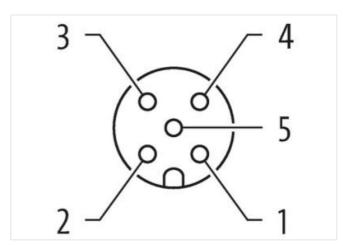
Plastic housings with good resistance against chemicals and oils.

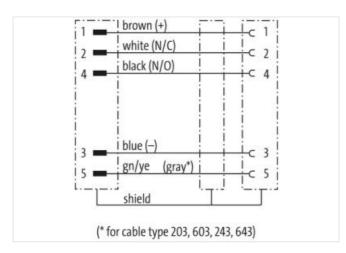
The resistance to aggressive media should be individually tested for your application. Further details on request. Further cable lengths on request.

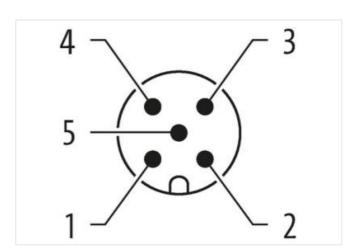
Link to Product

Illustration



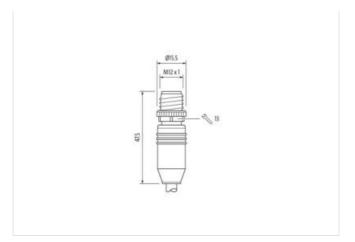


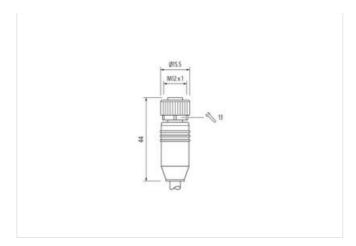






stay connected





Product may differ from Image









Cable length	0,4 m
Side 1	
Tightening torque	0,6 Nm
Mounting method	inserted, screwed
Coating contact	gold plated
Family construction form	M12
Thread	M12 x 1
Coding	A
Material contact	Copper alloy
Material	PUR
No. of poles	5
Width across flats	SW13
Degree of protection (EN IEC 60529)	IP65, IP66K, IP67
Side 2	
Tightening torque	0,6 Nm
Mounting method	inserted, screwed
Coating contact	gold plated
Family construction form	M12
Thread	M12 x 1
Coding	A
Material contact	Copper alloy
Material	PUR
No. of poles	5
Width across flats	SW13
Commercial data	
ECLASS-6.0	27279218
ECLASS-7.0	27279218
ECLASS-8.0	27279218
ECLASS-9.0	27060311
ECLASS-10.1	27060311
ECLASS-11.1	27060311
ECLASS-12.0	27060311
ETIM-5.0	EC001855

The information in this Product-PDF has been compiled with the utmost care. Liability for the correctness completeness and topicality of the information is restricted to gross negligence. Version: 2024-05-22



stay connected

customs tariff number	85444290
GTIN	4048879370707
Packaging unit	1
Electrical data Supply	
Operating voltage AC max.	60 V
Operating voltage DC max.	60 V
Current operating per contact max.	4 A
Diagnostics	
Status indication LED	no
Installation Connection	
Mounting set	M12 x 1
Device protection Electrical	··· ·
Additional condition protection degree	inserted, screwed
Pollution Degree	3
Rated surge voltage	1,5 kV
Material group (IEC 60664-1)	1,5 KV
	'
Mechanical data	
Contour for corrugated hose	without
Mechanical data Material data	
Coating locking	Nickeled
Coating of fitting	nickel plated
Material gasket	FKM
Locking material	Zinc die-casting
Material screw connection	Zinc die-casting
Mechanical data Mounting data	
Mounting method	inserted, screwed, Shaking protection
Environmental characteristics Climatic	
Operating temperature min.	-25 °C
Operating temperature max.	85 °C
Additional condition temperature range	depending on cable quality
Important installation notes	
Note on strain relief	Protect the connectors by suitable measures from mechanical loads, e.g. by the usage of cable ties.
Note on bending radius	Attention: Observe the permissible bending radii when laying cables, as the IP protection class can be endangered by excessive bending forces.
Conformity	
Product standard	DIN EN 61076-2-101 (M12)
Installation Cable	
wire arrangement	brown, black, blue, white, green-yellow
Cable identification	349
Jacket Color	gray
Amount stranding	1
Stranding	5 wires around Core filler twisted
Cable shielding (type)	copper braid, tinned
Cable shielding (coverage)	85 %
Banding	Fleece, Foil
Filler	yes
wire arrangement	brown, black, blue, white, green-yellow
Cable weigth	59,4 g/m
Material jacket	PUR
Shore hardness jacket	85 ± 5 Shore A

The information in this Product-PDF has been compiled with the utmost care. Liability for the correctness completeness and topicality of the information is restricted to gross negligence. Version: 2024-05-22



Freedom from ingredients (jacket)	lead-free, cadmium-free, CFC-free, halogen-free
Outer-diameter (jacket)	5,9 mm
Tolerance outer diameter (sheath)	±5%
Material inner jacket	PVC
Color (inner jacket)	gray
Material wire insulation	PVC
Amount wires	5
Outer diameter insulation	1,45 mm
Outer diameter tolerance core insulation	±5%
Shore hardness wire insulation	85 ± 5 Shore A
Material properties wire insulation	good machinability
Ingredient freeness wire insulation	lead-free, cadmium-free, CFC-free, silicone-free
Amount strands (wire)	42
Diameter of single wires	0,1 mm
Conductor crosssection (wire)	0,34 mm²
Material conductor wire	Stranded copper wire, bare
Conductor type (wire)	strand class 6
Max. rated voltage (conductor - conductor)	350 V
Max. rated voltage (conductor - ground)	300 V
Current load capacity (standard)	to DIN VDE 0298-4
Current load capacity min. wire	4,5 A
Electrical resistance line constant wire	57 Ω/km @ 20 °C
Lieutiluai resistance iine constant wire	37 12 Kill @ 20 G
AC withstand voltage (wire - wire)	2 kV @ 60 s
AC withstand voltage (wire - wire) Power frequency withstand voltage (wire -	2 kV @ 60 s
AC withstand voltage (wire - wire) Power frequency withstand voltage (wire - jacket)	2 kV @ 60 s 2 kV @ 60 s
AC withstand voltage (wire - wire) Power frequency withstand voltage (wire - jacket) AC withstand voltage (wire - shield)	2 kV @ 60 s 2 kV @ 60 s 1,5 kV @ 60 s
AC withstand voltage (wire - wire) Power frequency withstand voltage (wire - jacket) AC withstand voltage (wire - shield) Min. operating temperature (static)	2 kV @ 60 s 2 kV @ 60 s 1,5 kV @ 60 s -40 °C
AC withstand voltage (wire - wire) Power frequency withstand voltage (wire - jacket) AC withstand voltage (wire - shield) Min. operating temperature (static) Max. operating temperature (fixed)	2 kV @ 60 s 2 kV @ 60 s 1,5 kV @ 60 s -40 °C 80 °C
AC withstand voltage (wire - wire) Power frequency withstand voltage (wire - jacket) AC withstand voltage (wire - shield) Min. operating temperature (static) Max. operating temperature (fixed) Operating temperature min. (dynamic)	2 kV @ 60 s 2 kV @ 60 s 1,5 kV @ 60 s -40 °C 80 °C -5 °C
AC withstand voltage (wire - wire) Power frequency withstand voltage (wire - jacket) AC withstand voltage (wire - shield) Min. operating temperature (static) Max. operating temperature (fixed) Operating temperature min. (dynamic) Operating temperature max. (dynamic)	2 kV @ 60 s 2 kV @ 60 s 1,5 kV @ 60 s -40 °C 80 °C -5 °C 70 °C
AC withstand voltage (wire - wire) Power frequency withstand voltage (wire - jacket) AC withstand voltage (wire - shield) Min. operating temperature (static) Max. operating temperature (fixed) Operating temperature min. (dynamic) Operating temperature max. (dynamic) Flame resistance	2 kV @ 60 s 2 kV @ 60 s 1,5 kV @ 60 s -40 °C 80 °C -5 °C 70 °C IEC 60332-2-2 UL 1581 § 1090 UL 1581 § 1100 FT2
AC withstand voltage (wire - wire) Power frequency withstand voltage (wire - jacket) AC withstand voltage (wire - shield) Min. operating temperature (static) Max. operating temperature (fixed) Operating temperature min. (dynamic) Operating temperature max. (dynamic) Flame resistance chemical resistance	2 kV @ 60 s 2 kV @ 60 s 1,5 kV @ 60 s -40 °C 80 °C -5 °C 70 °C IEC 60332-2-2 UL 1581 § 1090 UL 1581 § 1100 FT2 Good, application-related testing
AC withstand voltage (wire - wire) Power frequency withstand voltage (wire - jacket) AC withstand voltage (wire - shield) Min. operating temperature (static) Max. operating temperature (fixed) Operating temperature min. (dynamic) Operating temperature max. (dynamic) Flame resistance chemical resistance Gasoline resistance	2 kV @ 60 s 2 kV @ 60 s 1,5 kV @ 60 s -40 °C 80 °C -5 °C 70 °C IEC 60332-2-2 UL 1581 § 1090 UL 1581 § 1100 FT2 Good, application-related testing Good, application-related testing
AC withstand voltage (wire - wire) Power frequency withstand voltage (wire - jacket) AC withstand voltage (wire - shield) Min. operating temperature (static) Max. operating temperature (fixed) Operating temperature min. (dynamic) Operating temperature max. (dynamic) Flame resistance chemical resistance Gasoline resistance Oil resistance	2 kV @ 60 s 2 kV @ 60 s 1,5 kV @ 60 s -40 °C 80 °C -5 °C 70 °C IEC 60332-2-2 UL 1581 § 1090 UL 1581 § 1100 FT2 Good, application-related testing Good, application-related testing DIN EN 60811-404 Good, application-related testing
AC withstand voltage (wire - wire) Power frequency withstand voltage (wire - jacket) AC withstand voltage (wire - shield) Min. operating temperature (static) Max. operating temperature (fixed) Operating temperature min. (dynamic) Operating temperature max. (dynamic) Flame resistance chemical resistance Gasoline resistance Oil resistance Bending radius (fixed)	2 kV @ 60 s 1,5 kV @ 60 s -40 °C 80 °C -5 °C 70 °C IEC 60332-2-2 UL 1581 § 1090 UL 1581 § 1100 FT2 Good, application-related testing Good, application-related testing DIN EN 60811-404 Good, application-related testing 10 x Outer diameter
AC withstand voltage (wire - wire) Power frequency withstand voltage (wire - jacket) AC withstand voltage (wire - shield) Min. operating temperature (static) Max. operating temperature (fixed) Operating temperature min. (dynamic) Operating temperature max. (dynamic) Flame resistance chemical resistance Gasoline resistance Oil resistance Bending radius (fixed) Bending radius (dynamic)	2 kV @ 60 s 1,5 kV @ 60 s -40 °C 80 °C -5 °C 70 °C IEC 60332-2-2 UL 1581 § 1090 UL 1581 § 1100 FT2 Good, application-related testing Good, application-related testing DIN EN 60811-404 Good, application-related testing 10 x Outer diameter