

M12 male 0° / M12 female 90° A-cod. LED

PUR 4x0.34 bk UL/CSA 1.5m

⚠ NOTICE ⚠ PRODUCT IS DISCONTINUED. PLEASE HAVE A LOOK AT THE ALTERNATIVE PRODUCTS.

Male straight – female 90°

M12 - M12, 4-pole

3× LED (PNP), (NPN) on request


Art-No. 7005 - M12 Lite - (plastic hexagonal screw) on request

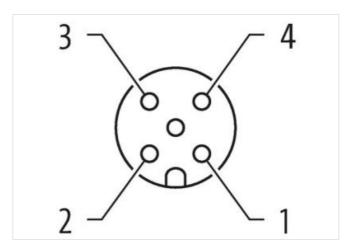
Plastic housings with good resistance against chemicals and oils.

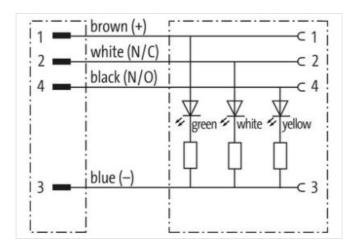
The resistance to aggressive media should be individually tested for your application. Further details on request. Further cable lengths on request.

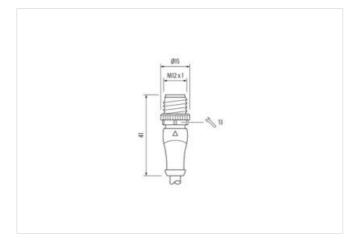
Link to Product

Illustration



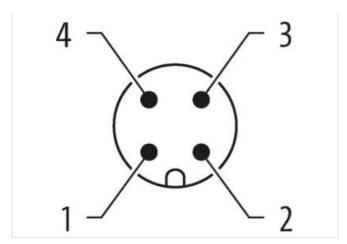


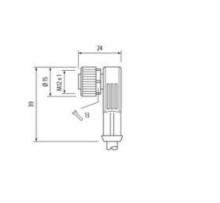






stay connected





Product may differ from Image



Cable length





1,5 m





| Cable length | 1,5 111 |
|--|-------------------|
| Side 1 | |
| Tightening torque | 0,6 Nm |
| Mounting method | inserted, screwed |
| Family construction form | M12 |
| Thread | M12 x 1 |
| suitable for corrugated tube (internal \emptyset) | 10 mm |
| Material | PUR |
| Width across flats | SW13 |
| Degree of protection (EN IEC 60529) | IP65, IP66K, IP67 |
| Side 2 | |
| Tightening torque | 0,6 Nm |
| Mounting method | inserted, screwed |
| Family construction form | M12 |
| Thread | M12 x 1 |
| suitable for corrugated tube (internal \emptyset) | 10 mm |
| Material | PUR |
| Width across flats | SW13 |
| Degree of protection (EN IEC 60529) | IP65, IP66K, IP67 |
| Commercial data | |
| ECLASS-6.0 | 27279218 |
| ECLASS-6.1 | 27279218 |
| ECLASS-7.0 | 27279218 |
| ECLASS-8.0 | 27279218 |
| ECLASS-9.0 | 27060311 |
| ECLASS-10.1 | 27060311 |
| ECLASS-11.1 | 27060311 |
| ECLASS-12.0 | 27060311 |
| ETIM-5.0 | EC001855 |
| customs tariff number | 85444290 |
| GTIN | 4048879169592 |
| Packaging unit | 1 |
| Floatrical data Complex | |

Electrical data | Supply

The information in this Product-PDF has been compiled with the utmost care. Liability for the correctness completeness and topicality of the information is restricted to gross negligence. Version: 2024-04-26



stay connected

| Operating voltage DC | 24 V |
|--|--|
| Operating voltage DC min. | 18 V |
| Operating voltage DC max. | 30 V |
| Operating voltage DC max. (UL-listed) | 30 V |
| Current operating per contact max. | 4 A |
| Diagnostics | |
| Status indication LED | green, white, yellow |
| Installation Connection | |
| Mounting set | M12 x 1 |
| Device protection Electrical | |
| Additional condition protection degree | inserted, screwed |
| Pollution Degree | 3 |
| Rated surge voltage | 0,8 kV |
| Material group (IEC 60664-1) | 1 |
| Mechanical data Material data | |
| Coating locking | Nickeled |
| Coating locking | nickel plated |
| Locking material | Zinc die-casting |
| Material screw connection | Zinc die-casting |
| Mechanical data Mounting data | |
| Mounting method | inserted, screwed, Shaking protection |
| Environmental characteristics Climatic | inserted, sciewed, snaking protection |
| | |
| Operating temperature min. | -25 °C |
| Operating temperature max. | 85 °C |
| Additional condition temperature range | depending on cable quality |
| Conformity | |
| Product standard | DIN EN 61076-2-101 (M12) |
| Cable | |
| Cable identification | 624 |
| Cable Type | 2 (PUR/PVC) |
| Approval (cable) | UL (AWM-Style 20549/1731), CSA; CE conform |
| Cable weight [g/m] | 42,68 g |
| Material wire | Cu wire, bare |
| Resistor (core) | max. 57 Ω/km (20 °C) |
| Single wire Ø (core) | 0.1 mm |
| Construction (core) | 42× 0.1 mm (multi-strand wire class 6) |
| Diameter (core) | 4× 0.34 mm² |
| AWG | |
| | similar to AWG 22 |
| Material wire isolation | PVC |
| Material wire isolation Material property wire insulation | PVC CFC-, cadmium-, silicone- and lead-free |
| Material wire isolation Material property wire insulation Shore hardness wire isolation | PVC CFC-, cadmium-, silicone- and lead-free 43 ±5 D |
| Material wire isolation Material property wire insulation Shore hardness wire isolation Wire-Ø incl. isolation | PVC CFC-, cadmium-, silicone- and lead-free 43 ±5 D 1.25 mm ±5% |
| Material wire isolation Material property wire insulation Shore hardness wire isolation Wire-Ø incl. isolation Color/numbering of wires | PVC CFC-, cadmium-, silicone- and lead-free 43 ±5 D 1.25 mm ±5% br, bk, bl, wh |
| Material wire isolation Material property wire insulation Shore hardness wire isolation Wire-Ø incl. isolation Color/numbering of wires Stranding combination | PVC CFC-, cadmium-, silicone- and lead-free 43 ±5 D 1.25 mm ±5% |
| Material wire isolation Material property wire insulation Shore hardness wire isolation Wire-Ø incl. isolation Color/numbering of wires Stranding combination Shield | PVC CFC-, cadmium-, silicone- and lead-free 43 ±5 D 1.25 mm ±5% br, bk, bl, wh 4 wires twisted no |
| Material wire isolation Material property wire insulation Shore hardness wire isolation Wire-Ø incl. isolation Color/numbering of wires Stranding combination Shield | PVC CFC-, cadmium-, silicone- and lead-free 43 ±5 D 1.25 mm ±5% br, bk, bl, wh 4 wires twisted no PUR/PVC |
| Material wire isolation Material property wire insulation Shore hardness wire isolation Wire-Ø incl. isolation Color/numbering of wires Stranding combination Shield Material jacket Material property (jacket) | PVC CFC-, cadmium-, silicone- and lead-free 43 ±5 D 1.25 mm ±5% br, bk, bl, wh 4 wires twisted no PUR/PVC CFC-, halogen-, cadmium-, silicone- and lead-free, matt, low-adhesion, machine easy to process, abrasion-resistant, hydrolysis and microbial resistant |
| Material wire isolation Material property wire insulation Shore hardness wire isolation Wire-Ø incl. isolation Color/numbering of wires Stranding combination Shield Material jacket Material property (jacket) Shore hardness jacket | PVC CFC-, cadmium-, silicone- and lead-free 43 ±5 D 1.25 mm ±5% br, bk, bl, wh 4 wires twisted no PUR/PVC CFC-, halogen-, cadmium-, silicone- and lead-free, matt, low-adhesion, machine easy to process, abrasion-resistant, hydrolysis and microbial resistant 80 ±5 A (PVC-under jacket); 85 ±5 A (PUR-jacket) |
| Material wire isolation Material property wire insulation Shore hardness wire isolation Wire-Ø incl. isolation Color/numbering of wires Stranding combination Shield Material jacket Material property (jacket) | PVC CFC-, cadmium-, silicone- and lead-free 43 ±5 D 1.25 mm ±5% br, bk, bl, wh 4 wires twisted no PUR/PVC CFC-, halogen-, cadmium-, silicone- and lead-free, matt, low-adhesion, machine easy to process, abrasion-resistant, hydrolysis and microbial resistant |

The information in this Product-PDF has been compiled with the utmost care. Liability for the correctness completeness and topicality of the information is restricted to gross negligence. Version: 2024-04-26



| chemical resistance | good resistance to oil, gasoline and chemicals |
|---------------------------------|--|
| Nominal voltage | UL 300 V AC |
| Test voltage | 2000 V AC |
| Current load capacity | to DIN VDE 0298-4 |
| Temperature range (fixed) | -30+80 °C |
| Temperature range (mobile) | -5+80 °C |
| Bending radius (fixed) | 10× outer Ø |
| Bending radius (dynamic) | 15× outer Ø |
| No. of bending cycles (C-track) | max. 2 Mio. (25 °C) |
| Travel speed (C-track) | max. 3.3 m/s |
| Acceleration (C-track) | max. 5 m/s² |