

## M12 male 0° / M12 female 90° A-cod. LED

PUR 4x0.34 gy UL/CSA+robot+drag ch. 0.5m

Male straight – female 90° M12 – M12, 4-pole 3× LED (PNP), (NPN) on request

Art-No. 7005 - M12 Lite - (plastic hexagonal screw) on request

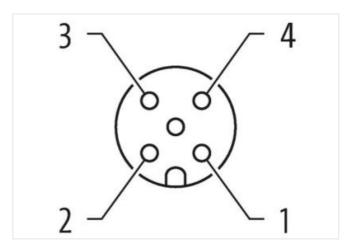
Plastic housings with good resistance against chemicals and oils.

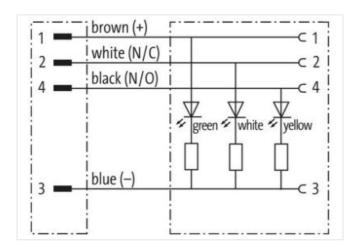
The resistance to aggressive media should be individually tested for your application. Further details on request. Further cable lengths on request.

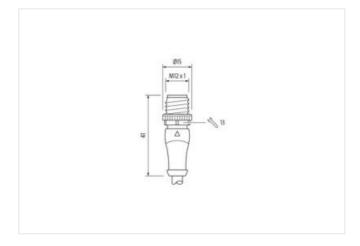
## **Link to Product**

## Illustration





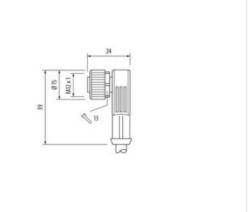






stay connected





Product may differ from Image











| Cable length                              | 0,5 m             |
|---|-------------------|
| Side 1                                    |                   |
| Tightening torque                         | 0,6 Nm            |
| Mounting method                           | inserted, screwed |
| Family construction form                  | M12               |
| Thread                                    | M12 x 1           |
| suitable for corrugated tube (internal Ø) | 10 mm             |
| Material                                  | PUR               |
| Width across flats                        | SW13              |
| Degree of protection (EN IEC 60529)       | IP65, IP66K, IP67 |
| Side 2                                    |                   |
| Tightening torque                         | 0,6 Nm            |
| Mounting method                           | inserted, screwed |
| Family construction form                  | M12               |
| Thread                                    | M12 x 1           |
| suitable for corrugated tube (internal Ø) | 10 mm             |
| Material                                  | PUR               |
| Width across flats                        | SW13              |
| Degree of protection (EN IEC 60529)       | IP65, IP66K, IP67 |
| Commercial data                           |                   |
| ECLASS-6.0                                | 27279218          |
| ECLASS-6.1                                | 27279218          |
| ECLASS-7.0                                | 27279218          |
| ECLASS-8.0                                | 27279218          |
| ECLASS-9.0                                | 27060311          |
| ECLASS-10.1                               | 27060311          |
| ECLASS-11.1                               | 27060311          |
| ECLASS-12.0                               | 27060311          |
| ETIM-5.0                                  | EC001855          |
| customs tariff number                     | 85444290          |
| GTIN                                      | 4048879559256     |
| Packaging unit                            | 1                 |
| Electrical data   Supply                  |                   |

Electrical data | Supply

The information in this Product-PDF has been compiled with the utmost care. Liability for the correctness completeness and topicality of the information is restricted to gross negligence. Version: 2024-04-17



stay connected

| Operating voltage DC                        | 24 V   |
|---|--|
| Operating voltage DC min.                   | 18 V   |
| Operating voltage DC max.                   | 30 V   |
| Operating voltage DC max. (UL-listed)       | 30 V   |
| Current operating per contact max.          | 4 A  |
| Diagnostics                                 |  |
| Status indication LED                       | green, white, yellow   |
| Installation   Connection                   |  |
| Mounting set                                | M12 x 1  |
| Device protection   Electrical              |  |
| Additional condition protection degree      | inserted, screwed  |
| Pollution Degree                            | 3  |
| Rated surge voltage                         | 0,8 kV   |
| Material group (IEC 60664-1)                |  |
| Mechanical data   Material data             |  |
| •   |  |
| Coating locking                             | safe-cover coated  |
| Coating of fitting                          | nickel plated  |
| Locking material  Material screw connection | Zinc die-casting Zinc die-casting                              |
|   | Zinc die-casting   |
| Mechanical data   Mounting data             |  |
| Mounting method                             | inserted, screwed, Shaking protection                          |
| Environmental characteristics   Climatic    |  |
| Operating temperature min.                  | -25 °C   |
| Operating temperature max.                  | 85 °C  |
| Additional condition temperature range      | depending on cable quality                                     |
| Conformity                                  |  |
| Product standard                            | DIN EN 61076-2-101 (M12)                                       |
| Installation   Cable                        |  |
| Cable identification                        | 254  |
| Cable Type                                  | 5  |
| Jacket Color                                | gray   |
| Type of Certificate                         | cURus  |
| Amount stranding                            | 1  |
| Stranding                                   | 4 wires twisted  |
| wire arrangement                            | brown, black, blue, white                                      |
| No. of bending cycles (C-track)             | 10 Mio. @ 25 °C  |
| Cable weigth                                | 36,3 g/m   |
| Material jacket                             | PUR  |
| Shore hardness jacket                       | 58 ± 3 Shore D   |
| Freedom from ingredients (jacket)           | lead-free, cadmium-free, CFC-free, halogen-free, silicone-free |
| Outer-diameter (jacket)                     | 4,7 mm   |
| Tolerance outer diameter (sheath)           | ± 5 %  |
| Material wire insulation                    | PP   |
| Amount wires                                | 4  |
| Outer diameter insulation                   | 1,25 mm  |
| Outer diameter tolerance core insulation    | ± 5 %  |
| Shore hardness wire insulation              | 74 ± 3 Shore D   |
| Ingredient freeness wire insulation         | lead-free, cadmium-free, CFC-free, halogen-free, silicone-free |
| Amount strands (wire)                       | 42   |
| Diameter of single wires                    | 0,1 mm   |
| Conductor crosssection (wire)               | 0,34 mm <sup>2</sup>   |

The information in this Product-PDF has been compiled with the utmost care. Liability for the correctness completeness and topicality of the information is restricted to gross negligence. Version: 2024-04-17



| Material conductor wire                                 | Stranded copper wire, bare                           |
|---|--|
| Conductor type (wire)                                   | strand class 6                                       |
| Traversing distance (C-track)                           | 5 m @ 25 °C   horizontal                             |
| Current load capacity (standard)                        | to DIN VDE 0298-4                                    |
| Current load capacity min. wire                         | 4,8 A  |
| Electrical resistance line constant wire                | 60 Ω/km @ 20 °C                                      |
| Nominal voltage power AC max.                           | 300 V  |
| Power frequency withstand voltage power (wire - jacket) | 2,5 kV @ 60 s  |
| AC withstand voltage power (wire - wire)                | 2,5 kV @ 60 s  |
| Min. operating temperature (static)                     | -40 °C   |
| Max. operating temperature (fixed)                      | 80 °C / 90 °C @ 10000 h Operation                    |
| Operating temperature min. (dynamic)                    | -25 °C   |
| Operating temperature max. (dynamic)                    | 80 °C / 90 °C @ 10000 h Operation                    |
| Flame resistance  | UL 1581 § 1090   IEC 60332-2-2   UL 1581 § 1100 FT2  |
| chemical resistance                                     | Good, application-related testing                    |
| Gasoline resistance                                     | Good, application-related testing                    |
| Oil resistance  | DIN EN 60811-404   Good, application-related testing |
| Bending radius (fixed)                                  | 5 x Outer diameter                                   |
| Bending radius (dynamic)                                | 10 x Outer diameter                                  |
| No. of torsion cycles                                   | 1 Mio.   |
| Torsion speed   | 35 cycles/min  |
| Torsion stress  | ± 360 °/m  |