

M12 male 0° / M12 female 90° A-cod. LED

PUR 3x0.34 ye UL/CSA 0.6m

⚠ NOTICE ⚠ PRODUCT IS DISCONTINUED. PLEASE HAVE A LOOK AT THE ALTERNATIVE PRODUCTS.

Male straight – female 90°

M12 - M12, 3-pole

2× LED (PNP), (NPN) on request

Art-No. 7005 - M12 Lite - (plastic hexagonal screw) on request

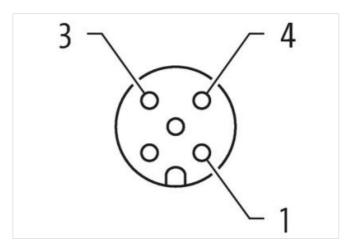
Plastic housings with good resistance against chemicals and oils.

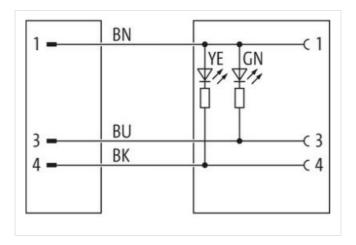
The resistance to aggressive media should be individually tested for your application. Further details on request. Further cable lengths on request.

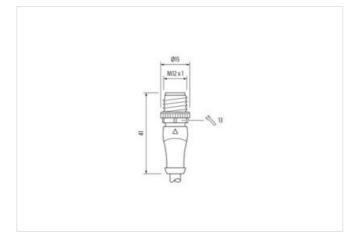
Link to Product

Illustration





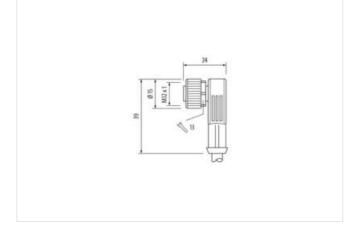






stay connected





Product may differ from Image











Cable length	0,6 m
Side 1	
Tightening torque	0,6 Nm
Mounting method	inserted, screwed
Family construction form	M12
Thread	M12 x 1
suitable for corrugated tube (internal Ø)	10 mm
Material	PUR
Width across flats	SW13
Degree of protection (EN IEC 60529)	IP65, IP66K, IP67
Side 2	
Tightening torque	0,6 Nm
Mounting method	inserted, screwed
Family construction form	M12
Thread	M12 x 1
suitable for corrugated tube (internal Ø)	10 mm
Material	PUR
Width across flats	SW13
Commercial data	
ECLASS-6.0	27279218
ECLASS-6.1	27279218
ECLASS-7.0	27279218
ECLASS-8.0	27279218
ECLASS-9.0	27060311
ECLASS-10.1	27060311
ECLASS-11.1	27060311
ECLASS-12.0	27060311
ETIM-5.0	EC001855
customs tariff number	85444290
GTIN	4048879171649
Packaging unit	1
Electrical data Supply	



stay connected

Operating voltage DC max. U.I Isteed S0 V	Operating voltage DC	24 V
Operating year contact max. 4 A Disapposition Status indication LED green, yellow Status indication LED green, yellow Institution Connection Mounting set M12 x 1 Device protection [Electrical Additional condition protection degree Institution Degree 3 Railed sorge voilage 0.8 kV 4 Material group (IE 000641) 1 Welderial distribution Degree Costing of Mitting Nickeled Costing of Mitting Nickeled Costing of Mitting Nickeled Costing of Mitting Nickeled Material Serve connection 2mice decasting Material Serve connection 2mice decasting Mounting method Inserted, screwed. Shaking protection Environmental characteristics [Climatic Coperating temperature min. 25 °C Operating temperature min. 25 °C Operating temperature min. 25 °C	Operating voltage DC min.	18 V
Current coerating per contact max. 4 A Diagnostics Status indication LED green, yellow Installation Connection Mounting set M 12 x 1 Device protection Electrical Additional condition protection degree inserted, screwed Polition Degree 3 Additional condition protection degree 3 Male of surge voltage 0.8 kV Male of surge voltage 0.8 kV Male of surge voltage Nickeled Male of surge voltage Nickeled Coating of fitting Nickeled Use of fitting Nickeled Male of fitting Nickeled Male of fitting Nickeled Male of fitting Nickeled Mount of fitting Nickeled Mount of fitting Mount of fitting Mount of fitting Mount of fiting Mount of fit	Operating voltage DC max.	30 V
Diagnostics Status infociation LED green, yellow Installation Connection Mounting set M12 x 1 Povice protection Electrical Additional condition protection degree inserted, screwed Pollution Degree 3 Railed surgery voltage 0,8 kV Machanical facts Material data Image: Material group (IEG 60064-1) Michanical data Material data Material data Material data Material group nickeled packel pladed packel packel pladed packel	Operating voltage DC max. (UL-listed)	30 V
Status Indication LED green, yellow Instalisation Connection M12 x 1 Device protection Electrical M12 x 1 Additional condition protection degree inserted, screwed Pollution Degree 3 Rated surge voltage 0,8 kV Malerial group (EC 60964-1) 1 Mochanical data Material data Mochanical data Material data Coating Jocking Nickeled Coating of fitting nickel plated Locking material Zinc die casting Mechanical connection Zinc die casting Mechanical planting membrature mix 25° C Coperating temperature min. -25° C Operating temperature many. 85° C Additional condition temperature range depending on cable quality Contomity Product standard DIN EN 61078-2-101 (M12) Cable Cable Cable (acting iccurs) U. L (AWN-L) Cable (acting iccurs) <td>Current operating per contact max.</td> <td>4 A</td>	Current operating per contact max.	4 A
Installation Connection Mounting set M12 x 1 Device protection Electrical M2 x 1 Additional condition protection degree inserted, screwed Pollution Degree 3 Rated surge voltage 0,8 kV Material group (ICE 50984-1) I Mechanical data Material data Nickeled Coasting of bilding nickel plated Lucking material Zinc die- casting Material screw connection Zinc die- casting Mechanical data Mounting data Machanical data Mounting data Mounting method inserted, screwed, Shaking protection Environmental characteristics Climatic Coperating temperature min. 25 °C Operating temperature max. 85 °C Additional condition temperature max. 45 °C Operating temperature max. 45 °C Conditional condition temperature max. 45 °C Conformity Vision (1978-2-101 (M12) Continuity Conformity Conformity Conformity Product standard DIN En 61076-2-101 (M12) Conformity Cable Type 2 (PURPYC) Confo	Diagnostics	
Nounting set	Status indication LED	green, yellow
Device protection Electrical	Installation Connection	
Device protection Electrical	Mounting set	M12 x 1
Additional condition protection degree inserted, screwed Pollution Degree 3 3 3 3 3 3 3 3 3 3 3 3 3		
Rated surge voltage 0.8 kV Material group (EC 60694-1) 1 Mechanical data Material data Nickeled Coating of fitting Nickeled Locking material Zinc die-casting Material screw connection Zinc die-casting Mechanical data Mounting data Wickeled Multimation of the mounting data Inserted, screwed, Shaking protection Environmental characteristics Climatic Coperating temperature min. -25 °C Operating temperature man. -85 °C Operating temperature man. -85 °C Operating temperature man. -85 °C Conformity Product standard Din Experiment of the mount of the mounting		incorted corowed
Rated surge voltage 0,8 kV	· · · · ·	· · · · · · · · · · · · · · · · · · ·
Material group (IEC 60664-1) I Mechanical data Material data Incide of Coating locking Nickeled Coating locking material Zinc die-casting Meterial screw connection Zinc die-casting Meterial screw connection Zinc die-casting Mechanical data Mounting data Mounting method Mounting method inserted, screwed, Shaking protection Environmental characteristics Climatic Operating temperature min. -25 °C Operating temperature man. 85 °C Additional condition temperature range depending on cable quality Conformity Virolate standard DIN EN 61076-2-101 (M12) Cable Conting temperature max. 85 °C Cable identification 023 Cable identification 023 Cable jupe 2 (PUR/PVC) Approval (cable) UL (AWM-Style 20549/1731), CSA; CE conform Cable weight (gm] 35,97 g Material wire Cu wire, bare Resistor (core) max. 57 Q/km (20 °C) Single wire Ø (core) 0.1 mm Construction (core) 42× 0.1 mm (m		
Mechanical data Material data Nickeled Coating of fitting nickel plated Locking material Zinc die-casting Material screw connection Zinc die-casting Mechanical data Mounting data Inserted, screwed, Shaking protection Environmental characteristics Climatic Operating temperature min. -25 °C Operating temperature max. 85 °C Additional condition temperature range depending on cable quality Conformity V Product standard DIN EN 61076-2-101 (M12) Cable in Type 2 (PUR/PVC) Approval (cable) UL (AWM-Style 205491731), CSA; CE conform Cable in Type 2 (PUR/PVC) Approval (cable) UL (AWM-Style 205491731), CSA; CE conform Cable wijer [g/m] 35.97 g Material wire Cu wire, bare Resistor (core) max. 57 Ukm (20 °C) Single wire Ø (core) 0.1 mm Construction (core) 42 × 0.1 mm (mtill-strand wire class 6) Diameter (core) 3 × 0.34 mm² AWG similar to AWG 22 M		
Coating locking Nickeled Coating of fitting nickel plated Locking material Zinc die-casting Material screw connection Zinc die-casting Mechanical data Mounting dats Mounting method inserted, screwed, Shaking protection Environmental characteristics Climate Volumental propertities Climate Operating temperature min. 425 °C Operating temperature max. 85 °C Additional condition temperature range depending on cable quality Conformity Volumental characteristics Climate Cli		
Coating of fitting nickel plated Locking material Zinc die-casting Mechanical strew connection Zinc die-casting Mechanical data Mounting data Mounting method inserted, screwed, Shaking protection Environmental characteristics Climatic Operating temperature min. -25 °C Operating temperature max. 85 °C Additional condition temperature range depending on cable quality Conformity Product standard DIN EN 61076-2-101 (M12) Cable Cable Cable Cable identification 023 Q2 Gable Type 2 (PUR/PVC) Approval (cable) UL (AWM-Style 20549/1731), CSA; CE conform Cable weight [g/m] 35,97 g Material wire Cu wire, bare Resistor (core) max. 57 Ω/km (20 °C) Single wire Ø (core) 0.1 mm Construction (core) 42 × 0.1 mm (multi-strand wire class 6) Diameter (core) 3x 0.34 mm² AWG similar to AWG 22 Material wire isolation PVC Material wire isolation <td>•</td> <td>Niglealed</td>	•	Niglealed
Locking material Zinc die-casting Material screw connection Zinc die-casting Mechanical data Mounting data Mounting method inserted, screwed, Shaking protection Environmental characteristics Climatic Operating temperature min25 °C Operating temperature max. 85 °C Additional condition temperature range depending on cable quality Conformity Product standard DIN En 61076-2-101 (M12) Cable Cable identification 923 Cable Type 2 (PUR/PVC) Approval (cable) UL (AWM-Style 20549/1731), CSA; CE conform Gable weight [g/m] 35,97 g Material wire Curving max. 57 Ω/m (20 °C) Single wire Ø (core) 1 mm Construction (core) 42 × 0.1 mm (multi-strand wire class 6) Diameter (core) 3 × 0.34 mm² AWG Material wire isolation PVC Material property wire insulation CFC-, cadmium-, silicone- and lead-free Shore hardness wire isolation 1.25 mm ±5% Coloriumbering of wires DVR/PVC Material picket PUR/PVC Material picket School 85 A (PVC-under jacket); 85 ± 5 A (PUR-jacket) Shore hardness glacket 85 A S A S A F CVC-under jacket); 85 ± 5 A (PUR-jacket) Outer-Ø (jacket) 4.3 mm ±5% Country Clincket) 5.5 pc A (PVC-under jacket); 85 ± 5 A (PVR-jacket) Country Clincket) 6.3 mm ±5% Country Clincket Cli		
Material screw connection Zinc die-casting Mechaical date Mounting data Mounting method inserted, screwed, Shaking protection Environmental characteristics Climatic Operating temperature min. -25 °C Operating temperature max. 85 °C Additional condition temperature range depending on cable quality Conformity Product standard DIN EN 61076-2-101 (M12) Cable Use of the control of t		· · · · · · · · · · · · · · · · · · ·
Mounting method inserted, screwed. Shaking protection Environmental characteristics Climatic Operating temperature min25 °C Operating temperature max. 85 °C Additional condition temperature range depending on cable quality Conformity Product standard DIN EN 61076-2-101 (M12) Cable Cable identification 023 Cable Type 2 (PUR/PVC) Approval (cable) UL (AWM-Style 20549/1731), CSA; CE conform Cable weight [g/m] 35,97 g Material wire Resistor (core) max. 57 Ω/km (20 °C) Single wire Ø (core) 0.1 mm Construction (core) 42-0.1 mm (multi-strand wire class 6) Diameter (core) 3 -0.34 mm² AWG similar to AWG 22 Material wire isolation PVC Material property wire insulation CFC-, cadmium-, silicone- and lead-free Shore hardness wire isolation 3 wires twisted Shield no Material picket PUR/PVC Material picket PUR/PVC Material property (jacket) 2,5 mm ±5% Colori/numbering of wires br, bk, bl Stranding combination 3 wires twisted Shield no Material picket PUR/PVC Material picket 9 PUR/PVC Material picket PUR/PVC Material picket 9 PUR/PVC Material picket PUR/PVC Material picket) 4.5 m put-pyick signal microbial resistant Shore hardness picket 80 £5 A (PVC-under jacket); 85 ±5 A (PUR-jacket) Color-O (jacket) 4.3 mm ±5% Color-O (jacket) 5.5		· · · · · · · · · · · · · · · · · · ·
Mounting method inserted, screwed, Shaking protection Environmental characteristics Climatic Operating temperature min. -25 °C Operating temperature max. 85 °C Additional condition temperature range depending on cable quality Conformity Product standard DIN EN 61076-2-101 (M12) Cable Conformity Product standard DIN EN 61076-2-101 (M12) Cable round (and third product standard) DIN EN 61076-2-101 (M12) Cable (and third product standard) DIN EN 61076-2-101 (M12) Cable (and third product standard) DIN EN 61076-2-101 (M12) Cable (and third product standard) DIN EN 61076-2-101 (M12) Cable (and third product standard) D23 Cable (and third product standard) D23 Cable (and third product standard) D23 Cable (and third product standard) D25 Cable (and third product standard) D25 Ensister (core) M25 M/m (20 °C) Single wire Ø (core) 0.1 mm (multi-strand wire class 6) Diameter (core) 3 × 0.34 mm² Material wire isolation PVC		
Environmental characteristics Climatic Operating temperature min. -25 °C Operating temperature max. 85 °C Additional condition temperature range depending on cable quality Product standard DIN EN 61076-2-101 (M12) Cable Cable identification 023 Cable Type 2 (PUR/PVC) Approval (cable) UL (AWM-Style 20549/1731), CSA; CE conform Cable weight [g/m] 35,97 g Material wire Cu wire, bare Resistor (core) max. 57 Ω/km (20 °C) Single wire Ø (core) 0.1 mm Construction (core) 42 × 0.1 mm (multi-strand wire class 6) Diameter (core) 3 × 0.34 mm² AWG similar to AWG 22 Material property wire insulation PVC Material property wire insulation CFC-, cadmium-, silicone- and lead-free Shore hardness wire isolation 1.25 mm ±5% Color/numbering of wires br, bk, bl Stranding combination 3 wires twisted Shield no Material property (jacket) CFC-	· · · · · ·	
Operating temperature min. -25 °C Operating temperature max. 85 °C Additional condition temperature range depending on cable quality Conformity Product standard DIN EN 61076-2-101 (M12) Cable Cable Interval of the Interval of Entitication Cable (Cable (Interval)) Q23 Cable (Interval) U. (AWM-Style 20549/1731), CSA; CE conform Cable weight [g/m] 35,97 g Material Wire Cu wire, bare Resistor (core) max. 57 Ω/km (20 °C) Single wire Ø (core) 0.1 mm Construction (core) 42× 0.1 mm (multi-strand wire class 6) Diameter (core) 3x 0.34 mm² AWG similar to AWG 22 Material wire isolation PVC Material wire isolation PVC Material wire isolation QFC-, cadmium-, silicone- and lead-free Shore hardness wire isolation 43 ±5 D Wire-Ø incl. isolation 1.25 mm ±5% Color/numbering of wires br. bk, bl Stranding combination 3 wires twisted		inserted, screwed, Shaking protection
Operating temperature max.	Environmental characteristics Climatic	
Additional condition temperature range depending on cable quality Conformity Product standard DIN EN 61076-2-101 (M12) Cable Cable Cable identification 023 Cable Type 2 (PUR/PVC) Approval (cable) UL (AWM-Style 20549/1731), CSA; CE conform Cable weight [g/m] 35,97 g Material wire Cu wire, bare Resistor (core) max. 57 Ω/km (20 °C) Single wire Ø (core) 0.1 mm (multi-strand wire class 6) Diameter (core) 3× 0.34 mm² AWG similar to AWG 22 Material wire isolation PVC Material property wire insulation CFC-, cadmium-, silicone- and lead-free Shore hardness wire isolation 43 ± 5 D Wire-Ø incl. isolation 1.25 mm ±5% Color/numbering of wires br, bk, bl Stranding combination 3 wires twisted Shield no Material property (jacket) CFC-, halogen-, cadmium-, silicone- and lead-free, matt, low-adhesion, machine easy to process, abrasion-resistant, hydrolysis and microbial resistant Shore hardness jacket 80 ±5 A (PVC-under jacket); 85	Operating temperature min.	-25 °C
Conformity Product standard DIN EN 61076-2-101 (M12) Cable identification 023 Cable Type 2 (PUR/PVC) Approval (cable) UL (AWM-Style 20549/1731), CSA; CE conform Cable weight [g/m] 35,97 g Material wire Cu wire, bare Resistor (core) max. 57 Ω/km (20 °C) Single wire Ø (core) 0.1 mm Construction (core) 42x 0.1 mm (multi-strand wire class 6) Diameter (core) 3x 0.34 mm² AWG similar to AWG 22 Material wire isolation PVC Material property wire insulation CFC-, cadmium-, silicone- and lead-free Shore hardness wire isolation 43 ±5 D Wire-Ø incl. isolation 1.25 mm ±5% Color/numbering of wires br, bk, bl Stranding combination 3 wires twisted Shield no Material jacket PUR/PVC Material property (jacket) CFC-, halogen-, cadmium-, silicone- and lead-free, matt, low-adhesion, machine easy to process, abrasion-resistant, hydrolysis and microbial resistant Shore hardness jacket 80 ±5 A (PVC-under jacket); 85 ±5 A (PUR-j		
Product standard DIN EN 61076-2-101 (M12) Cable Cable identification 023 Cable Type 2 (PUR/PVC) Approval (cable) UL (AWM-Style 20549/1731), CSA; CE conform Cable weight [g/m] 35,97 g Material wire Cu wire, bare Resistor (core) max. 57 Ω/km (20 °C) Single wire Ø (core) 0.1 mm Construction (core) 42× 0.1 mm (multi-strand wire class 6) Diameter (core) 3× 0.34 mm² AWG similar to AWG 22 Material wire isolation PVC Material wire isolation 43 ± 5 D Wire-Ø incl. isolation 1.25 mm ±5% Color/numbering of wires br, bk, bl Stranding combination 3 wires twisted Shield no Material property (jacket) CFC-, halogen-, cadmium-, silicone- and lead-free, matt, low-adhesion, machine easy to process, abrasion-resistant, hydrolysis and microbial resistant Shore hardness jacket 80 ± 5 A (PVC-under jacket); 85 ± 5 A (PUR-jacket) Outer-Ø (jacket) 4.3 mm ±5% Course Approach and Lacket (PUR-jacket) Outer-Ø (jacket) 4.3 mm ±5% Course Approach and Lacket (PUR-jacket) Outer-Ø (jacket) 4.3 mm ±5% Course Approach (jacket) (PUR-jacket)	Additional condition temperature range	depending on cable quality
Cable Cable identification 023 Cable Type 2 (PUR/PVC) Approval (cable) UL (AWM-Style 20549/1731), CSA; CE conform Cable weight [g/m] 35,97 g Material wire Cu wire, bare Resistor (core) max. 57 Ω/km (20 °C) Single wire Ø (core) 0.1 mm Construction (core) 42 × 0.1 mm (multi-strand wire class 6) Diameter (core) 3 × 0.34 mm² AWG similar to AWG 22 Material wire isolation PVC Material property wire insulation CFC-, cadmium-, silicone- and lead-free Shore hardness wire isolation 43 ± 5 D Wire-Ø incl. isolation 1.25 mm ±5% Color/numbering of wires br, bk, bl Stranding combination 3 wires twisted Shield no Material property (jacket) CFC-, halogen-, cadmium-, silicone- and lead-free, matt, low-adhesion, machine easy to process, abrasion-resistant, hydrolysis and microbial resistant Shore hardness jacket 80 ±5 A (PVC-under jacket); 85 ±5 A (PUR-jacket) Outer-Ø (jacket) 4.3 mm ±5%	Conformity	
Cable identification 023 Cable Type 2 (PUR/PVC) Approval (cable) UL (AWM-Style 20549/1731), CSA; CE conform Cable weight [g/m] 35,97 g Material wire Cu wire, bare Resistor (core) max. 57 \(\Omega \)/m (20 °C) Single wire \(\Omega \) (core) 0.1 mm Construction (core) 42× 0.1 mm (multi-strand wire class 6) Diameter (core) 3× 0.34 mm² AWG similar to AWG 22 Material wire isolation PVC Material property wire insulation CFC-, cadmium-, silicone- and lead-free Shore hardness wire isolation 43 ±5 D Wire-\(\Omega \) incl. isolation 1.25 mm ±5% Color/numbering of wires br, bk, bl Stranding combination 3 wires twisted Shield no Material jacket PUR/PVC Material property (jacket) CFC-, halogen-, cadmium-, silicone- and lead-free, matt, low-adhesion, machine easy to process, abrasion-resistant, hydrolysis and microbial resistant Shore hardness jacket 80 ±5 A (PVC-under jacket); 85 ±5 A (PUR-jacket) Outer-\(\Omega \) (jacket) 4.3 mm ±5% COLOR-PUR-PUR-PUR-PUR-PUR-PUR-PUR-PUR-PUR-PU	Product standard	DIN EN 61076-2-101 (M12)
Cable Type 2 (PUR/PVC) Approval (cable) UL (AWM-Style 20549/1731), CSA; CE conform Cable weight [g/m] 35,97 g Material wire Cu wire, bare Resistor (core) max. 57 Ω/km (20 °C) Single wire Ø (core) 0.1 mm Construction (core) 42 × 0.1 mm (multi-strand wire class 6) Diameter (core) 3 × 0.34 mm² AWG similar to AWG 22 Material wire isolation PVC Material property wire insulation CFC-, cadmium-, silicone- and lead-free Shore hardness wire isolation 43 ±5 D Wire-Ø incl. isolation 1.25 mm ±5% Color/numbering of wires br, bk, bl Stranding combination 3 wires twisted Shield no Material jacket PUR/PVC Material property (jacket) CFC-, halogen-, cadmium-, silicone- and lead-free, matt, low-adhesion, machine easy to process, abrasion-resistant, hydrolysis and microbial resistant Shore hardness jacket 80 ±5 A (PVC-under jacket); 85 ±5 A (PUR-jacket) Outer-Ø (jacket) 4.3 mm ±5%	Cable	
Approval (cable) UL (AWM-Style 20549/1731), CSA; CE conform Cable weight [g/m] 35,97 g Material wire Cu wire, bare Resistor (core) max. 57 Ω/km (20 °C) Single wire Ø (core) 0.1 mm Construction (core) 42× 0.1 mm (multi-strand wire class 6) Diameter (core) 3x 0.34 mm² AWG similar to AWG 22 Material wire isolation PVC Material property wire insulation CFC-, cadmium-, silicone- and lead-free Shore hardness wire isolation 43 ±5 D Wire-Ø incl. isolation 1.25 mm ±5% Color/numbering of wires br, bk, bl Stranding combination 3 wires twisted Shield no Material jacket PUR/PVC Material property (jacket) CFC-, halogen-, cadmium-, silicone- and lead-free, matt, low-adhesion, machine easy to process, abrasion-resistant, hydrolysis and microbial resistant Shore hardness jacket 80 ±5 A (PVC-under jacket); 85 ±5 A (PUR-jacket) Outer-Ø (jacket) 4.3 mm ±5%	Cable identification	023
Cable weight [g/m] 35,97 g Material wire Cu wire, bare Resistor (core) max. 57 Ω/km (20 °C) Single wire Ø (core) 0.1 mm Construction (core) 42 × 0.1 mm (multi-strand wire class 6) Diameter (core) 3 × 0.34 mm² AWG similar to AWG 22 Material wire isolation PVC Material property wire insulation CFC-, cadmium-, silicone- and lead-free Shore hardness wire isolation 43 ±5 D Wire-Ø incl. isolation 1.25 mm ±5% Color/numbering of wires br, bk, bl Stranding combination 3 wires twisted Shield no Material jacket PUR/PVC Material property (jacket) CFC-, halogen-, cadmium-, silicone- and lead-free, matt, low-adhesion, machine easy to process, abrasion-resistant, hydrolysis and microbial resistant Shore hardness jacket 80 ±5 A (PVC-under jacket); 85 ±5 A (PUR-jacket) Outer-Ø (jacket) 4.3 mm ±5%	Cable Type	2 (PUR/PVC)
Material wire Cu wire, bare Resistor (core) max. 57 Ω/km (20 °C) Single wire Ø (core) 0.1 mm Construction (core) 42× 0.1 mm (multi-strand wire class 6) Diameter (core) 3× 0.34 mm² AWG similar to AWG 22 Material wire isolation PVC Material property wire insulation CFC-, cadmium-, silicone- and lead-free Shore hardness wire isolation 43 ±5 D Wire-Ø incl. isolation 1.25 mm ±5% Color/numbering of wires br, bk, bl Stranding combination 3 wires twisted Shield no Material jacket PUR/PVC Material property (jacket) CFC-, halogen-, cadmium-, silicone- and lead-free, matt, low-adhesion, machine easy to process, abrasion-resistant, hydrolysis and microbial resistant Shore hardness jacket 80 ±5 A (PVC-under jacket); 85 ±5 A (PUR-jacket) Outer-Ø (jacket) 4.3 mm ±5%	Approval (cable)	UL (AWM-Style 20549/1731), CSA; CE conform
Resistor (core) max. 57 Ω/km (20 °C) Single wire Ø (core) 0.1 mm Construction (core) 42× 0.1 mm (multi-strand wire class 6) Diameter (core) 3× 0.34 mm² AWG similar to AWG 22 Material wire isolation PVC Material property wire insulation CFC-, cadmium-, silicone- and lead-free Shore hardness wire isolation 43 ±5 D Wire-Ø incl. isolation 1.25 mm ±5% Color/numbering of wires br, bk, bl Stranding combination 3 wires twisted Shield no Material jacket PUR/PVC Material property (jacket) CFC-, halogen-, cadmium-, silicone- and lead-free, matt, low-adhesion, machine easy to process, abrasion-resistant, hydrolysis and microbial resistant Shore hardness jacket 80 ±5 A (PVC-under jacket); 85 ±5 A (PUR-jacket) Outer-Ø (jacket) 4.3 mm ±5%	Cable weight [g/m]	35,97 g
Single wire Ø (core) 0.1 mm Construction (core) 42× 0.1 mm (multi-strand wire class 6) Diameter (core) 3× 0.34 mm² AWG Similar to AWG 22 Material wire isolation PVC Material property wire insulation CFC-, cadmium-, silicone- and lead-free Shore hardness wire isolation 43 ±5 D Wire-Ø incl. isolation 1.25 mm ±5% Color/numbering of wires br, bk, bl Stranding combination 3 wires twisted Shield no Material property (jacket) CFC-, halogen-, cadmium-, silicone- and lead-free, matt, low-adhesion, machine easy to process, abrasion-resistant, hydrolysis and microbial resistant Shore hardness jacket 80 ±5 A (PVC-under jacket); 85 ±5 A (PUR-jacket) Outer-Ø (jacket) 4.3 mm ±5%	Material wire	Cu wire, bare
Construction (core) 42× 0.1 mm (multi-strand wire class 6) Diameter (core) 3× 0.34 mm² AWG Similar to AWG 22 Material wire isolation PVC Material property wire insulation CFC-, cadmium-, silicone- and lead-free Shore hardness wire isolation 1.25 mm ±5% Color/numbering of wires br, bk, bl Stranding combination 3 wires twisted Shield no Material property (jacket) CFC-, halogen-, cadmium-, silicone- and lead-free, matt, low-adhesion, machine easy to process, abrasion-resistant, hydrolysis and microbial resistant Shore hardness jacket 80 ±5 A (PVC-under jacket); 85 ±5 A (PUR-jacket) Outer-Ø (jacket) 4.3 mm ±5%	Resistor (core)	max. 57 Ω/km (20 °C)
Diameter (core) 3 × 0.34 mm² similar to AWG 22 Material wire isolation PVC Material property wire insulation CFC-, cadmium-, silicone- and lead-free Shore hardness wire isolation 43 ±5 D Wire-Ø incl. isolation 1.25 mm ±5% Color/numbering of wires br, bk, bl Stranding combination 3 wires twisted Shield no Material jacket PUR/PVC Material property (jacket) CFC-, halogen-, cadmium-, silicone- and lead-free, matt, low-adhesion, machine easy to process, abrasion-resistant, hydrolysis and microbial resistant Shore hardness jacket 80 ±5 A (PVC-under jacket); 85 ±5 A (PUR-jacket) Outer-Ø (jacket) 4.3 mm ±5%	Single wire Ø (core)	0.1 mm
AWG similar to AWG 22 Material wire isolation PVC Material property wire insulation CFC-, cadmium-, silicone- and lead-free Shore hardness wire isolation 43 ±5 D Wire-Ø incl. isolation 1.25 mm ±5% Color/numbering of wires br, bk, bl Stranding combination 3 wires twisted Shield no Material jacket PUR/PVC Material property (jacket) CFC-, halogen-, cadmium-, silicone- and lead-free, matt, low-adhesion, machine easy to process, abrasion-resistant, hydrolysis and microbial resistant Shore hardness jacket 80 ±5 A (PVC-under jacket); 85 ±5 A (PUR-jacket) Outer-Ø (jacket) 4.3 mm ±5%	• • • • • • • • • • • • • • • • • • • •	,
Material wire isolation PVC Material property wire insulation CFC-, cadmium-, silicone- and lead-free Shore hardness wire isolation 43 ±5 D Wire-Ø incl. isolation 1.25 mm ±5% Color/numbering of wires br, bk, bl Stranding combination 3 wires twisted Shield no Material jacket PUR/PVC Material property (jacket) CFC-, halogen-, cadmium-, silicone- and lead-free, matt, low-adhesion, machine easy to process, abrasion-resistant, hydrolysis and microbial resistant Shore hardness jacket 80 ±5 A (PVC-under jacket); 85 ±5 A (PUR-jacket) Outer-Ø (jacket) 4.3 mm ±5%		
Material property wire insulation CFC-, cadmium-, silicone- and lead-free Shore hardness wire isolation 43 ±5 D Wire-Ø incl. isolation 1.25 mm ±5% Color/numbering of wires br, bk, bl Stranding combination 3 wires twisted Shield no Material jacket PUR/PVC Material property (jacket) CFC-, halogen-, cadmium-, silicone- and lead-free, matt, low-adhesion, machine easy to process, abrasion-resistant, hydrolysis and microbial resistant Shore hardness jacket 80 ±5 A (PVC-under jacket); 85 ±5 A (PUR-jacket) Outer-Ø (jacket) 4.3 mm ±5%		
Shore hardness wire isolation 43 ±5 D Wire-Ø incl. isolation 1.25 mm ±5% Color/numbering of wires br, bk, bl Stranding combination 3 wires twisted Shield no Material jacket PUR/PVC Material property (jacket) CFC-, halogen-, cadmium-, silicone- and lead-free, matt, low-adhesion, machine easy to process, abrasion-resistant, hydrolysis and microbial resistant Shore hardness jacket 80 ±5 A (PVC-under jacket); 85 ±5 A (PUR-jacket) Outer-Ø (jacket) 4.3 mm ±5%		
Wire-Ø incl. isolation 1.25 mm ±5% Color/numbering of wires br, bk, bl Stranding combination 3 wires twisted Shield no Material jacket PUR/PVC Material property (jacket) CFC-, halogen-, cadmium-, silicone- and lead-free, matt, low-adhesion, machine easy to process, abrasion-resistant, hydrolysis and microbial resistant Shore hardness jacket 80 ±5 A (PVC-under jacket); 85 ±5 A (PUR-jacket) Outer-Ø (jacket) 4.3 mm ±5%		
Color/numbering of wires br, bk, bl Stranding combination 3 wires twisted Shield no Material jacket PUR/PVC Material property (jacket) CFC-, halogen-, cadmium-, silicone- and lead-free, matt, low-adhesion, machine easy to process, abrasion-resistant, hydrolysis and microbial resistant Shore hardness jacket 80 ±5 A (PVC-under jacket); 85 ±5 A (PUR-jacket) Outer-Ø (jacket) 4.3 mm ±5%		
Stranding combination 3 wires twisted Shield no Material jacket PUR/PVC Material property (jacket) CFC-, halogen-, cadmium-, silicone- and lead-free, matt, low-adhesion, machine easy to process, abrasion-resistant, hydrolysis and microbial resistant Shore hardness jacket 80 ±5 A (PVC-under jacket); 85 ±5 A (PUR-jacket) Outer-Ø (jacket) 4.3 mm ±5%		
Shield no Material jacket PUR/PVC Material property (jacket) CFC-, halogen-, cadmium-, silicone- and lead-free, matt, low-adhesion, machine easy to process, abrasion-resistant, hydrolysis and microbial resistant Shore hardness jacket 80 ±5 A (PVC-under jacket); 85 ±5 A (PUR-jacket) Outer-Ø (jacket) 4.3 mm ±5%		
Material jacket PUR/PVC Material property (jacket) CFC-, halogen-, cadmium-, silicone- and lead-free, matt, low-adhesion, machine easy to process, abrasion-resistant, hydrolysis and microbial resistant Shore hardness jacket 80 ±5 A (PVC-under jacket); 85 ±5 A (PUR-jacket) Outer-Ø (jacket) 4.3 mm ±5%		
Material property (jacket) CFC-, halogen-, cadmium-, silicone- and lead-free, matt, low-adhesion, machine easy to process, abrasion-resistant, hydrolysis and microbial resistant Shore hardness jacket 80 ±5 A (PVC-under jacket); 85 ±5 A (PUR-jacket) Outer-Ø (jacket) 4.3 mm ±5%		
resistant, hydrolysis and microbial resistant Shore hardness jacket 80 ±5 A (PVC-under jacket); 85 ±5 A (PUR-jacket) Outer-Ø (jacket) 4.3 mm ±5%	Material jacket	
Outer-Ø (jacket) 4.3 mm ±5%		
	Material property (jacket) Shore hardness jacket	80 ±5 A (PVC-under jacket); 85 ±5 A (PUR-jacket)

The information in this Product-PDF has been compiled with the utmost care. Liability for the correctness completeness and topicality of the information is restricted to gross negligence. Version: 2024-04-16



chemical resistance	good resistance to oil, gasoline and chemicals
Nominal voltage	UL 300 V AC
Test voltage	2000 V AC
Current load capacity	to DIN VDE 0298-4
Temperature range (fixed)	-30+80 °C
Temperature range (mobile)	-5+80 °C
Bending radius (fixed)	10× outer Ø
Bending radius (dynamic)	15× outer Ø
No. of bending cycles (C-track)	max. 2 Mio. (25 °C)
Travel speed (C-track)	max. 3.3 m/s
Acceleration (C-track)	max. 5 m/s²