

## M12 male 0° / M12 female 0° A-cod. LED

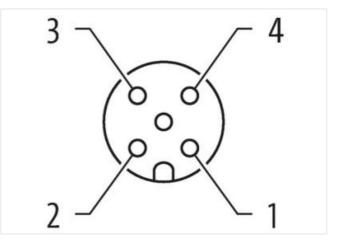
PUR 4x0.34 or UL/CSA+robot+drag ch. 15m

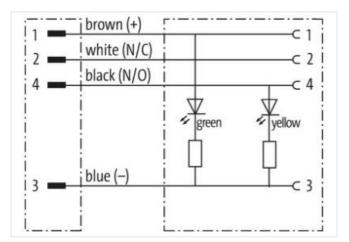
Male straight – female straight M12 – M12, 4-pole 2× LED (PNP), (NPN) on request Art-No. 7005 - M12 Lite - (plastic hexagonal screw) on request Plastic housings with good resistance against chemicals and oils. The resistance to aggressive media should be individually tested for your application. Further details on request. Further cable lengths on request.

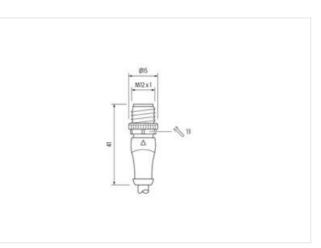
## Link to Product

Illustration



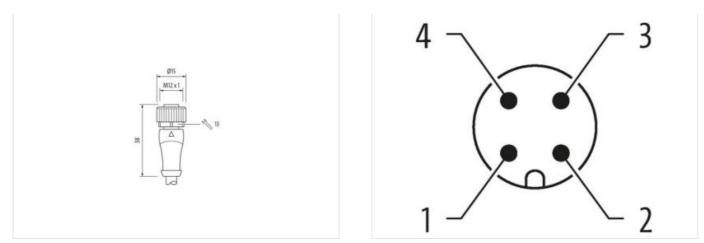






The information in this Product-PDF has been compiled with the utmost care. Liability for the correctness completeness and topicality of the information is restricted to gross negligence. Version: 2024-05-13





Product may differ from Image



| -   |                   |
|---|-------------------|
| Cable length                              | 15 m              |
| Side 1                                    |                   |
| Tightening torque                         | 0,6 Nm            |
| Mounting method                           | inserted, screwed |
| Family construction form                  | M12               |
| Thread                                    | M12 x 1           |
| suitable for corrugated tube (internal Ø) | 10 mm             |
| Coding                                    | A                 |
| Material                                  | PUR               |
| Width across flats                        | SW13              |
| Degree of protection (EN IEC 60529)       | IP65, IP66K, IP67 |
| Side 2                                    |                   |
| Tightening torque                         | 0,6 Nm            |
| Mounting method                           | inserted, screwed |
| Family construction form                  | M12               |
| Thread                                    | M12 x 1           |
| suitable for corrugated tube (internal Ø) | 10 mm             |
| Coding                                    | A                 |
| Material                                  | PUR               |
| Width across flats                        | SW13              |
| Commercial data                           |                   |
| ECLASS-6.0                                | 27279218          |
| ECLASS-6.1                                | 27279218          |
| ECLASS-7.0                                | 27279218          |
| ECLASS-8.0                                | 27279218          |
| ECLASS-9.0                                | 27060311          |
| ECLASS-10.1                               | 27060311          |
| ECLASS-11.1                               | 27060311          |
| ECLASS-12.0                               | 27060311          |
| ETIM-5.0                                  | EC001855          |
| customs tariff number                     | 85444290          |
| GTIN                                      | 4065909049303     |
|   |                   |

The information in this Product-PDF has been compiled with the utmost care. Liability for the correctness completeness and topicality of the information is restricted to gross negligence. Version: 2024-05-13



| Packaging unit   | 1  |
|--|--|
| Electrical data   Supply   |  |
| Operating voltage DC   | 24 V   |
| Operating voltage DC min.  | 18 V   |
| Operating voltage DC max.  | 30 V   |
| Operating voltage DC max. (UL-listed)  | 30 V   |
| Current operating per contact max.   | 4 A  |
| Diagnostics  |  |
| Status indication LED  | green, yellow  |
| Installation   Connection  |  |
| Mounting set   | M12 x 1  |
|  |  |
| Device protection   Electrical   |  |
| Additional condition protection degree   | inserted, screwed  |
| Pollution Degree   | 3  |
| Rated surge voltage  | 0,8 kV   |
| Material group (IEC 60664-1)   |  |
| Mechanical data   Material data  |  |
| Coating locking  | safe-cover coated  |
| Coating of fitting   | nickel plated  |
| Locking material   | Zinc die-casting   |
| Material screw connection  | Zinc die-casting   |
| Mechanical data   Mounting data  |  |
| Mounting method  | inserted, screwed, Shaking protection  |
| Environmental characteristics   Climatic   |  |
| Operating temperature min.   | -25 °C   |
| Operating temperature max.   | 85 °C  |
| Additional condition temperature range   | depending on cable quality   |
| Important installation notes   |  |
| Note on strain relief  | Distant the connectors by suitable measures from machanical loads, e.g. by the usage of cable tice   |
|  | Protect the connectors by suitable measures from mechanical loads, e.g. by the usage of cable ties.   Attention: Observe the permissible bending radii when laying cables, as the IP protection class can be |
| Note on bending radius   | endangered by excessive bending forces.  |
| Conformity   |  |
| Product standard   | DIN EN 61076-2-101 (M12)   |
| Installation   Cable   |  |
| Cable identification   | 846  |
| Cable Type   | 5  |
| Jacket Color   | orange   |
| Type of Certificate  | cURus  |
| Approvals  | cURus (AWM-Style 20549/10493), CE compliant, VASS 6 compliant, according to MgU-I-B09-41 (March 2021)  |
| Amount stranding   | 1  |
| Stranding  | A wires twisted  |
| -  | 4 wires twisted  |
| wire arrangement   | 4 wires twisted brown, black, blue, white  |
| wire arrangement<br>Cable weigth   |  |
|  | brown, black, blue, white  |
| Cable weigth<br>Material jacket  | brown, black, blue, white<br>38,5 g/m<br>PUR   |
| Cable weigth<br>Material jacket<br>Shore hardness jacket   | brown, black, blue, white<br>38,5 g/m<br>PUR<br>54 ± 5 Shore D   |
| Cable weigth<br>Material jacket<br>Shore hardness jacket<br>Freedom from ingredients (jacket)                            | brown, black, blue, white<br>38,5 g/m<br>PUR<br>54 ± 5 Shore D<br>lead-free, cadmium-free, CFC-free, halogen-free, silicone-free   |
| Cable weigth<br>Material jacket<br>Shore hardness jacket<br>Freedom from ingredients (jacket)<br>Outer-diameter (jacket) | brown, black, blue, white<br>38,5 g/m<br>PUR<br>54 ± 5 Shore D<br>lead-free, cadmium-free, CFC-free, halogen-free, silicone-free<br>4,8 mm   |
| Cable weigth<br>Material jacket<br>Shore hardness jacket<br>Freedom from ingredients (jacket)                            | brown, black, blue, white<br>38,5 g/m<br>PUR<br>54 ± 5 Shore D<br>lead-free, cadmium-free, CFC-free, halogen-free, silicone-free   |

The information in this Product-PDF has been compiled with the utmost care. Liability for the correctness completeness and topicality of the information is restricted to gross negligence. Version: 2024-05-13



| Outer diameter insulation                         | 1,25 mm  |
|---|--|
| Outer diameter tolerance core insulation          | ±5%  |
| Shore hardness wire insulation                    | 73 ± 5 Shore D   |
| Ingredient freeness wire insulation               | lead-free, cadmium-free, CFC-free, halogen-free, silicone-free |
| Amount strands (wire)                             | 42   |
| Diameter of single wires                          | 0,1 mm   |
| Conductor crosssection (wire)                     | 0,34 mm²   |
| Material conductor wire                           | Stranded copper wire, bare                                     |
| Conductor type (wire)                             | strand class 6   |
| Nominal voltage AC max.                           | 300 V  |
| Current load capacity (standard)                  | to DIN VDE 0298-4  |
| Current load capacity min. wire                   | 4,8 A  |
| Electrical resistance line constant wire          | 60 Ω/km @ 20 °C  |
| AC withstand voltage (wire - wire)                | 2,5 kV @ 60 s  |
| Power frequency withstand voltage (wire - jacket) | 2,5 kV @ 60 s  |
| Min. operating temperature (static)               | -40 °C   |
| Max. operating temperature (fixed)                | 80 °C / 90 °C @ 10000 h Operation                              |
| Operating temperature min. (dynamic)              | -25 °C   |
| Operating temperature max. (dynamic)              | 80 °C / 90 °C @ 10000 h Operation                              |
| Flame resistance                                  | IEC 60332-2-2   UL 1581 § 1090   UL 1581 § 1100 FT2            |
| chemical resistance                               | Good, application-related testing                              |
| Gasoline resistance                               | Good, application-related testing                              |
| Oil resistance                                    | Good, application-related testing   DIN EN 60811-404           |
| Bending radius (fixed)                            | 5 x Outer diameter   |
| Bending radius (dynamic)                          | 10 x Outer diameter  |
| No. of bending cycles (C-track)                   | 10 Mio. @ 25 °C  |
| Traversing distance (C-track)                     | 5 m @ 25 °C   horizontal                                       |
| Travel speed (C-track)                            | 3,3 m/s @ 25 °C  |
| No. of torsion cycles                             | 1 Mio.   |
| Torsion stress                                    | ± 360 °/m  |
| Torsion speed                                     | 35 cycles/min  |

The information in this Product-PDF has been compiled with the utmost care. Liability for the correctness completeness and topicality of the information is restricted to gross negligence. Version: 2024-05-13