

4

M12 male 0° / M12 female 0° A-cod.

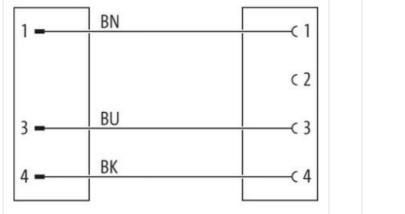
PVC 3x0.34 bk UL/CSA 7m

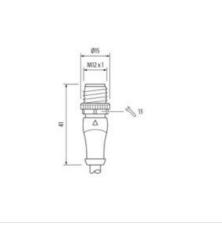
Male straight – female straight M12 – M12, 3-pole Art-No. 7005 - M12 Lite - (plastic hexagonal screw) on request Plastic housings with good resistance against chemicals and oils. The resistance to aggressive media should be individually tested for your application. Further details on request. Further cable lengths on request.

Link to Product

Illustration

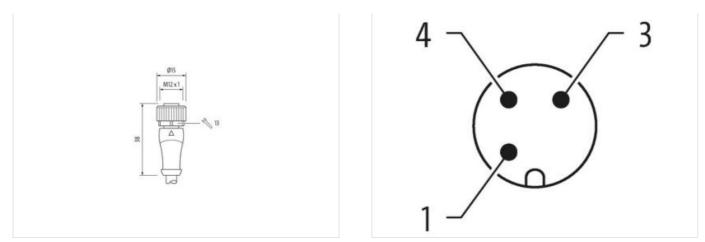






The information in this Product-PDF has been compiled with the utmost care. Liability for the correctness completeness and topicality of the information is restricted to gross negligence. Version: 2024-05-19





Product may differ from Image



Cable length7 mSide 1Tightening torque0,6 NmMounting methodinserted, screwedFamily construction formM12ThreadM12 x 1suitable for corrugated tube (internal Ø)10 mmCodingAMaterialPURNo. of poles3Width across flatsSW13Degree of protection (EN IEC 60529)IP65, IP66K, IP67Side 2Tightening torque0,6 NmMounting methodinserted, screwedFamily construction formM12ThreadM12 x 1suitable for corrugated tube (internal Ø)10 mmCodingAMounting methodinserted, screwedFamily construction formM12ThreadM12 x 1suitable for corrugated tube (internal Ø)10 mmCodingAMaterialPURNo. of poles3Width across flatsSW13Commercial dataECLASS-6.0ECLASS-6.027279218ECLASS-7.027279218ECLASS-8.027060311ECLASS-10.127060311ECLASS-11.127060311		_
Tightening torque0,6 NmMounting methodinserted, screwedFamily construction formM12ThreadM12 x 1suitable for corrugated tube (internal Ø)10 mmCodingAMaterialPURNo. of poles3Width across flatsSW13Degree of protection (EN IEC 60529)IP65, IP66K, IP67Side 2Tightening torque10 mm0,6 NmMounting methodinserted, screwedFamily construction formM12 x 1Suitable for corrugated tube (internal Ø)10 mmCodingAMounting methodinserted, screwedFamily construction formM12 x 1Suitable for corrugated tube (internal Ø)10 mmCodingAMaterialPURNo. of poles3Width across flatsSW13Commercial dataSW13ECLASS-6.027279218ECLASS-7.027279218ECLASS-9.027060311ECLASS-10.127060311ECLASS-11.127060311	C C	7 m
Mounting methodinserted, screwedFamily construction formM12ThreadM12 x 1suitable for corrugated tube (internal Ø)10 mmCodingAMaterialPURNo. of poles3Width across flatsSW13Degree of protection (EN IEC 60529)IP65, IP66K, IP67Side 2Tightening torque0,6 NmMounting methodinserted, screwedFamily construction formM12ThreadM12 x 1suitable for corrugated tube (internal Ø)10 mmCodingAMaterialPURNo. of poles3Width across flatsSW13Commercial dataSW13ECLASS-6.027279218ECLASS-7.027279218ECLASS-8.027279218ECLASS-9.027060311ECLASS-11.127060311ECLASS-11.127060311	Side 1	
Family construction formM12ThreadM12 x 1suitable for corrugated tube (internal Ø)10 mmCodingAMaterialPURNo. of poles3Width across flatsSW13Degree of protection (EN IEC 60529)IP65, IP66K, IP67Side 2Image: Stress Stres	Tightening torque	0,6 Nm
ThreadM12 x 1suitable for corrugated tube (internal Ø)10 mmCodingAMaterialPURNo. of poles3Width across flatsSW13Degree of protection (EN IEC 60529)IP65, IP66K, IP67Side 2IP65, IP66K, IP67Side 2Image: State Sta	Mounting method	inserted, screwed
suitable for corrugated tube (internal Ø)10 mmCodingAMaterialPURNo. of poles3Width across flatsSW13Degree of protection (EN IEC 60529)IP65, IP66K, IP67Side 2Image: State Sta	Family construction form	M12
CodingAMaterialPURNo. of poles3Width across flatsSW13Degree of protection (EN IEC 60529)IP65, IP66K, IP67Side 2Tightening torque0,6 NmMounting methodinserted, screwedFamily construction formM12ThreadM12 x 1suitable for corrugated tube (internal Ø)10 mmCodingAMaterialPURNo. of poles3Width across flatsSW13Commercial dataECLASS-6.0ECLASS-6.027279218ECLASS-8.027279218ECLASS-9.027060311ECLASS-10.127060311ECLASS-11.127060311	Thread	M12 x 1
Material PUR No. of poles 3 Width across flats SW13 Degree of protection (EN IEC 60529) IP65, IP66K, IP67 Side 2 Tightening torque 0,6 Nm Mounting method inserted, screwed Family construction form M12 Thread M12 x 1 suitable for corrugated tube (internal Ø) 10 mm Coding A Material PUR No. of poles 3 Width across flats SW13 Commercial data SW13 ECLASS-6.0 27279218 ECLASS-7.0 27279218 ECLASS-8.0 27279218 ECLASS-9.0 27060311 ECLASS-10.1 27060311	suitable for corrugated tube (internal Ø)	10 mm
No. of poles3Width across flatsSW13Degree of protection (EN IEC 60529)IP65, IP66K, IP67Side 2IP65, IP66K, IP67Side protection form0,6 NmMounting methodinserted, screwedFamily construction formM12ThreadM12 x 1suitable for corrugated tube (internal Ø)10 mmCodingAMaterialPURNo. of poles3Width across flatsSW13Commercial dataECLASS-6.027279218ECLASS-7.027279218ECLASS-9.027060311ECLASS-10.127060311ECLASS-11.127060311	Coding	Α
Width across flats SW13 Degree of protection (EN IEC 60529) IP65, IP66K, IP67 Side 2 Image: Comparison of the stress of th		PUR
Degree of protection (EN IEC 60529) IP65, IP66K, IP67 Side 2 Tightening torque 0,6 Nm Mounting method inserted, screwed Family construction form M12 Thread M12 x 1 suitable for corrugated tube (internal Ø) 10 mm Coding A Material PUR No. of poles 3 Width across flats SW13 Commercial data 27279218 ECLASS-6.0 27279218 ECLASS-8.0 27279218 ECLASS-9.0 27060311 ECLASS-10.1 27060311 ECLASS-11.1 27060311		
Side 2Tightening torque0,6 NmMounting methodinserted, screwedFamily construction formM12ThreadM12 x 1suitable for corrugated tube (internal Ø)10 mmCodingAMaterialPURNo. of poles3Width across flatsSW13Commercial dataECLASS-6.027279218ECLASS-7.027279218ECLASS-8.027279218ECLASS-9.027060311ECLASS-10.127060311ECLASS-11.127060311		
Tightening torque0,6 NmMounting methodinserted, screwedFamily construction formM12ThreadM12 x 1suitable for corrugated tube (internal Ø)10 mmCodingAMaterialPURNo. of poles3Width across flatsSW13Commercial dataECLASS-6.027279218ECLASS-7.027279218ECLASS-8.027279218ECLASS-9.027060311ECLASS-10.127060311ECLASS-11.127060311	Degree of protection (EN IEC 60529)	IP65, IP66K, IP67
Mounting method inserted, screwed Family construction form M12 Thread M12 x 1 suitable for corrugated tube (internal Ø) 10 mm Coding A Material PUR No. of poles 3 Width across flats SW13 Commercial data ECLASS-6.0 27279218 ECLASS-7.0 27279218 ECLASS-8.0 27279218 ECLASS-9.0 27060311 ECLASS-10.1 27060311 ECLASS-11.1 27060311	Side 2	
Mounting method inserted, screwed Family construction form M12 Thread M12 x 1 suitable for corrugated tube (internal Ø) 10 mm Coding A Material PUR No. of poles 3 Width across flats SW13 Commercial data ECLASS-6.0 27279218 ECLASS-7.0 27279218 ECLASS-8.0 27279218 ECLASS-9.0 27060311 ECLASS-10.1 27060311 ECLASS-11.1 27060311	Tightening torque	0,6 Nm
Thread M12 x 1 suitable for corrugated tube (internal Ø) 10 mm Coding A Material PUR No. of poles 3 Width across flats SW13 Commercial data Z7279218 ECLASS-6.0 27279218 ECLASS-7.0 27279218 ECLASS-8.0 27279218 ECLASS-9.0 27060311 ECLASS-10.1 27060311 ECLASS-11.1 27060311		inserted, screwed
suitable for corrugated tube (internal Ø) 10 mm Coding A Material PUR No. of poles 3 Width across flats SW13 Commercial data ECLASS-6.0 ECLASS-7.0 27279218 ECLASS-8.0 27279218 ECLASS-9.0 27060311 ECLASS-10.1 27060311 ECLASS-11.1 27060311	Family construction form	M12
Coding A Material PUR No. of poles 3 Width across flats SW13 Commercial data 27279218 ECLASS-6.0 27279218 ECLASS-7.0 27279218 ECLASS-8.0 27279218 ECLASS-9.0 27060311 ECLASS-10.1 27060311 ECLASS-11.1 27060311	Thread	M12 x 1
Material PUR No. of poles 3 Width across flats SW13 Commercial data E ECLASS-6.0 27279218 ECLASS-7.0 27279218 ECLASS-8.0 27279218 ECLASS-9.0 27060311 ECLASS-10.1 27060311 ECLASS-11.1 27060311	suitable for corrugated tube (internal Ø)	10 mm
No. of poles 3 Width across flats SW13 Commercial data 27279218 ECLASS-6.0 27279218 ECLASS-7.0 27279218 ECLASS-8.0 27279218 ECLASS-9.0 27060311 ECLASS-10.1 27060311 ECLASS-11.1 27060311	Coding	A
Width across flats SW13 Commercial data ECLASS-6.0 27279218 ECLASS-7.0 27279218 ECLASS-8.0 ECLASS-8.0 27279218 ECLASS-9.0 ECLASS-9.0 27060311 ECLASS-10.1 ECLASS-10.1 27060311 ECLASS-11.1	Material	PUR
Commercial data ECLASS-6.0 27279218 ECLASS-7.0 27279218 ECLASS-8.0 27279218 ECLASS-9.0 27060311 ECLASS-10.1 27060311 ECLASS-11.1 27060311	No. of poles	3
ECLASS-6.0 27279218 ECLASS-7.0 27279218 ECLASS-8.0 27279218 ECLASS-9.0 27060311 ECLASS-10.1 27060311 ECLASS-11.1 27060311	Width across flats	SW13
ECLASS-7.0 27279218 ECLASS-8.0 27279218 ECLASS-9.0 27060311 ECLASS-10.1 27060311 ECLASS-11.1 27060311	Commercial data	
ECLASS-7.0 27279218 ECLASS-8.0 27279218 ECLASS-9.0 27060311 ECLASS-10.1 27060311 ECLASS-11.1 27060311	ECLASS-6.0	27279218
ECLASS-9.0 27060311 ECLASS-10.1 27060311 ECLASS-11.1 27060311	ECLASS-7.0	
ECLASS-9.0 27060311 ECLASS-10.1 27060311 ECLASS-11.1 27060311	ECLASS-8.0	27279218
ECLASS-10.1 27060311 ECLASS-11.1 27060311		27060311
	ECLASS-10.1	27060311
	ECLASS-11.1	27060311
ECLASS-12.0 27060311	ECLASS-12.0	27060311
ETIM-5.0 EC001855	ETIM-5.0	EC001855
customs tariff number 85444290		

The information in this Product-PDF has been compiled with the utmost care. Liability for the correctness completeness and topicality of the information is restricted to gross negligence. Version: 2024-05-19



GTIN	4048879185783
Packaging unit	1
Electrical data Supply	
Operating voltage AC max.	250 V
Operating voltage DC max.	250 V
Operating voltage AC (UL-listed)	30 V
Operating voltage DC (UL-listed)	30 V
Current operating per contact max.	4 A
Installation Connection	
Mounting set	M12 x 1
Device protection Electrical	
Additional condition protection degree	inserted, screwed
Pollution Degree	3
Rated surge voltage	2,5 kV
Material group (IEC 60664-1)	
Mechanical data Material data	·
·	Nickeled
Coating locking Coating of fitting	nickel plated
Locking material	Zinc die-casting
Material screw connection	Zinc die-casting
Mechanical data Mounting data	instant and an and the line and entire
Mounting method	inserted, screwed, Shaking protection
Environmental characteristics Climatic	
Operating temperature min.	-25 °C
Operating temperature max.	85 °C
Additional condition temperature range	depending on cable quality
Important installation notes	
Note on strain relief	Protect the connectors by suitable measures from mechanical loads, e.g. by the usage of cable ties.
Note on bending radius	Attention: Observe the permissible bending radii when laying cables, as the IP protection class can be endangered by excessive bending forces.
Conformity	
Product standard	DIN EN 61076-2-101 (M12)
Installation Cable	
Cable identification	613
Cable Type	1
Jacket Color	black
Type of Certificate	cURus
Amount stranding	1
Stranding	3 wires twisted
wire arrangement	brown, black, blue
Cable weigth	34,1 g/m
Material jacket	PVC
Shore hardness jacket	85 ± 5 Shore A
Freedom from ingredients (jacket)	lead-free, cadmium-free, CFC-free, silicone-free
Outer-diameter (jacket)	4,6 mm
Tolerance outer diameter (sheath)	±5%
Material wire insulation	PVC
Amount wires	3
Outer diameter insulation	1,25 mm
Outer diameter tolerance core insulation	±5%
Shore hardness wire insulation	45 ± 5 Shore D

The information in this Product-PDF has been compiled with the utmost care. Liability for the correctness completeness and topicality of the information is restricted to gross negligence. Version: 2024-05-19



Material properties wire insulation	good machinability
Ingredient freeness wire insulation	lead-free, cadmium-free, CFC-free, silicone-free
Amount strands (wire)	19
Diameter of single wires	0,15 mm
Conductor crosssection (wire)	0,34 mm²
Material conductor wire	Stranded copper wire, bare
Conductor type (wire)	Strand class 5
Nominal voltage AC max.	300 V
Current load capacity (standard)	to DIN VDE 0298-4
Current load capacity min. wire	6 A
Electrical resistance line constant wire	57 Ω/km @ 20 °C
AC withstand voltage (wire - wire)	2 kV @ 60 s
Power frequency withstand voltage (wire - jacket)	2 kV @ 60 s
Min. operating temperature (static)	-30 °C
Max. operating temperature (fixed)	80 °C
Operating temperature min. (dynamic)	-5 °C
Operating temperature max. (dynamic)	00 °C
UV resistance	DIN EN ISO 4892-2 A
Flame resistance	IEC 60332-2-2 UL 1581 § 1100 FT2 UL 1581 § 1090
chemical resistance	Good, application-related testing
Gasoline resistance	Good, application-related testing
Oil resistance	Good, application-related testing DIN EN 60811-404
Bending radius (fixed)	5 x Outer diameter
Bending radius (dynamic)	10 x Outer diameter

The information in this Product-PDF has been compiled with the utmost care. Liability for the correctness completeness and topicality of the information is restricted to gross negligence. Version: 2024-05-19