

M12 male 0° / M12 female 0° A-cod.

PVC 3x0.34 bk UL/CSA 1m

Male straight – female straight

M12 - M12, 3-pole

Art-No. 7005 - M12 Lite - (plastic hexagonal screw) on request

Plastic housings with good resistance against chemicals and oils.

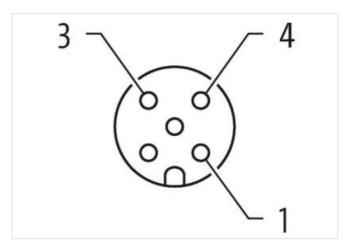
The resistance to aggressive media should be individually tested for your application. Further details on request.

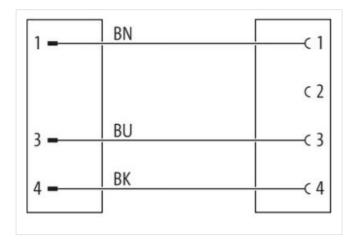
Further cable lengths on request.

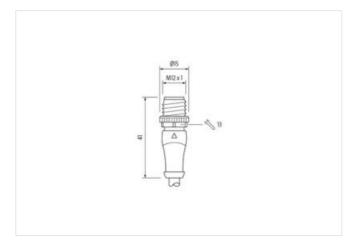
Link to Product

Illustration



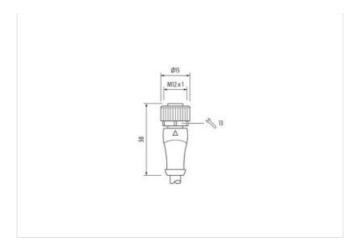


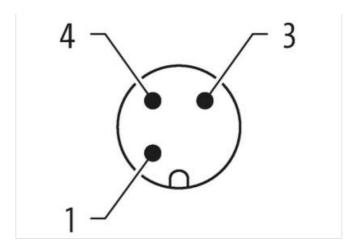






stay connected





Product may differ from Image













Cable length	1 m
Side 1	
Tightening torque	0,6 Nm
Mounting method	inserted, screwed
Family construction form	M12
Thread	M12 x 1
suitable for corrugated tube (internal Ø)	10 mm
Coding	A
Material	PUR
No. of poles	3
Width across flats	SW13
Degree of protection (EN IEC 60529)	IP65, IP66K, IP67
Side 2	
Tightening torque	0,6 Nm
Mounting method	inserted, screwed
Family construction form	M12
Thread	M12 x 1
suitable for corrugated tube (internal Ø)	10 mm
Coding	A
Material	PUR
No. of poles	3
Width across flats	SW13
Commercial data	
ECLASS-6.0	27279218
ECLASS-7.0	27279218
ECLASS-8.0	27279218
ECLASS-9.0	27060311
ECLASS-10.1	27060311
ECLASS-11.1	27060311
ECLASS-12.0	27060311
ETIM-5.0	EC001855
customs tariff number	85444290



stay connected

Pereint Supply 250 V 2	GTIN	4048879185851
Operating voltage AC max. 250 V Operating voltage DC max. 250 V Operating voltage AC (UL island) 30 V Operating voltage DC (UL island) 30 V Operating voltage DC (UL island) 30 V Correct operating portonitar max. 4 A Installation Connection Mounting set MIX x I Power proceding Electrical Device proceding lectrical Additional condition production degree insented, screwed Pollution Degree 3 Radied surge voltage 2,5 kV Malerial group (IEC 80864-1) I Mechanical data Material data Violent Control (Control (Cont	Packaging unit	1
Operating voltage DC mass 250 V Operating voltage AC (UL-listed) 30 V Operating voltage AC (UL-listed) 30 V Current operating per contact max. 4 A Installation Connection M12 x 1 Mounting set M12 x 1 Device protection Electrical Additional condition protection degree Additional condition protection degree 3 Railed surge voltage 2,5 kV Malerial group (EC 00004-1) 1 Mechanical data Material data 1 Coating to filting nickel plated Locking patients Zinc dis-casting Material screw connection Zinc dis-casting Mechanical data Mounting data Vinc dis-casting Mucriting method inserted, screwed, Shaking protection Environmental characteristics Climatic Environmental characteristics Climatic Poperating temperature min. 25 °C Operating temperature max. 85 °C Additional condition temperature range 85 °C Note on bending radius Attention: Chesenve the permissible bending radii when laying cables, as the IP protect on	Electrical data Supply	
Operating voltage DC mass 250 V Operating voltage AC (UL-listed) 30 V Operating voltage AC (UL-listed) 30 V Current operating per contact max. 4 A Installation Connection M12 x 1 Mounting set M12 x 1 Device protection Electrical Additional condition protection degree Additional condition protection degree 3 Railed surge voltage 2,5 kV Malerial group (EC 00004-1) 1 Mechanical data Material data 1 Coating to filting nickel plated Locking patients Zinc dis-casting Material screw connection Zinc dis-casting Mechanical data Mounting data Vinc dis-casting Mucriting method inserted, screwed, Shaking protection Environmental characteristics Climatic Environmental characteristics Climatic Poperating temperature min. 25 °C Operating temperature max. 85 °C Additional condition temperature range 85 °C Note on bending radius Attention: Chesenve the permissible bending radii when laying cables, as the IP protect on	Operating voltage AC max.	250 V
Operating voltage AC (UL island) 30 V		
Corrent operating per contact max. 4 A Current operating per contact max. 4 A Mounting set M12 x 1 Device protection (Electrical Sections) Additional condition protection degree inserted, screwed Pollusion Degree 2 S N Raude sturp voltage 2.5 k V Machinal data (Material data) Coating looking Nickeled Coating looking nickeled december (Material data) Locking and pring nickeled (Material data) Locking fring nickeled (Material data) Locking and stefal 2 nickeled (Material data) Machanical data (Mounting data) 2 nickeled (Material data) Mounting method inserted, screwed, Shaking protection Mechanical data (Mounting data) 4 nickeled (Material data) Mounting method inserted, screwed, Shaking protection Environmental characteristics Climatic Continue (Material data) Operating temperature max. 85 °C Operating temperature max. 85 °C Note on the ding radiu statin temperature range depending on cable quality	<u> </u>	30 V
Installation Connection		30 V
Mounting set M12 x 1 Device protection Electrical Additional condition protection degree insented, screwed Pollution Degree 3 Rated surge voltage 2,5 kV Mechanical data Material data Michael and group (EC 60664+1) Coating obdoing Nickeled Coating obdoing Nickeled Coating of fifting nickel plated Locking material Zim de-casting Material sprew connection Zim de-casting Mechanical data Mounting data Michael of casting Mounting method inserted, screwed, Shaking protection Environmental characteristics Climatic Comparing temperature min. 25 °C Operating temperature min. 25 °C Coperating temperature may. 85 °C Additional condition temperature may. 85 °C Condition temperature may. 85 °C Additional condition temperature may. 85 °C Condition temperature may. 85 °C Note on bending radius Protect the connectors by suitable measures from mechanical loads, e.g. by the usage of cable less. 96 °C Conformity Installation (Caste	Current operating per contact max.	4 A
Device protection Electrical	Installation Connection	
Additional condition protection degree 3 3 3 3 3 3 3 3 3	Mounting set	M12 x 1
Pollution Degree 3 Ratied surge voltage 2,5 kV Material group (IEC 69684-1) 1 Mechanical data Material data Incoming the plated Coating of fitting nickel plated Locking material Zinc die-casting Mechanical data Mounting data Mechanical data Mounting data Mechanical data Mounting data Inserted, screwed, Shaking protection Environmental characteristics Climatic Protect plate pl	Device protection Electrical	
Rate of surge voltage 2,5 kV Material group (IEC 60664-1) I Mechanical data Material date Voltage Material date Coating locking Nickeled Coating of fitting nickel plated Locking material Zinc die-casting Material screw connection Zinc die-casting Mechanical data Mounting data Mounting method Environmental characteristics Climatic Foresting temperature min. Operating temperature max. 85 °C Additional condition temperature range depending on cable quality Important installation notes Protect the connectors by suitable measures from mechanical loads, e.g. by the usage of cable ties. Note on strain relief Protect the connectors by suitable measures from mechanical loads, e.g. by the usage of cable ties. Attention: Observe the permissible bending radii when laying cables, as the IP protection class can be endangered by excessive bending forces. Conformity Product slandard DIN EN 61076-2-101 (M12) Installation Cable Cable identification 613 Cable identification 613 Alternation Cable	Additional condition protection degree	inserted, screwed
Material group (IEC 60864+1) I Mechanical data Material data Coating locking Nickeled Coating of litting nickel plated Locking material Zinc die-casting Material screw connection Zinc die-casting Mechanical data Mounting data Mounting method Mechanical data Mounting data Mounting method Environmental characteristics Climatic Coperating temperature min. -25 °C Operating temperature max. 85 °C Additional condition temperature range depending on cable quality Mounting method Mounting method Note on strain relief Protect the connectors by suitable measures from mechanical loads, e.g. by the usage of cable ties. Note on bending radius Attention: Coserve the permissible bending radii when laying cables, as the IP protection class can be endangued by accessive bending forces. Conformity Product standard Bit Not 1076-2-101 (M12) Product standard Bit Not 1076-2-2-101 (M12) Mounting and the protection class can be endangued by accessive bending forces. Cable identification Cable Cable identification C	Pollution Degree	3
Mechanical data Material data Nickeled Coating of hiting nickel plated Locking material Zinc die-casting Material screw connection Zinc die-casting Mechanical data Mounting data Mounting method Mounting method inserted, screwed, Shaking protection Environmental characteristics Climatic Environmental characteristics Climatic Operating temperature min. -25 °C Operating temperature max. 85 °C Additional condition temperature range depending on cable quality Important installation notes Volume on strain relief Protect the connectors by suitable measures from mechanical loads, e.g. by the usage of cable item. Attention: Observe the permissible bending radii when laying cables, as the IP protection class can be endangered by excessive bending forces. Conformity Protect standard DIN EN 61076-2-101 (M12) Installation Cable Attention: Observe the permissible bending radii when laying cables, as the IP protection class can be endangered by excessive bending forces. Cable dentification 613 Cable (appendix and and protects) 11 (M12) Installation Cable Cable (appendix and protects)	Rated surge voltage	2,5 kV
Casting locking Nickeled Casting of litting rickel plated Locking material Zinc die-casting Material screw connection Zinc die-casting Mechanical data Mounting data Mounting method inserted, screwed, Shaking protection Environmental characteristics Climatic Environmental characteristics Climatic Operating temperature min25 °C Operating temperature min25 °C Additional condition temperature range depending on cable quality Important installation notes Note on strain relief Protect the connectors by suitable measures from mechanical loads, e.g. by the usage of cable ties. Attention: Observe the permissible bending radii when laying cables, as the IP protection class can be endangered by excessive bending forces. Conformity Product standard DIN EN 61076-2-101 (M12) Installation Cable Cable identification 613 Cable Type 1	Material group (IEC 60664-1)	I
Coating of fitting nickel plated Locking material Zinc die-casting Methanical Sterw connection Zinc die-casting Mechanical data Mounting data Inserted, screwed, Shaking protection Environmental characteristics Climatic Operating temperature min. 25 °C Operating temperature max. 85 °C Additional condition temperature range gepending on cable quality Important installation notes Value on strain relief Protect the connectors by suitable measures from mechanical loads, e.g. by the usage of cable ties. Note on bending radius Attention: Observe the permissible bending radii when laying cables, as the IP protection class can be endangered by excessive bending forces. Conformity Product standard DIN EN 61076-2-101 (M12) Installation Cable Standard G13 Cable identification 613 G14 Cable identification 613 G14 Amount stranding 1 Stranding 3 wires twisted wire arrangement brown, black, blue Cable weight 34,1 g/m Material sket PVC Shore hardness jacket 85 ± 5 Shore A <td>Mechanical data Material data</td> <td></td>	Mechanical data Material data	
Coating of fitting nickel plated Locking material Zinc die-casting Methanical Sterw connection Zinc die-casting Mechanical data Mounting data Inserted, screwed, Shaking protection Environmental characteristics Climatic Operating temperature min. 25 °C Operating temperature max. 85 °C Additional condition temperature range gepending on cable quality Important installation notes Value on strain relief Protect the connectors by suitable measures from mechanical loads, e.g. by the usage of cable ties. Note on bending radius Attention: Observe the permissible bending radii when laying cables, as the IP protection class can be endangered by excessive bending forces. Conformity Product standard DIN EN 61076-2-101 (M12) Installation Cable Standard G13 Cable identification 613 G14 Cable identification 613 G14 Amount stranding 1 Stranding 3 wires twisted wire arrangement brown, black, blue Cable weight 34,1 g/m Material sket PVC Shore hardness jacket 85 ± 5 Shore A <td>Coating locking</td> <td>Nickeled</td>	Coating locking	Nickeled
Locking material Zinc die-casting Material screw connection Zinc die-casting Mechanical datal Mounting data Mounting method inserted, screwed, Shaking protection Environmental Characteristics Climatio Climatic Operating temperature min. -25 °C Operating temperature max. 85 °C Additional condition temperature range depending on cable quality Important installation notes Value on strain relief Protect the connectors by suitable measures from mechanical loads, e.g. by the usage of cable ties. Note on bending radius Attention: Observe the permissible bending radii when laying cables, as the IP protection class can be endangered by excessive bending forces. Conformity Volue of the Cable of Cable of Cable (Institute of Cable Type) 1 Assistalation Cable 613 Cable Type 1 Jacket Color black Vapor of Certificate CURS Amount stranding 1 Stranding 3 wires twisted wire arrangement brown, black, blue Cable weight 34.1 g/m Material jacket PVC Shore hardness jack		
Material screw connection Zinc die-casting Mechanical data Mounting data Mounting method inserted, screwed, Shaking protection Environmental characteristics Climatic Comparing temperature min. -25 °C Operating temperature max. 85 °C Additional condition temperature range depending on cable quality Important installation notes Note on strain relief Protect the connectors by suitable measures from mechanical loads, e.g. by the usage of cable ites. Note on strain relief Protect the connectors by suitable measures from mechanical loads, e.g. by the usage of cable ites. Note on strain relief Protect the connectors by suitable measures from mechanical loads, e.g. by the usage of cable ites. Note on bending radius Attention: Observe the permissible bending radii when laying cables, as the IP protection class can be endangered by excessive bending forces. Conformity Product standard Bin En 61076-2-101 (M12) Installation Cable Cable dentification 613 Cable dentification 613 Cable dentification Type of Certificate URB Culture Cable dentification 1 Stranding 3 vires twisted 3 vires twisted wire arrangement		
Mechanical data Mounting method inserted, screwed, Shaking protection Environmental characteristics Climatic Operating temperature min25 °C Operating temperature max. 85 °C Additional condition temperature range depending on cable quality Important installation notes Note on strain relief Protect the connectors by suitable measures from mechanical loads, e.g. by the usage of cable ties. Note on bending radius Attention: Observe the permissible bending radii when laying cables, as the IP protection class can be endangered by excessive bending forces. Conformity Product standard DIN EN 61076-2-101 (M12) Installation Cable Cable Identification 613 Cable Ifype 1 Jacket Color black Type of Certificate cURus Amount stranding 1 Stranding 3 wires twisted wire arrangement brown, black, blue Cable weigh 34,1 g/m Material jacket PVC Shore hardness jacket 85 ± 5 Shore A Freedom from ingredients (jacket) lead-free, cadmium-free, CFC-free, silicone-free Outer diameter (jacket) 1,25 mm Outer diameter (insulation 1,25 mm Outer diameter insulation 1,25 mm Outer diameter insulation 1,25 mm Outer diameter insulation 1,25 mm Outer diameter tolerance core insulation ± ± 5 %		
Environmental characteristics Climatic Operating temperature min25 °C Operating temperature max. 85 °C Additional condition temperature range depending on cable quality Important installation notes Note on strain relief Protect the connectors by suitable measures from mechanical loads, e.g. by the usage of cable ties. Attention: Observe the permissible bending radii when laying cables, as the IP protection class can be endangered by excessive bending forces. Conformity Product standard DIN EN 61076-2-101 (M12) Installation Cable Cable identification 613 Cable Type 1 Jacket Color black Type of Certificate cURus Amount stranding 1 Sy wires twisted We arrangement brown, black, blue Cable weigth 34,1 g/m Material jacket PVC Shore hardness jacket PVC Outer-diameter (jacket) 4,6 mm Tolerance outer diameter (sheath) 5 % Material wire insulation PVC Material wire insulation PVC Material wire insulation 1,25 mm Outer diameter tolerance core insulation 1,25 mm Outer diameter insulation 1,25 mm Outer diameter core insulation 2,5 %	Mechanical data Mounting data	
Environmental characteristics Climatic Operating temperature min25 °C Operating temperature max. 85 °C Additional condition temperature range depending on cable quality Important installation notes Note on strain relief Protect the connectors by suitable measures from mechanical loads, e.g. by the usage of cable ties. Attention: Observe the permissible bending radii when laying cables, as the IP protection class can be endangered by excessive bending forces. Conformity Product standard DIN EN 61076-2-101 (M12) Installation Cable Cable identification 613 Cable Type 1 Jacket Color black Type of Certificate cURus Amount stranding 1 Sy wires twisted We arrangement brown, black, blue Cable weigth 34,1 g/m Material jacket PVC Shore hardness jacket PVC Outer-diameter (jacket) 4,6 mm Tolerance outer diameter (sheath) 5 % Material wire insulation PVC Material wire insulation PVC Material wire insulation 1,25 mm Outer diameter tolerance core insulation 1,25 mm Outer diameter insulation 1,25 mm Outer diameter core insulation 2,5 %	Mounting method	inserted, screwed, Shaking protection
Operating temperature min. -25 °C Operating temperature max. 85 °C Additional condition temperature range depending on cable quality Important installation notes Important installation notes Note on strain relief Protect the connectors by suitable measures from mechanical loads, e.g. by the usage of cable ties. Note on bending radius Attention: Observe the permissible bending radii when laying cables, as the IP protection class can be endangered by excessive bending forces. Conformity Product standard Installation Cable Installation Cable Cable identification 613 Cable indentification 613 Jacket Color black 1 yes of Certificate cURus Amount stranding 1 Stranding 3 wires twisted wire arrangement brown, black, blue Cable weigth 34,1 g/m Material jacket PVC Shore hardness jacket PVC Shore not ingredients (jacket) lad-free, cadmium-free, CFC-free, silicone-free Outer-diameter (jacket) 4,6 mm Tolerance outer diameter (sheath) ± 5 % </td <td></td> <td></td>		
Operating temperature max. Additional condition temperature range depending on cable quality Important installation notes Note on strain relief Protect the connectors by suitable measures from mechanical loads, e.g. by the usage of cable ties. Attention: Observe the permissible bending radii when laying cables, as the IP protection class can be endangered by excessive bending forces. Conformity Product standard DIN EN 61076-2-101 (M12) Installation Cable Cable identification 613 Cable Type 1 Jacket Color black Type of Certificate cURus Amount stranding 1 Stranding 3 wires twisted wire arrangement brown, black, blue Cable weigth 34,1 g/m Material jacket PVC Shore hardness jacket 85 ± 5 Shore A Freedom from ingredients (jacket) lead-free, cadmium-free, CFC-free, silicone-free Outer-diameter (jacket) 4,6 mm Tolerance outer diameter (sheath) ± 5 % Material wire insulation 1,25 mm Outer diameter tolerance core insulation ± 5 % Outer diameter tolerance core insulation ± 5 % Outer diameter isulation 1,25 mm Outer diameter tolerance core insulation ± 5 %		-25 °C
Additional condition temperature range depending on cable quality Important installation notes Note on strain relief Protect the connectors by suitable measures from mechanical loads, e.g. by the usage of cable ties. Attention: Observe the permissible bending radii when laying cables, as the IP protection class can be endangered by excessive bending forces. Conformity Product standard DIN EN 61076-2-101 (M12) Installation Cable Cable identification 613 Cable Type 1 Jacket Color black Type of Certificate cURus Amount stranding 1 Stranding 3 wires twisted wire arrangement brown, black, blue Cable weigth 34,1 g/m Material jacket PVC Shore hardness jacket 85 5 Shore A Freedom from ingredients (jacket) lead-free, cadmium-free, CFC-free, silicone-free Outer-diameter (jacket) 4,6 mm Tolerance outer diameter (sheath) ± 5 % Material wire insulation 1,25 mm Outer diameter tolerance core insulation ± 5 %	· · · ·	
Important installation notes Note on strain relief Protect the connectors by suitable measures from mechanical loads, e.g. by the usage of cable ties. Note on bending radius Attention: Observe the permissible bending radii when laying cables, as the IP protection class can be endangered by excessive bending forces. Conformity Product standard Installation Cable DIN EN 61076-2-101 (M12) Cable identification 613 Cable Type 1 Jacket Color black Type of Certificate cURus Amount stranding 1 Stranding 3 wires twisted wire arrangement brown, black, blue Cable weight 34,1 g/m Material jacket PVC Shore hardness jacket 85 ± 5 Shore A Freedom from ingredients (jacket) lead-free, cadmium-free, CFC-free, silicone-free Outer-diameter (jacket) 4,6 mm Tolerance outer diameter (sheath) ± 5 % Material jacker wire insulation PVC Amount wires 3 Outer diameter insulation 1,25 mm Outer diameter tolerance core insulation		
Note on strain relief Protect the connectors by suitable measures from mechanical loads, e.g. by the usage of cable ties. Attention: Observe the permissible bending radii when laying cables, as the IP protection class can be endangered by excessive bending forces. Conformity Product standard DIN EN 61076-2-101 (M12) Installation Cable Cable identification 613 Cable Type 1 Jacket Color black Type of Certificate cURus Amount stranding 1 Stranding 3 wires twisted wire arrangement brown, black, blue Cable weigth 34,1 g/m Material jacket PVC Shore hardness jacket 85 ± 5 Shore A Freedom from ingredients (jacket) lead-free, cadmium-free, CFC-free, silicone-free Outer-diameter (jacket) 4,6 mm Tolerance outer diameter (sheath) ± 5 % Muser diameter insulation PVC Amount wires 3 Outer diameter tolerance core insulation ± 5 %	· · · · · ·	coponaing on easie quality
Attention: Observe the permissible bending radii when laying cables, as the IP protection class can be endangered by excessive bending forces. Conformity Product standard DIN EN 61076-2-101 (M12) Installation Cable Cable identification 613 Cable Type 1 Jacket Color black Type of Certificate cURus Amount stranding 1 Stranding 3 wires twisted wire arrangement brown, black, blue Cable weigth 34,1 g/m Material jacket PVC Shore hardness jacket 85 ± 5 Shore A Freedom from ingredients (jacket) lead-free, cadmium-free, CFC-free, silicone-free Outer-diameter (jacket) 4,6 mm Attention: Observe the permissible bending radii when laying cables, as the IP protection class can be endangered by excessive bending forces. Attention: Observe the permissible bending radii when laying cables, as the IP protection class can be endangered by excessive bending forces. Cable will a standard by excessive bending forces. Diameter (select) 5 to 10 (M12) Attention of the protection of the protection class can be endangered by excessive bending forces. Attention of the protection class can be endangered by excessive bending forces. Attention of the protection class can be endangered by excessive bending forces. Attention of the protection class can be endangered by excessive bending forces. Attention of the protection class can be endangered by excessive bending forces. Attention of the protection class can be endangered by excessive bending forces. Attention of the protection class can be endangered by excessive bending forces. Attention of the protection class can be endangered by excessive bending forces. Attention of the protection class can be endangered by excessive bending forces. Attention of the protection class can be endangered by excessive bending forces. Attention of the protection class can be endangered by excessive protection class can be endangered by		
endangered by excessive bending forces. Conformity Product standard DIN EN 61076-2-101 (M12) Installation Cable Cable identification 613 Cable Type 1 Jacket Color black Type of Certificate cURus Amount stranding 1 Stranding 3 wires twisted wire arrangement brown, black, blue Cable weigth 34,1 g/m Material jacket PVC Shore hardness jacket 85 ± 5 Shore A Freedom from ingredients (jacket) lead-free, cadmium-free, CFC-free, silicone-free Outer-diameter (jacket) 4,6 mm Material wire insulation PVC Amount wires 3 Outer diameter insulation 1,25 mm Outer diameter tolerance core insulation ± 5 %	Note on strain relief	
Product standard DIN EN 61076-2-101 (M12) Installation Cable Cable identification 613 Cable Type 1 Jacket Color black Type of Certificate cURus Amount stranding 1 Stranding 3 wires twisted wire arrangement brown, black, blue Cable weigth 34,1 g/m Material jacket PVC Shore hardness jacket 85 ± 5 Shore A Freedom from ingredients (jacket) lead-free, cadmium-free, CFC-free, silicone-free Outer-diameter (jacket) 4,6 mm Tolerance outer diameter (sheath) ± 5 % Material wire insulation PVC Amount wires 3 Outer diameter insulation 1,25 mm Outer diameter tolerance core insulation 1,25 mm	Note on bending radius	
Installation Cable Cable identification 613 Cable Type 1 Jacket Color black Type of Certificate cURus Amount stranding 1 Stranding 3 wires twisted wire arrangement brown, black, blue Cable weigth 34,1 g/m Material jacket PVC Shore hardness jacket 85 ± 5 Shore A Freedom from ingredients (jacket) lead-free, cadmium-free, CFC-free, silicone-free Outer-diameter (jacket) 4,6 mm Tolerance outer diameter (sheath) ± 5 % Material wire insulation PVC Amount wires 3 Outer diameter insulation 1,25 mm Outer diameter tolerance core insulation ± 5 %	Conformity	
Cable identification 613 Cable Type 1 Jacket Color black Type of Certificate cURus Amount stranding 1 Stranding 3 wires twisted wire arrangement brown, black, blue Cable weigth 34,1 g/m Material jacket PVC Shore hardness jacket 85 ± 5 Shore A Freedom from ingredients (jacket) lead-free, cadmium-free, CFC-free, silicone-free Outer-diameter (jacket) 4,6 mm Tolerance outer diameter (sheath) ± 5 % Material wire insulation PVC Amount wires 3 Outer diameter insulation 1,25 mm Outer diameter tolerance core insulation ± 5 %	Product standard	DIN EN 61076-2-101 (M12)
Cable identification 613 Cable Type 1 Jacket Color black Type of Certificate cURus Amount stranding 1 Stranding 3 wires twisted wire arrangement brown, black, blue Cable weigth 34,1 g/m Material jacket PVC Shore hardness jacket 85 ± 5 Shore A Freedom from ingredients (jacket) lead-free, cadmium-free, CFC-free, silicone-free Outer-diameter (jacket) 4,6 mm Tolerance outer diameter (sheath) ± 5 % Material wire insulation PVC Amount wires 3 Outer diameter insulation 1,25 mm Outer diameter tolerance core insulation ± 5 %	Installation Cable	
Cable Type 1 Jacket Color black Type of Certificate cURus Amount stranding 1 Stranding 3 wires twisted wire arrangement brown, black, blue Cable weigth 34,1 g/m Material jacket PVC Shore hardness jacket 85 ± 5 Shore A Freedom from ingredients (jacket) lead-free, cadmium-free, CFC-free, silicone-free Outer-diameter (jacket) 4,6 mm Tolerance outer diameter (sheath) ± 5 % Material wire insulation PVC Amount wires 3 Outer diameter tolerance core insulation ± 5 %	·	613
Jacket ColorblackType of CertificatecURusAmount stranding1Stranding3 wires twistedwire arrangementbrown, black, blueCable weigth34,1 g/mMaterial jacketPVCShore hardness jacket85 ± 5 Shore AFreedom from ingredients (jacket)lead-free, cadmium-free, CFC-free, silicone-freeOuter-diameter (jacket)4,6 mmTolerance outer diameter (sheath)± 5 %Material wire insulationPVCAmount wires3Outer diameter insulation1,25 mmOuter diameter tolerance core insulation± 5 %		
Type of Certificate cURus Amount stranding 1 Stranding 3 wires twisted wire arrangement brown, black, blue Cable weigth 34,1 g/m Material jacket PVC Shore hardness jacket 85 ± 5 Shore A Freedom from ingredients (jacket) lead-free, cadmium-free, CFC-free, silicone-free Outer-diameter (jacket) 4,6 mm Tolerance outer diameter (sheath) ± 5 % Material wire insulation PVC Amount wires 3 Outer diameter insulation 1,25 mm Outer diameter tolerance core insulation ± 5 %		
Amount stranding 1 Stranding 3 wires twisted wire arrangement brown, black, blue Cable weigth 34,1 g/m Material jacket PVC Shore hardness jacket 85 ± 5 Shore A Freedom from ingredients (jacket) lead-free, cadmium-free, CFC-free, silicone-free Outer-diameter (jacket) 4,6 mm Tolerance outer diameter (sheath) ± 5 % Material wire insulation PVC Amount wires 3 Outer diameter insulation 1,25 mm Outer diameter tolerance core insulation ± 5 %		
Stranding 3 wires twisted wire arrangement brown, black, blue Cable weigth 34,1 g/m Material jacket PVC Shore hardness jacket 85 ± 5 Shore A Freedom from ingredients (jacket) lead-free, cadmium-free, CFC-free, silicone-free Outer-diameter (jacket) 4,6 mm Tolerance outer diameter (sheath) ± 5 % Material wire insulation PVC Amount wires 3 Outer diameter insulation 1,25 mm Outer diameter tolerance core insulation ± 5 %		
wire arrangement brown, black, blue Cable weigth 34,1 g/m Material jacket PVC Shore hardness jacket 85 ± 5 Shore A Freedom from ingredients (jacket) lead-free, cadmium-free, CFC-free, silicone-free Outer-diameter (jacket) 4,6 mm Tolerance outer diameter (sheath) ± 5 % Material wire insulation PVC Amount wires 3 Outer diameter insulation 1,25 mm Outer diameter tolerance core insulation ± 5 %		
Cable weigth 34,1 g/m Material jacket PVC Shore hardness jacket 85 ± 5 Shore A Freedom from ingredients (jacket) lead-free, cadmium-free, CFC-free, silicone-free Outer-diameter (jacket) 4,6 mm Tolerance outer diameter (sheath) ± 5 % Material wire insulation PVC Amount wires 3 Outer diameter insulation 1,25 mm Outer diameter tolerance core insulation ± 5 %	wire arrangement	
Material jacket PVC Shore hardness jacket 85 ± 5 Shore A Freedom from ingredients (jacket) lead-free, cadmium-free, CFC-free, silicone-free Outer-diameter (jacket) 4,6 mm Tolerance outer diameter (sheath) ± 5 % Material wire insulation PVC Amount wires 3 Outer diameter insulation 1,25 mm Outer diameter tolerance core insulation ± 5 %	Cable weigth	
Shore hardness jacket 85 ± 5 Shore A Freedom from ingredients (jacket) lead-free, cadmium-free, CFC-free, silicone-free Outer-diameter (jacket) 4,6 mm Tolerance outer diameter (sheath) ± 5 % Material wire insulation PVC Amount wires 3 Outer diameter insulation 1,25 mm Outer diameter tolerance core insulation ± 5 %	Material jacket	
Freedom from ingredients (jacket) Outer-diameter (jacket) 4,6 mm Tolerance outer diameter (sheath) ± 5 % Material wire insulation PVC Amount wires 3 Outer diameter insulation 1,25 mm Outer diameter tolerance core insulation ± 5 %	Shore hardness jacket	
Outer-diameter (jacket) 4,6 mm Tolerance outer diameter (sheath) ± 5 % Material wire insulation PVC Amount wires 3 Outer diameter insulation 1,25 mm Outer diameter tolerance core insulation ± 5 %	Freedom from ingredients (jacket)	lead-free, cadmium-free, CFC-free, silicone-free
Material wire insulation PVC Amount wires 3 Outer diameter insulation 1,25 mm Outer diameter tolerance core insulation ± 5 %	Outer-diameter (jacket)	4,6 mm
Amount wires 3 Outer diameter insulation 1,25 mm Outer diameter tolerance core insulation ± 5 %	Tolerance outer diameter (sheath)	±5%
Outer diameter insulation 1,25 mm Outer diameter tolerance core insulation ± 5 %	Material wire insulation	PVC
Outer diameter tolerance core insulation ± 5 %	Amount wires	3
	Outer diameter insulation	1,25 mm
Shore hardness wire insulation 45 ± 5 Shore D	Outer diameter tolerance core insulation	±5%
	Shore hardness wire insulation	45 ± 5 Shore D

The information in this Product-PDF has been compiled with the utmost care. Liability for the correctness completeness and topicality of the information is restricted to gross negligence. Version: 2024-05-17



Material properties wire insulation	good machinability
Ingredient freeness wire insulation	lead-free, cadmium-free, CFC-free, silicone-free
Amount strands (wire)	19
Diameter of single wires	0,15 mm
Conductor crosssection (wire)	0,34 mm ²
Material conductor wire	Stranded copper wire, bare
Conductor type (wire)	Strand class 5
Nominal voltage AC max.	300 V
Current load capacity (standard)	to DIN VDE 0298-4
Current load capacity min. wire	6 A
Electrical resistance line constant wire	57 Ω/km @ 20 °C
AC withstand voltage (wire - wire)	2 kV @ 60 s
Power frequency withstand voltage (wire - jacket)	2 kV @ 60 s
Min. operating temperature (static)	-30 °C
Max. operating temperature (fixed)	80 °C
Operating temperature min. (dynamic)	-5 °C
Operating temperature max. (dynamic)	80 °C
UV resistance	DIN EN ISO 4892-2 A
Flame resistance	IEC 60332-2-2 UL 1581 § 1100 FT2 UL 1581 § 1090
chemical resistance	Good, application-related testing
Gasoline resistance	Good, application-related testing
Oil resistance	Good, application-related testing DIN EN 60811-404
Bending radius (fixed)	5 x Outer diameter
Bending radius (dynamic)	10 x Outer diameter