

stay connected

M12 female recept. A-cod. front

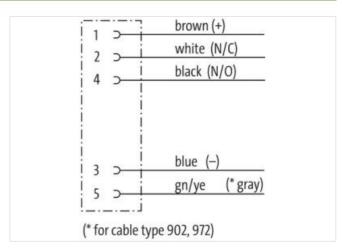
PP-wires 5x0.34 2m

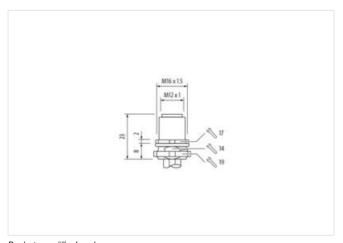
Flange female M12, 5-pole Front mounting with multi-strand wire

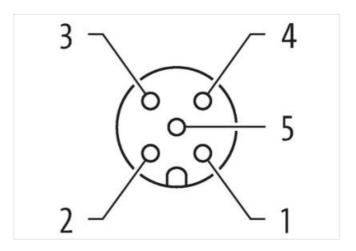
Link to Product

Illustration









Product may differ from Image



Cable length	2 m
Side 1	
Tightening torque	0,6 Nm
Mounting method	inserted, screwed
Coating contact	gold plated

The information in this Product-PDF has been compiled with the utmost care. Liability for the correctness completeness and topicality of the information is restricted to gross negligence. Version: 2024-05-17



stay connected

Family construction form	M12
Thread	M12 x 1
Coding	A
Material contact	Copper alloy
Material	Zinc die-casting
No. of poles	5
Degree of protection (EN IEC 60529)	IP67
Side 2	
Coating contact	gold plated
Commercial data	gold plated
ECLASS-6.0	27279220
ECLASS-6.1	27279220
ECLASS-7.0	27440103
ECLASS-8.0	27440103
ECLASS-9.0	27440103
ECLASS-10.1	27440103
ECLASS-11.1	27440103
ECLASS-12.0	27440103
ETIM-5.0	EC001855
customs tariff number GTIN	85444290
	4048879482912
Packaging unit	1
Electrical data Supply	
Operating voltage AC max.	125 V
Operating voltage DC max.	125 V
Current operating per contact max.	4 A
Diagnostics	
Status indication LED	no
Installation Connection	
Mounting set	M16 x 1.5
Device protection Electrical	
Protection NEMA	3. 4. 6P
Additional condition protection degree	inserted, screwed
Pollution Degree	3
Rated surge voltage	1,5 kV
	7-
Material group (IEC 60664-1)	1
Material group (IEC 60664-1)	ı
Mechanical data Material data	
Mechanical data Material data Coating housing	nickel plated
Mechanical data Material data Coating housing Coating locking	nickel plated vermessingt
Mechanical data Material data Coating housing Coating locking Coating of fitting	nickel plated vermessingt nickel plated
Mechanical data Material data Coating housing Coating locking Coating of fitting Material gasket	nickel plated vermessingt nickel plated FKM
Mechanical data Material data Coating housing Coating locking Coating of fitting Material gasket Locking material	nickel plated vermessingt nickel plated FKM Zinc die-casting
Mechanical data Material data Coating housing Coating locking Coating of fitting Material gasket Locking material Material screw connection	nickel plated vermessingt nickel plated FKM
Mechanical data Material data Coating housing Coating locking Coating of fitting Material gasket Locking material Material screw connection Mechanical data Mounting data	nickel plated vermessingt nickel plated FKM Zinc die-casting Zinc die-casting
Mechanical data Material data Coating housing Coating locking Coating of fitting Material gasket Locking material Material screw connection Mechanical data Mounting data Mounting method	nickel plated vermessingt nickel plated FKM Zinc die-casting Zinc die-casting Schraubgewinde
Mechanical data Material data Coating housing Coating locking Coating of fitting Material gasket Locking material Material screw connection Mechanical data Mounting data Mounting method Looking techniques	nickel plated vermessingt nickel plated FKM Zinc die-casting Zinc die-casting Schraubgewinde Schraubgewinde
Mechanical data Material data Coating housing Coating locking Coating of fitting Material gasket Locking material Material screw connection Mechanical data Mounting data Mounting method	nickel plated vermessingt nickel plated FKM Zinc die-casting Zinc die-casting Schraubgewinde Schraubgewinde
Mechanical data Material data Coating housing Coating locking Coating of fitting Material gasket Locking material Material screw connection Mechanical data Mounting data Mounting method Looking techniques	nickel plated vermessingt nickel plated FKM Zinc die-casting Zinc die-casting Schraubgewinde Schraubgewinde
Mechanical data Material data Coating housing Coating locking Coating of fitting Material gasket Locking material Material screw connection Mechanical data Mounting data Mounting method Looking techniques Environmental characteristics Climatic Operating temperature min. Operating temperature max.	nickel plated vermessingt nickel plated FKM Zinc die-casting Zinc die-casting Schraubgewinde Schraubgewinde
Mechanical data Material data Coating housing Coating locking Coating of fitting Material gasket Locking material Material screw connection Mechanical data Mounting data Mounting method Looking techniques Environmental characteristics Climatic Operating temperature min.	nickel plated vermessingt nickel plated FKM Zinc die-casting Zinc die-casting Schraubgewinde Schraubgewinde

The information in this Product-PDF has been compiled with the utmost care. Liability for the correctness completeness and topicality of the information is restricted to gross negligence. Version: 2024-05-17



Note on strain relief	Protect the connectors by suitable measures from mechanical loads, e.g. by the usage of cable ties.
Note on bending radius	Attention: Observe the permissible bending radii when laying cables, as the IP protection class can be endangered by excessive bending forces.
Conformity	
Product standard	DIN EN 61076-2-101 (M12)
Approvals	
UL 50E	yes
Installation Cable	
Cable identification	975
wire arrangement	brown, white, blue, black, green-yellow
Material wire insulation	PUR
Amount wires	5
Outer diameter insulation	1,3 mm
Outer diameter tolerance core insulation	±5%
Conductor crosssection (wire)	0,34 mm ²
Material conductor wire	copper stranded wire, tinned
Nominal voltage AC max.	300 V
Electrical resistance line constant wire	58 Ω/km @ 20 °C
AC withstand voltage (wire - wire)	1,5 kV
Power frequency withstand voltage (wire - jacket)	1,5 kV
Min. operating temperature (static)	-40 °C
Max. operating temperature (fixed)	90 °C
Operating temperature min. (dynamic)	-25 °C
Operating temperature max. (dynamic)	90 °C
Flame resistance	IEC 60332-2-2 UL 1581 § 1100 FT2 UL 1581 § 1090
chemical resistance	Good, application-related testing
Gasoline resistance	Good, application-related testing
Oil resistance	DIN EN 60811-404 Good, application-related testing
Bending radius (fixed)	5 x Outer diameter