

M12 male 90° A-cod. with cable shielded

PVC 4x0.34 shielded gy 5m

Male 90° M12, 4-pole shielded A-coded

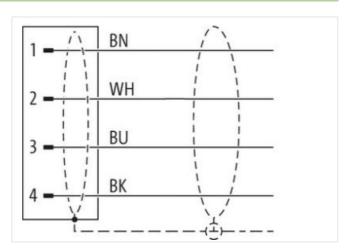
Plastic housings with good resistance against chemicals and oils.

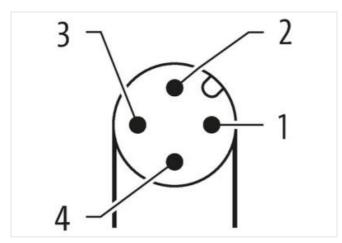
The resistance to aggressive media should be individually tested for your application. Further details on request. Further cable lengths on request.

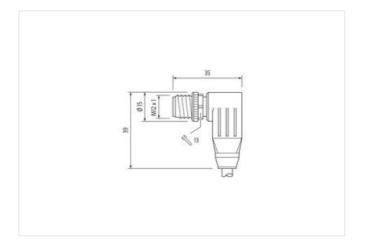
Link to Product

Illustration









Product may differ from Image









Cable length

5 m

Side 1

Tightening torque

0,6 Nm

The information in this Product-PDF has been compiled with the utmost care.

Liability for the correctness completeness and topicality of the information is restricted to gross negligence. Version: 2024-04-23



stay connected

Mounting method	inserted, screwed
Coating contact	gold plated
Family construction form	M12
Thread	M12 x 1
Coding	Α
Material contact	Copper alloy
Material	PUR
No. of poles	4
Width across flats	SW13
Degree of protection (EN IEC 60529)	IP65, IP66K, IP67
Side 2	
Stripping length (jacket)	20 mm
Coating contact	gold plated
Commercial data	
ECLASS-6.0	27279218
ECLASS-6.0	27279218
ECLASS-0.1	27279218
ECLASS-7.0	27279218
ECLASS-9.0	27060311
ECLASS-9.0 ECLASS-10.1	27060311
ECLASS-10.1	27060311
ECLASS-12.0	27060311
ETIM-5.0	EC001855
customs tariff number	85444290
GTIN	4048879200660
Packaging unit	1
Electrical data Supply	
Operating voltage AC max.	60 V
Operating voltage DC max.	60 V
Current operating per contact max.	4 A
Diagnostics	
Status indication LED	no
Installation Connection	
	20 mm
Installation Connection	
Installation Connection Stripping length (jacket)	20 mm
Installation Connection Stripping length (jacket) Mounting set	20 mm
Installation Connection Stripping length (jacket) Mounting set Device protection Electrical	20 mm M12 x 1
Installation Connection Stripping length (jacket) Mounting set Device protection Electrical Additional condition protection degree	20 mm M12 x 1 inserted, screwed
Installation Connection Stripping length (jacket) Mounting set Device protection Electrical Additional condition protection degree Pollution Degree	20 mm M12 x 1 inserted, screwed 3
Installation Connection Stripping length (jacket) Mounting set Device protection Electrical Additional condition protection degree Pollution Degree Rated surge voltage	20 mm M12 x 1 inserted, screwed 3 1,5 kV
Installation Connection Stripping length (jacket) Mounting set Device protection Electrical Additional condition protection degree Pollution Degree Rated surge voltage Material group (IEC 60664-1)	20 mm M12 x 1 inserted, screwed 3 1,5 kV
Installation Connection Stripping length (jacket) Mounting set Device protection Electrical Additional condition protection degree Pollution Degree Rated surge voltage Material group (IEC 60664-1) Mechanical data Material data	20 mm M12 x 1 inserted, screwed 3 1,5 kV
Installation Connection Stripping length (jacket) Mounting set Device protection Electrical Additional condition protection degree Pollution Degree Rated surge voltage Material group (IEC 60664-1) Mechanical data Material data Coating locking	20 mm M12 x 1 inserted, screwed 3 1,5 kV I
Installation Connection Stripping length (jacket) Mounting set Device protection Electrical Additional condition protection degree Pollution Degree Rated surge voltage Material group (IEC 60664-1) Mechanical data Material data Coating locking Coating of fitting	20 mm M12 x 1 inserted, screwed 3 1,5 kV I
Installation Connection Stripping length (jacket) Mounting set Device protection Electrical Additional condition protection degree Pollution Degree Rated surge voltage Material group (IEC 60664-1) Mechanical data Material data Coating locking Coating of fitting Locking material	20 mm M12 x 1 inserted, screwed 3 1,5 kV I Nickeled nickel plated Zinc die-casting
Installation Connection Stripping length (jacket) Mounting set Device protection Electrical Additional condition protection degree Pollution Degree Rated surge voltage Material group (IEC 60664-1) Mechanical data Material data Coating locking Coating of fitting Locking material Material screw connection	20 mm M12 x 1 inserted, screwed 3 1,5 kV I Nickeled nickel plated Zinc die-casting
Installation Connection Stripping length (jacket) Mounting set Device protection Electrical Additional condition protection degree Pollution Degree Rated surge voltage Material group (IEC 60664-1) Mechanical data Material data Coating locking Coating of fitting Locking material Material screw connection Mechanical data Mounting data	20 mm M12 x 1 inserted, screwed 3 1,5 kV I Nickeled nickel plated Zinc die-casting Zinc die-casting
Installation Connection Stripping length (jacket) Mounting set Device protection Electrical Additional condition protection degree Pollution Degree Rated surge voltage Material group (IEC 60664-1) Mechanical data Material data Coating locking Coating of fitting Locking material Material screw connection Mechanical data Mounting data Mounting method	20 mm M12 x 1 inserted, screwed 3 1,5 kV I Nickeled nickel plated Zinc die-casting Zinc die-casting
Installation Connection Stripping length (jacket) Mounting set Device protection Electrical Additional condition protection degree Pollution Degree Rated surge voltage Material group (IEC 60664-1) Mechanical data Material data Coating locking Coating of fitting Locking material Material screw connection Mechanical data Mounting data Mounting method Environmental characteristics Climatic	20 mm M12 x 1 inserted, screwed 3 1,5 kV I Nickeled nickel plated Zinc die-casting Zinc die-casting inserted, screwed, Shaking protection

The information in this Product-PDF has been compiled with the utmost care. Liability for the correctness completeness and topicality of the information is restricted to gross negligence. Version: 2024-04-23



stay connected

Conformity	
Product standard	DIN EN 61076-2-101 (M12)
Installation Cable	
	200
Cable identification	330
Jacket Color	gray
Amount stranding	1
Stranding	4 wires twisted
Stranding factor min.	74 mm
Stranding factor max.	74 mm
Cable shielding (type)	copper braid, tinned
Cable shielding (coverage)	85 %
Banding	Fleece, Foil
wire arrangement	brown, black, blue, white
Cable weigth	53,9 g/m
Material jacket	PVC
Shore hardness jacket	85 Shore A
Freedom from ingredients (jacket)	lead-free, cadmium-free, CFC-free
Outer-diameter (jacket)	5,9 mm
Tolerance outer diameter (sheath)	±5%
Material wire insulation	PVC
Amount wires	4
Outer diameter insulation	1,4 mm
Outer diameter tolerance core insulation	±5%
Shore hardness wire insulation	85 Shore A
Ingredient freeness wire insulation	lead-free, cadmium-free, CFC-free
Amount strands (wire)	42
Diameter of single wires	0,1 mm
Conductor crosssection (wire)	0,34 mm ²
Material conductor wire	Stranded copper wire, bare
Conductor type (wire)	strand class 6
Current load capacity (standard)	to DIN VDE 0298-4
Current load capacity min. wire	4,8 A
Electrical resistance line constant wire	57 Ω/km @ 20 °C
Max. rated voltage power (conductor - ground)	300 V
Max. rated voltage power (conductor - conductor)	500 V
AC withstand voltage power (wire - shield)	1,5 kV @ 60 s
Power frequency withstand voltage power	1,5 kV @ 60 s
(wire - jacket)	
AC withstand voltage power (wire - wire)	1,5 kV @ 60 s
<u> </u>	-30 °C
AC withstand voltage power (wire - wire)	
AC withstand voltage power (wire - wire) Min. operating temperature (static)	-30 °C
AC withstand voltage power (wire - wire) Min. operating temperature (static) Max. operating temperature (fixed)	-30 °C 80 °C -5 °C 70 °C
AC withstand voltage power (wire - wire) Min. operating temperature (static) Max. operating temperature (fixed) Operating temperature min. (dynamic)	-30 °C 80 °C -5 °C
AC withstand voltage power (wire - wire) Min. operating temperature (static) Max. operating temperature (fixed) Operating temperature min. (dynamic) Operating temperature max. (dynamic)	-30 °C 80 °C -5 °C 70 °C
AC withstand voltage power (wire - wire) Min. operating temperature (static) Max. operating temperature (fixed) Operating temperature min. (dynamic) Operating temperature max. (dynamic) Flame resistance	-30 °C 80 °C -5 °C 70 °C UL 1581 § 1100 FT2 IEC 60332-2-2 UL 1581 § 1090
AC withstand voltage power (wire - wire) Min. operating temperature (static) Max. operating temperature (fixed) Operating temperature min. (dynamic) Operating temperature max. (dynamic) Flame resistance chemical resistance	-30 °C 80 °C -5 °C 70 °C UL 1581 § 1100 FT2 IEC 60332-2-2 UL 1581 § 1090 Good, application-related testing
AC withstand voltage power (wire - wire) Min. operating temperature (static) Max. operating temperature (fixed) Operating temperature min. (dynamic) Operating temperature max. (dynamic) Flame resistance chemical resistance Gasoline resistance	-30 °C 80 °C -5 °C 70 °C UL 1581 § 1100 FT2 IEC 60332-2-2 UL 1581 § 1090 Good, application-related testing Good, application-related testing