

M12 female 0° A-cod. with cable

PVC 4x0.34 gy UL/CSA 0.7m

Female straight M12, 4-pole with cable sleeves

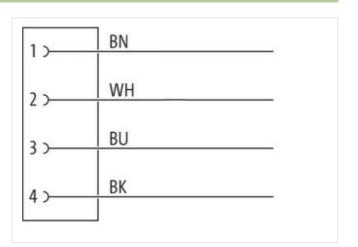
Plastic housings with good resistance against chemicals and oils.

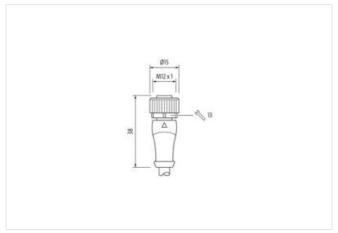
The resistance to aggressive media should be individually tested for your application. Further details on request. Further cable lengths on request.

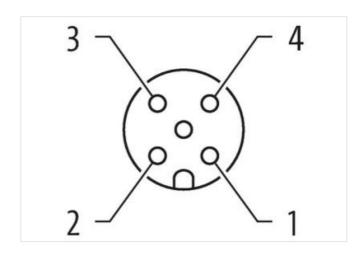
Link to Product

Illustration









Product may differ from Image













Cable length

0,7 m

0,6 Nm

Side 1

Tightening torque

The information in this Product-PDF has been compiled with the utmost care.
Liability for the correctness completeness and topicality of the information is restricted to gross negligence. Version: 2024-04-26



Mounting method inserted, screwed M12 Family construction form Thread M12 x 1 suitable for corrugated tube (internal Ø) 10 mm Coding Α Material PUR Width across flats SW13 IP65, IP66K, IP67 Degree of protection (EN IEC 60529) Commercial data ECLASS-6.0 27279218 ECLASS-6.1 27279218 ECLASS-7.0 27279218 ECLASS-8.0 27279218 ECLASS-9.0 27060311 ECLASS-10.1 27060311 ECLASS-11.1 27060311 ECLASS-12.0 27060311 ETIM-5.0 EC001855 85444290 customs tariff number GTIN 4048879478762 Packaging unit Electrical data | Supply Operating voltage AC max. 250 V Operating voltage DC max. 250 V 30 V Operating voltage AC (UL-listed) Operating voltage DC (UL-listed) 30 V Current operating per contact max. 4 A Installation | Connection Mounting set M12 x 1 Device protection | Electrical Additional condition protection degree inserted, screwed Pollution Degree Rated surge voltage 2,5 kV Material group (IEC 60664-1) I Mechanical data | Material data Coating locking Nickeled Coating of fitting nickel plated Locking material Zinc die-casting Material screw connection Zinc die-casting Mechanical data | Mounting data Mounting method inserted, screwed, Shaking protection Environmental characteristics | Climatic Operating temperature min. -25 °C Operating temperature max. 85 °C Additional condition temperature range depending on cable quality Conformity Product standard DIN EN 61076-2-101 (M12) Installation | Cable Cable identification 214 Cable Type

The information in this Product-PDF has been compiled with the utmost care. Liability for the correctness completeness and topicality of the information is restricted to gross negligence. Version: 2024-04-26

Max. operating temperature (fixed)

Flame resistance

chemical resistance

Gasoline resistance

Bending radius (fixed)

Bending radius (dynamic)

Oil resistance

Operating temperature min. (dynamic)

Operating temperature max. (dynamic)



Jacket Color	gray
Type of Certificate	cURus
Amount stranding	1
Stranding	4 wires twisted
wire arrangement	brown, black, blue, white
Cable weigth	40,7 g/m
Material jacket	PVC
Shore hardness jacket	85 ± 5 Shore A
Freedom from ingredients (jacket)	lead-free, cadmium-free, CFC-free, silicone-free
Outer-diameter (jacket)	5 mm
Tolerance outer diameter (sheath)	± 5 %
Material wire insulation	PVC
Amount wires	4
Outer diameter insulation	1,25 mm
Outer diameter tolerance core insulation	±5%
Shore hardness wire insulation	45 ± 5 Shore D
Material properties wire insulation	good machinability
Ingredient freeness wire insulation	lead-free, cadmium-free, CFC-free, silicone-free
Amount strands (wire)	19
Diameter of single wires	0,15 mm
Conductor crosssection (wire)	0,34 mm ²
Material conductor wire	Stranded copper wire, bare
Conductor type (wire)	Strand class 5
Current load capacity (standard)	to DIN VDE 0298-4
Current load capacity min. wire	4,8 A
Electrical resistance line constant wire	57 Ω/km @ 20 °C
Nominal voltage power AC max.	300 V
Power frequency withstand voltage power (wire - jacket)	2 kV @ 60 s
AC withstand voltage power (wire - wire)	2 kV @ 60 s
Min. operating temperature (static)	-30 °C

UL 1581 § 1100 FT2 | IEC 60332-2-2 | UL 1581 § 1090

Good, application-related testing | DIN EN 60811-404

Good, application-related testing

Good, application-related testing

5 x Outer diameter

10 x Outer diameter

80 °C

-5 °C

80 °C