

MSUD valve plug C-8mm with cable

PUR 3x0.75 ye UL/CSA+robot+drag ch. 1.5m

MSUD Form C (8 mm) 24 V AC/DC ±25% LED

Further cable lengths on request.

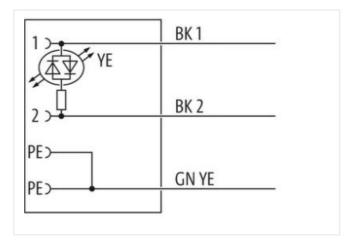
Plastic housings with good resistance against chemicals and oils.

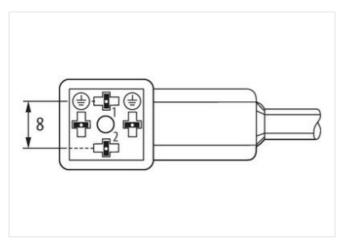
The resistance to aggressive media should be individually tested for your application. Further details on request.

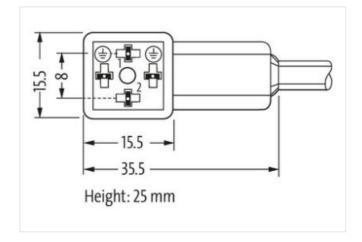
Link to Product

Illustration









Product may differ from Image



1,5 m Cable length

Side 1

0,4 Nm Tightening torque

The information in this Product-PDF has been compiled with the utmost care.

Liability for the correctness completeness and topicality of the information is restricted to gross negligence. Version: 2024-06-23



M2.5 Thread Commercial data ECLASS-6.0 27279218 ECLASS-6.1 27279218 ECLASS-7.0 27279218 ECLASS-8.0 27279218 ECLASS-9.0 27060312 ECLASS-10.1 27060312 ECLASS-11.1 27060312 ECLASS-12.0 27060312 ETIM-5.0 EC001855 customs tariff number 85444290 GTIN 4048879486910 Packaging unit Electrical data | Supply Operating voltage AC 24 V Operating voltage AC min. 18 V Operating voltage AC max. 30 V Operating voltage DC 24 V Operating voltage DC min. 18 V Operating voltage DC max. 30 V Current operating per contact max. 4 A Device protection | Electrical Degree of protection (EN IEC 60529) IP67 Additional condition protection degree inserted, screwed Mechanical data | Material data Color housing black Material housing Plastic Mechanical data | Mounting data Mounting method inserted, screwed Environmental characteristics | Climatic -25 °C Operating temperature min. 85 °C Operating temperature max. Additional condition temperature range depending on cable quality Important installation notes Note on strain relief Protect the connectors by suitable measures from mechanical loads, e.g. by the usage of cable ties. Attention: Observe the permissible bending radii when laying cables, as the IP protection class can be Note on bending radius endangered by excessive bending forces. Installation | Cable wire arrangement black 1, black 2, green-yellow Cable identification 056 Cable Type 5 Printing color of wire insulation white (isolation black) Jacket Color yellow Type of Certificate cURus Amount stranding 1 3 wires twisted Stranding wire arrangement black 1, black 2, green-yellow Cable weigth 48,4 g/m Material jacket PUR Shore hardness jacket 58 ± 3 Shore D

Liability for the correctness completeness and topicality of the information is restricted to gross negligence. Version: 2024-06-23

The information in this Product-PDF has been compiled with the utmost care.



Freedom from ingredients (jacket)	lead-free, cadmium-free, CFC-free, halogen-free, silicone-free
Outer-diameter (jacket)	5,2 mm
Tolerance outer diameter (sheath)	±5%
Material wire insulation	PP
Amount wires	3
Outer diameter insulation	1,7 mm
Outer diameter tolerance core insulation	± 5 %
Shore hardness wire insulation	74 ± 3 Shore D
Ingredient freeness wire insulation	lead-free, cadmium-free, CFC-free, halogen-free, silicone-free
Printing color of wire insulation	white (isolation black)
Amount strands (wire)	42
Diameter of single wires	0,15 mm
Conductor crosssection (wire)	0,75 mm ²
Material conductor wire	Stranded copper wire, bare
Conductor type (wire)	strand class 6
Nominal voltage AC max.	300 V
Current load capacity (standard)	to DIN VDE 0298-4
Current load capacity min. wire	12 A
Electrical resistance line constant wire	26 Ω/km @ 20 °C
AC withstand voltage (wire - wire)	2,5 kV @ 60 s
Power frequency withstand voltage (wire - jacket)	2,5 kV @ 60 s
Min. operating temperature (static)	-40 °C
Max. operating temperature (fixed)	80 °C / 90 °C @ 10000 h Operation
Operating temperature min. (dynamic)	-25 °C
Operating temperature max. (dynamic)	80 °C / 90 °C @ 10000 h Operation
Flame resistance	UL 1581 § 1100 FT2 IEC 60332-2-2 UL 1581 § 1090
chemical resistance	Good, application-related testing
Gasoline resistance	Good, application-related testing
Oil resistance	Good, application-related testing DIN EN 60811-404
Bending radius (fixed)	5 x Outer diameter
Bending radius (dynamic)	10 x Outer diameter
No. of bending cycles (C-track)	10 Mio. @ 25 °C
Traversing distance (C-track)	5 m @ 25 °C horizontal
Travel speed (C-track)	3,3 m/s @ 25 °C
No. of torsion cycles	1 Mio.
Torsion stress	± 360 °/m
Torsion speed	35 cycles/min